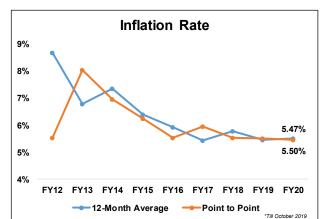
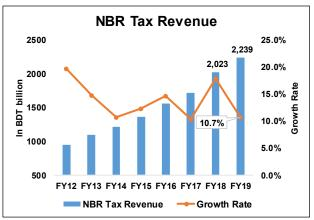


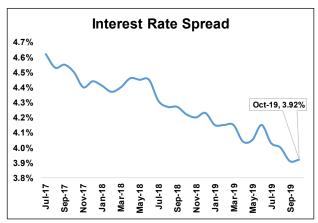
# **Macro Economic Indicators**

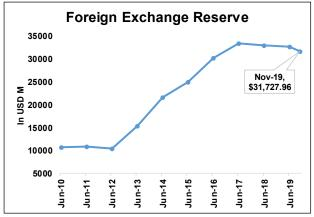
**December 01, 2019** 

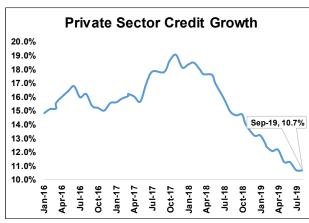
BRAC EPL Research (research@bracepl.com)

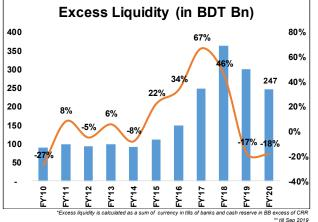






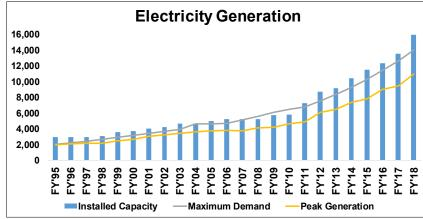


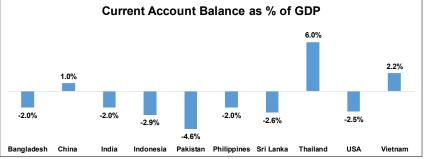




## **Key Points:**

- 12-month average inflation: 5.50% (Oct'19)
- Point to Point inflation: 5.47% (Oct'19)
- Trade Balance: USD –3,717 Mn, +3.5% Growth YoY (Jul-Sep FY'20)
- Current Account Balance: USD –678 Mn, +48.48% Growth YoY (Jul-Sep FY'20)
- Interest Rate Spread: 3.92% (Oct'19)
- Foreign Exchange Reserve: USD 31.7 Bn (Nov 27, 2019)
- Monthly Import Coverage: 6.91
- NBR Tax Revenue: BDT 473.9 Bn, 2.62% Growth YoY (Jul-Sep FY'20)
- Private Sector Credit Growth: 10.7% (Sep'19)
- Excess Liquidity: BDT 247 Bn, -18% Growth YTD (Sep'19)
- Remittance: USD 6,154.2 Mn, 20.5% Growth YoY (Jul-Oct FY'20)
- NPL Ratio: 11.99% (Sep'19)
- BDT/USD 1-year Change: -1.30%
- Net Sales of NSC: BDT 55.1 Bn, -69.1% Growth YoY (Jul-Oct FY'20)



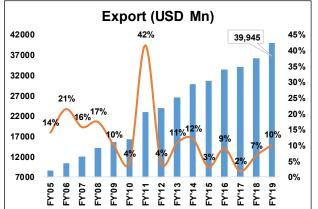


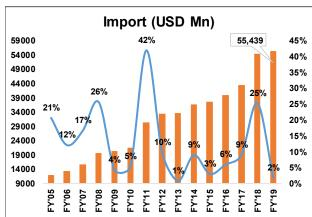


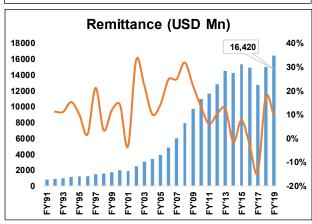
# **Macro Economic Indicators**

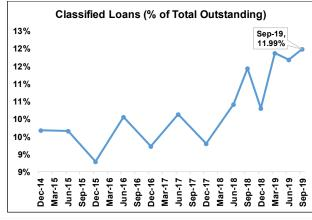
**December 01, 2019** 

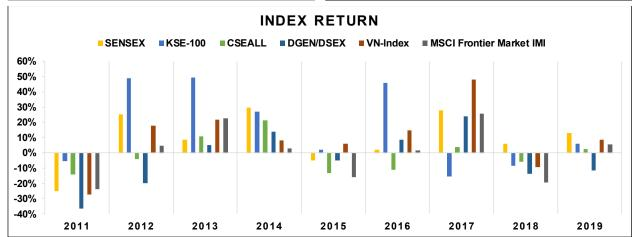
BRAC EPL Research (research@bracepl.com)











Currency Return						
	29-Nov-19	1 Year	6 Months	1 month	1 Week	1 Day
USD/BDT	84.90	-1.30%	-0.47%	-0.08%	0.02%	0.00%
USD/INR	71.75	-2.74%	-2.65%	-1.20%	0.06%	-0.34%
USD/PKR	155.50	-13.54%	-3.05%	-0.21%	0.45%	-0.16%
USD/VND	23,180.00	0.64%	0.98%	0.10%	0.07%	0.09%
USD/LKR	180.93	-0.65%	-2.56%	0.35%	-0.44%	-0.10%

In USD million	Jul-Aug FY20	Jul-Aug FY19	% Change	
Export*	6,647	6,718	-1.06%	
Import*	8,622	8,825	-2.30%	
Trade Balance*	-1,975	-2,107	6.26%	
Current Account Balance*	313	-7	4571.43%	
LC - Capital Machinery	700	760	-7.84%	
% of total	7.76%	7.59%		
LC - Industrial Raw Materials	2,738	3,381	-19.03%	
% of total	30.33%	33.75%		
LC - Petroleum & Petro Products	694	805	-13.77%	
% of total	7.69%	8.03%	-13.77%	
Total LC Opening	9,026	10,018	-9.90%	

\*Export, Import, Trade Balance, and Current Account Balance for Jul-Sep FY20 are USD 9,535 Mn, USD 13,252 Mn. USD -3.717 Mn. and USD -678 Mn respectively.

Parameter	Date	Amount	Unit	YoY Change
Remittance	2019-20 Jul-Oct	6,154	USD Mn	20.5%
Foreign Exchange Reserve	Nov 27, 2019	31,728	USD Mn	-0.1% (Nov 20, 2019)
Net Sales of NSC	2019-20 Jul-Oct	55	BDT Bn	-69.1%
Broad Money	Sep 2019	12,519	BDT Bn	11.9%
<b>Domestic Credit</b>	Sep 2019	11,832	BDT Bn	14.4%
Private Sector Credit	Sep 2019	10,167	BDT Bn	10.7%
Call Money Weighted Average Rate	Nov 27, 2019	3.85%	Call Money Weighted Average Rate as on Nov 20, 2019: 4.88%	
Foreign Exchange Reserve to Monthly Import	FY Reserve: 27 Import: LTM			6.91



# **Macro Economic Indicators**

**December 01, 2019** 

BRAC EPL Research (<u>research@bracepl.com</u>)

## IMPORTANT DISCLOSURES

**Analyst Certification:** Each research analyst and research associate who authored this document and whose name appears herein certifies that the recommendations and opinions expressed in the research report accurately reflect their personal views about any and all of the securities or issuers discussed therein that are within the coverage universe.

**Disclaimer**: Estimates and projections herein are our own and are based on assumptions that we believe to be reasonable. Information presented herein, while obtained from sources we believe to be reliable, is not guaranteed either as to accuracy or completeness. Neither the information nor any opinion expressed herein constitutes a solicitation of the purchase or sale of any security. As it acts for public companies from time to time, BRAC-EPL may have a relationship with the above mentioned company(s). This report is intended for distribution in only those jurisdictions in which BRAC-EPL is registered and any distribution outside those jurisdictions is strictly prohibited.

**Compensation of Analysts:** The compensation of research analysts is intended to reflect the value of the services they provide to the clients of BRAC-EPL. As with most other employees, the compensation of research analysts is impacted by the overall profitability of the firm, which may include revenues from corporate finance activities of the firm's Corporate Finance department. However, Research analysts' compensation is not directly related to specific corporate finance transaction.

General Risk Factors: BRAC-EPL will conduct a comprehensive risk assessment for each company under coverage at the time of initiating research coverage and also revisit this assessment when subsequent update reports are published or material company events occur. Following are some general risks that can impact future operational and financial performance: (1) Industry fundamentals with respect to customer demand or product / service pricing could change expected revenues and earnings; (2) Issues relating to major competitors or market shares or new product expectations could change investor attitudes; (3) Unforeseen developments with respect to the management, financial condition or accounting policies alter the prospective valuation; or (4) Interest rates, currency or major segments of the economy could alter investor confidence and investment prospects.

## **BRAC EPL Stock Brokerage Limited**

#### Research

Ayaz Mahmud, CFA	Head of Research	ayaz.mahmud@bracepl.com	01708 805 221
Sadman Sakib	Research Associate	sadman.sakib@bracepl.com	01730 727 939
Ahmed Zaki Khan	Research Associate	zaki.khan@bracepl.com	01708 805 211
Md. Rafiqul Islam	Research Associate	mrafiqulislam@bracepl.com	01708 805 229
Md. Mahirul Quddus	Research Associate	mmahirul.quddus@bracepl.com	01709 636 546

### **International Trade and Sales**

Ahsanur Rahman Bappi Head of International Trade & Sales bappi@bracepl.com 01730 357 991

#### **BRAC EPL Research**

### www.bracepl.com

Symphony, Plot No.: S.E.(F) – 9(3rd Floor), Road No.: 142

Gulshan Avenue, Dhaka – 1212 Phone: + (880)-2-9852446-50 Fax: + (880)-2-9852451-52

E-Mail: research@bracepl.com