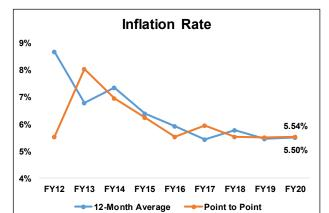
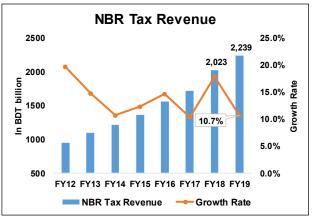


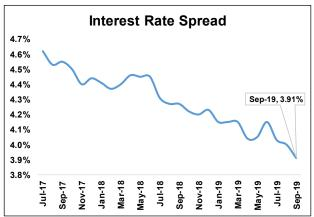
Macro Economic Indicators

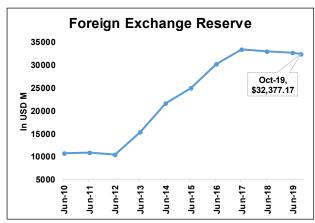
November 03, 2019

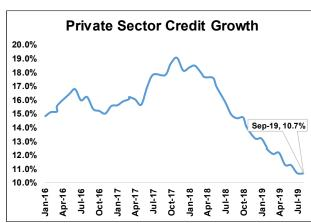
BRAC EPL Research (research@bracepl.com)

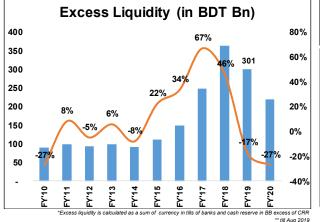






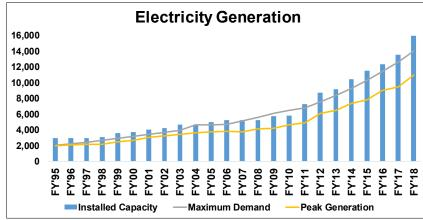






Key Points:

- 12-month average inflation: 5.50% (Sep'19)
- Point to Point inflation: 5.54% (Sep'19)
- Trade Balance: USD -1,975 Mn, +6.26% Growth YoY (Jul-Aug FY'20)
- Current Account Balance: USD 313 Mn (Jul-Aug FY'20)
- Interest Rate Spread: 3.9% (Sep'19)
- Foreign Exchange Reserve: USD 32.4 Bn (Oct 30, 2019)
- Monthly Import Coverage: 7.03
- NBR Tax Revenue: BDT 296.2 Bn, Growth 3.35% YoY (Jul-Aug FY'20)
- Private Sector Credit Growth: 10.7% (Sep'19)
- Excess Liquidity: BDT 220 Bn, -27% Growth YTD (Aug'19)
- Remittance: USD 4,510.9 Mn, 16.6% Growth YoY (Jul-Sep FY'20)
- NPL Ratio: 11.69% (Jun'19)
- BDT/USD 1-year Change: -1.21%
- Net Sales of NSC: BDT 36.6 Bn, -59.6% Growth YoY (Jul-Aug FY'20)



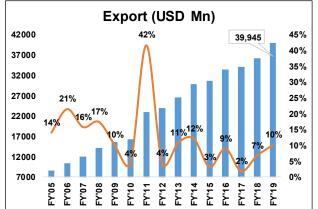


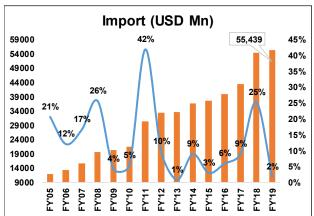


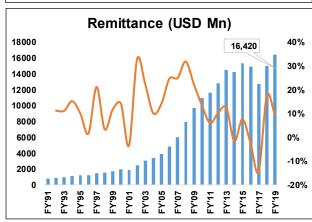
Macro Economic Indicators

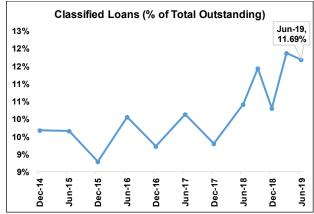
November 03, 2019

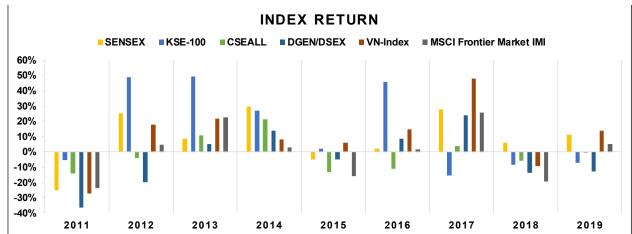
BRAC EPL Research (research@bracepl.com)











Currency Return						
	1-Nov-19	1 Year	6 Months	1 month	1 Week	1 Day
USD/BDT	84.85	-1.21%	-0.69%	-0.42%	-0.02%	-0.09%
USD/INR	70.76	3.81%	-1.72%	0.49%	0.08%	0.31%
USD/PKR	154.86	-13.66%	-8.53%	1.27%	0.83%	0.32%
USD/VND	23,202.00	0.62%	0.38%	0.00%	-0.01%	0.00%
USD/LKR	181.20	-3.84%	-2.76%	0.62%	0.06%	-0.01%

In USD million	Jul-Aug FY20	Jul-Aug FY19	% Change	
Export	6,647	6,718	-1.06%	
Import	8,622	8,825	-2.30%	
Trade Balance	-1,975	-2,107	6.26%	
Current Account Balance	313	-7	4571.43%	
LC - Capital Machinery	700	760	-7.84%	
% of total	7.76%	7.59%		
LC - Industrial Raw Materials	2,738	3,381	10.02%	
% of total	30.33%	33.75%	-19.03%	
LC - Petroleum & Petro Products	694	805	-13.77%	
% of total	7.69%	8.03%		
Total LC Opening	9,026	10,018	-9.90%	

Parameter	Date	Amount	Unit	YoY Change
Remittance	2019-20 Jul-Sep	4,511	USD Mn	16.6%
Foreign Exchange Reserve	Oct 30, 2019	32,377	USD Mn	0.3% (Oct 23, 2019)
Net Sales of NSC	2019-20 Jul-Aug	37	BDT Bn	-59.6%
Broad Money	Sep 2019	12,519	BDT Bn	11.9%
Domestic Credit	Sep 2019	11,832	BDT Bn	14.4%
Private Sector Credit	Sep 2019	10,167	BDT Bn	10.7%
Call Money Weighted Average Rate	Oct 30, 2019	3.81%	Call Money Weighted Average Rate as on Oct 23, 2019: 4.50%	
Foreign Exchange Reserve to Monthly Import	FY Reserve: 30 Oct 2019 Import: LTM Avg.		7.03	



Macro Economic Indicators

November 03, 2019

BRAC EPL Research (research@bracepl.com)

IMPORTANT DISCLOSURES

Analyst Certification: Each research analyst and research associate who authored this document and whose name appears herein certifies that the recommendations and opinions expressed in the research report accurately reflect their personal views about any and all of the securities or issuers discussed therein that are within the coverage universe.

Disclaimer: Estimates and projections herein are our own and are based on assumptions that we believe to be reasonable. Information presented herein, while obtained from sources we believe to be reliable, is not guaranteed either as to accuracy or completeness. Neither the information nor any opinion expressed herein constitutes a solicitation of the purchase or sale of any security. As it acts for public companies from time to time, BRAC-EPL may have a relationship with the above mentioned company(s). This report is intended for distribution in only those jurisdictions in which BRAC-EPL is registered and any distribution outside those jurisdictions is strictly prohibited.

Compensation of Analysts: The compensation of research analysts is intended to reflect the value of the services they provide to the clients of BRAC-EPL. As with most other employees, the compensation of research analysts is impacted by the overall profitability of the firm, which may include revenues from corporate finance activities of the firm's Corporate Finance department. However, Research analysts' compensation is not directly related to specific corporate finance transaction.

General Risk Factors: BRAC-EPL will conduct a comprehensive risk assessment for each company under coverage at the time of initiating research coverage and also revisit this assessment when subsequent update reports are published or material company events occur. Following are some general risks that can impact future operational and financial performance: (1) Industry fundamentals with respect to customer demand or product / service pricing could change expected revenues and earnings; (2) Issues relating to major competitors or market shares or new product expectations could change investor attitudes; (3) Unforeseen developments with respect to the management, financial condition or accounting policies alter the prospective valuation; or (4) Interest rates, currency or major segments of the economy could alter investor confidence and investment prospects.

BRAC EPL Stock Brokerage Limited

Research

Ayaz Mahmud, CFA	Deputy Head of Research	ayaz.mahmud@bracepl.com	01708 805 221
Sadman Sakib	Research Associate	sadman.sakib@bracepl.com	01730 727 939
Ahmed Zaki Khan	Research Associate	zaki.khan@bracepl.com	01708 805 211
Md. Rafiqul Islam	Research Associate	mrafiqulislam@bracepl.com	01708 805 229
Md. Mahirul Quddus	Research Associate	mmahirul.quddus@bracepl.com	01709 636 546

International Trade and Sales

Ahsanur Rahman Bappi Head of International Trade & Sales bappi@bracepl.com 01730 357 991

BRAC EPL Research

www.bracepl.com

Symphony, Plot No.: S.E.(F) – 9(3rd Floor), Road No.: 142

Gulshan Avenue, Dhaka – 1212 Phone: + (880)-2-9852446-50

E-Mail: research@bracepl.com

Fax: + (880)-2-9852451-52