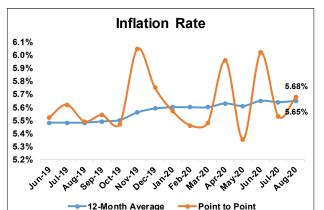
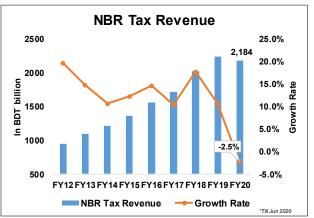


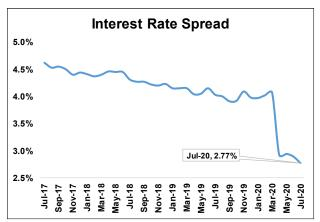
Macro Economic Indicators

September 13, 2020

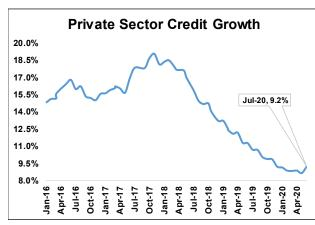
BRAC EPL Research (research@bracepl.com)

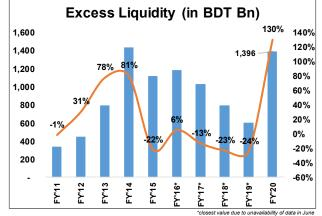






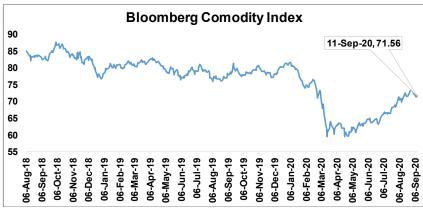


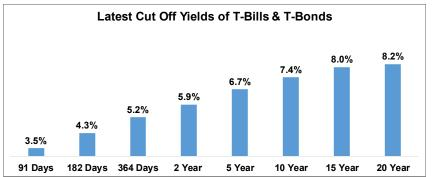




Key Points:

- 12-month average inflation: 5.65% (Aug'20)
- Point to Point inflation: 5.68% (Aug'20)
- Trade Balance: USD –86 Mn (Jul'20)
- Current Account Balance: USD 1,965 Mn (Jul'20)
- Interest Rate Spread: 2.77% (July'20)
- Foreign Exchange Reserve: USD 38.4 Bn (September 09, 2020)
- Monthly Import Coverage: 9.25
- NBR Tax Revenue: BDT 2,184.1 Bn, -2.45% Growth YoY (Jul-Jun FY'20)
- Private Sector Credit Growth: 9.2% (July'20)
- Excess Liquidity: BDT 1,396 Bn, +130% Growth YoY (Jun'20)
- Remittance: USD 13,360 Mn, 11.6% Growth YoY (Jan-Aug'20)
- NPL Ratio: 9.16% (Jun'20)
- BDT/USD 1-year Change: -0.15%
- Net Sales of NSC: BDT 127 Bn, -52.0% Growth YoY (Jan-Jul 2020)



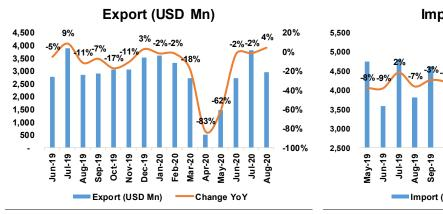




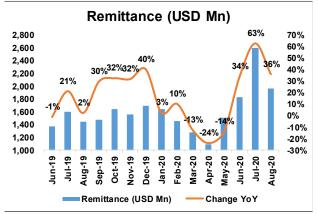
Macro Economic Indicators

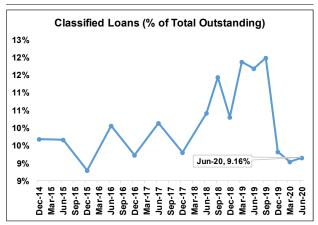
September 13, 2020

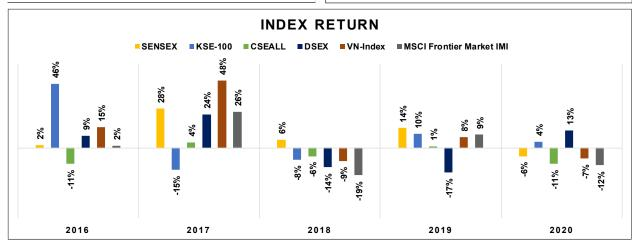
BRAC EPL Research (<u>research@bracepl.com</u>)











Currency Return						
	11-Sep-20	1 Year	6 Months	1 month	1 Week	1 Day
USD/BDT	84.63	-0.15%	0.37%	0.00%	0.00%	0.00%
USD/INR	73.43	-2.52%	0.34%	1.61%	-0.19%	0.00%
USD/PKR	165.27	-5.16%	-3.98%	1.59%	0.17%	0.13%
USD/VND	23,174.00	0.11%	0.00%	0.00%	0.02%	-0.01%
USD/LKR	184.45	-2.22%	-1.00%	-0.27%	0.33%	0.14%
USD/KHR	4,090.00	0.30%	-0.98%	0.40%	0.10%	-0.30%

In USD million	Jul-Jun FY20	Jul-Jun FY19	% Change	
Export	32,830	39,604	-17.10%	
Import	50,691	55,439	-8.56%	
Trade Balance	-17,861	-15,835	-12.79%	
Current Account Balance	-4,849	-5,102	4.96%	
LC - Capital Machinery	4,606	6,079	-24 23%	
% of total	8.75%	10.39%	-24.23%	
LC - Industrial Raw Materials	18,900	20,305	6.000/	
% of total	35.89%	34.69%	-6.92%	
LC - Petroleum & Petro Products	4,302	4,150	3.68%	
% of total	8.17%	7.09%		
Total LC Opening	52,664	58,533	-10.03%	

Parameter	Date	Amount	Unit	YoY Change
Remittance	2020 Jan-Aug	13,360	USD Mn	11.6%
Foreign Exchange Reserve	Sep 09, 2020	38,386	USD Mn	20.5%
Net Sales of NSC	2020 Jan-Jul	127	BDT Bn	-52.0%
Broad Money	July-20	14,049	BDT Bn	14.3%
Domestic Credit	July-20	13,210	BDT Bn	14.1%
Private Sector Credit	July-20	10,952	BDT Bn	9.2%
Call Money Weighted Average Rate	Sep 09, 2020	2.56%	Call Money Weighted Average Rate as on Sep 02, 2020: 4.03%	
Foreign Exchange Reserve to Monthly Import	FY Reserve: 09 Sep 2020 Import: LTM Avg.		9.25	

*2020 YTD Return
**All the indices returns are price return except KSE-100



Macro Economic Indicators

September 13, 2020

BRAC EPL Research (research@bracepl.com)

IMPORTANT DISCLOSURES

Analyst Certification: Each research analyst and research associate who authored this document and whose name appears herein certifies that the recommendations and opinions expressed in the research report accurately reflect their personal views about any and all of the securities or issuers discussed therein that are within the coverage universe.

Disclaimer: Estimates and projections herein are our own and are based on assumptions that we believe to be reasonable. Information presented herein, while obtained from sources we believe to be reliable, is not guaranteed either as to accuracy or completeness. Neither the information nor any opinion expressed herein constitutes a solicitation of the purchase or sale of any security. As it acts for public companies from time to time, BRAC-EPL may have a relationship with the above mentioned company(s). This report is intended for distribution in only those jurisdictions in which BRAC-EPL is registered and any distribution outside those jurisdictions is strictly prohibited.

Compensation of Analysts: The compensation of research analysts is intended to reflect the value of the services they provide to the clients of BRAC-EPL. As with most other employees, the compensation of research analysts is impacted by the overall profitability of the firm, which may include revenues from corporate finance activities of the firm's Corporate Finance department. However, Research analysts' compensation is not directly related to specific corporate finance transaction.

General Risk Factors: BRAC-EPL will conduct a comprehensive risk assessment for each company under coverage at the time of initiating research coverage and also revisit this assessment when subsequent update reports are published or material company events occur. Following are some general risks that can impact future operational and financial performance: (1) Industry fundamentals with respect to customer demand or product / service pricing could change expected revenues and earnings; (2) Issues relating to major competitors or market shares or new product expectations could change investor attitudes; (3) Unforeseen developments with respect to the management, financial condition or accounting policies alter the prospective valuation; or (4) Interest rates, currency or major segments of the economy could alter investor confidence and investment prospects.

BRAC EPL Stock Brokerage Limited

Research

Ayaz Mahmud, CFA	Head of Research	ayaz.mahmud@bracepl.com	01708 805 221
Sadman Sakib	Research Associate	sadman.sakib@bracepl.com	01730 727 939
Md. Rafiqul Islam	Research Associate	mrafiqulislam@bracepl.com	01708 805 229
Md. Mahirul Quddus	Research Associate	mmahirul.quddus@bracepl.com	01709 636 546

International Trade and Sales

Ahsanur Rahman Bappi CEO (Acting) bappi@bracepl.com 01730 357 991

BRAC EPL Research

www.bracepl.com

Symphony, Plot No.: S.E.(F) – 9(3rd Floor), Road No.: 142

Gulshan Avenue, Dhaka – 1212 Phone: + (880)-2-9852446-50

E-Mail: research@bracepl.com

Fax: + (880)-2-9852451-52