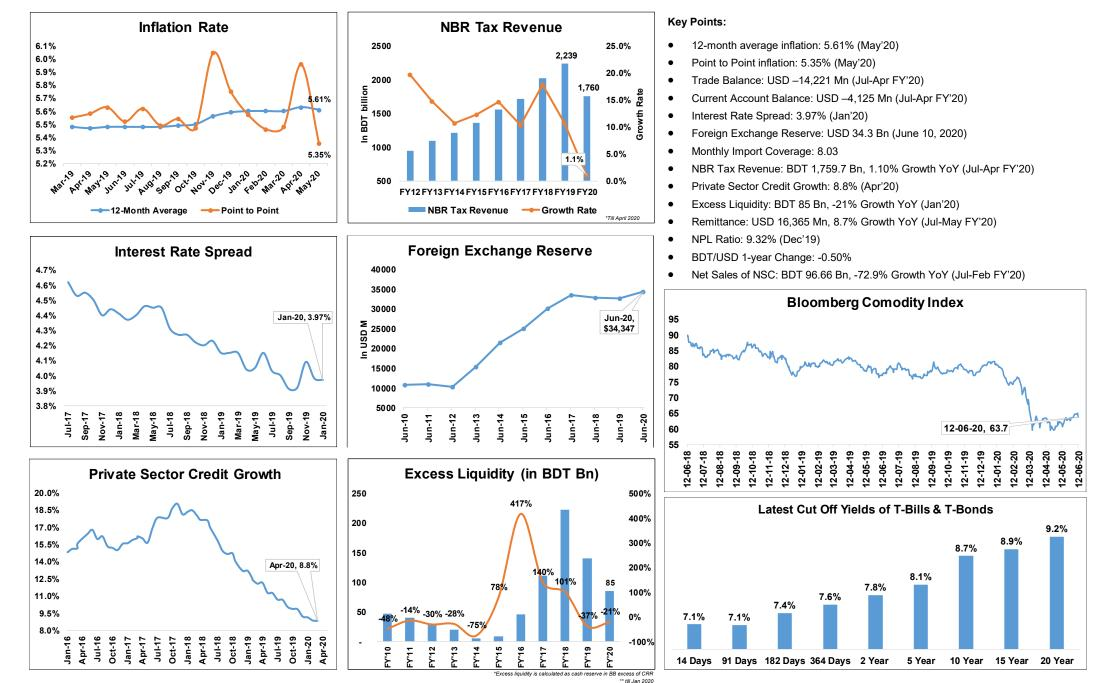


Macro Economic Indicators

June 14, 2020

BRAC EPL Research (research@bracepl.com)



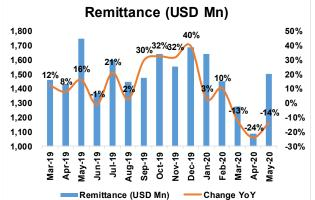


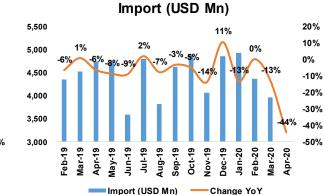
Macro Economic Indicators


June 14, 2020

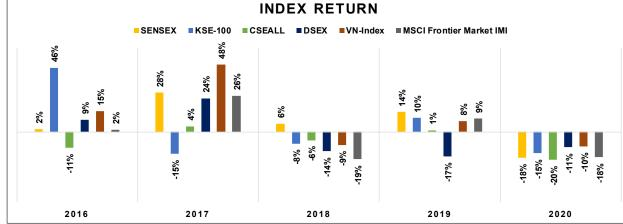
BRAC EPL Research (research@bracepl.com)











*2020 YTD Return
**All the indices returns are price return except KSE-100

Currency Return						
	12-Jun-20	1 Year	6 Months	1 month	1 Week	1 Day
USD/BDT	84.92	-0.50%	0.01%	0.03%	0.17%	0.03%
USD/INR	76.05	-8.78%	-7.21%	-1.30%	-0.64%	-0.10%
USD/PKR	165.13	-8.01%	-6.10%	-2.93%	-1.04%	-0.38%
USD/VND	23,207.00	0.49%	-0.16%	0.55%	0.23%	0.04%
USD/LKR	185.30	-4.75%	-2.37%	1.59%	-0.11%	-0.05%
USD/KHR	4,093.00	-0.56%	-0.74%	0.39%	0.65%	0.09%

In USD million	Jul-Feb FY20	Jul-Feb FY19	% Change	
Export*	28,753	33,217	-13.20%	
Import*	42,974	47,105	-8.77%	
Trade Balance*	-14,221	-13,978	-1.74%	
Current Account Balance*	-4,125	-5,322	22.49%	
LC - Capital Machinery	3,700	3,721	0.570/	
% of total	9.52%	9.48%	-0.57%	
LC - Industrial Raw Materials	13,702	13,874	4 0 40/	
% of total	35.27%	35.34%	-1.24%	
LC - Petroleum & Petro Products	2,635	3,142	16 150/	
% of total	6.78%	8.00%	-16.15%	
Total LC Opening	38,851	39,261	-1.04%	

Parameter	Date	Amount	Unit	YoY Change
Remittance	2019-20 16,365 Jul-May 16,365		USD Mn	8.7%
Foreign Exchange Reserve	June 10, 2020	34,347	USD Mn	8.3%
Net Sales of NSC	2019-20 Jul-Feb	97	BDT Bn	-72.9%
Broad Money	Apr 2020	13,259	BDT Bn	13.2%
Domestic Credit	Apr 2020	12,721	BDT Bn	15.1%
Private Sector Credit	Apr 2020	10,751	BDT Bn	8.8%
Call Money Weighted Average Rate	June 10, 2020 5.00%		Call Money Weighted Average Rate as on Jun 03, 2020: 5.02%	
Foreign Exchange Reserve to Monthly Import	FY Reserve: 10 June 2020 Import: LTM Avg.		8.03	

Macro Economic Indicators

BRAC EPL Research (research@bracepl.com)

June 14. 2020



IMPORTANT DISCLOSURES

Analyst Certification: Each research analyst and research associate who authored this document and whose name appears herein certifies that the recommendations and opinions expressed in the research report accurately reflect their personal views about any and all of the securities or issuers discussed therein that are within the coverage universe.

Disclaimer: Estimates and projections herein are our own and are based on assumptions that we believe to be reasonable. Information presented herein, while obtained from sources we believe to be reliable, is not guaranteed either as to accuracy or completeness. Neither the information nor any opinion expressed herein constitutes a solicitation of the purchase or sale of any security. As it acts for public companies from time to time, BRAC-EPL may have a relationship with the above mentioned company(s). This report is intended for distribution in only those jurisdictions in which BRAC-EPL is registered and any distribution outside those jurisdictions is strictly prohibited.

Compensation of Analysts: The compensation of research analysts is intended to reflect the value of the services they provide to the clients of BRAC-EPL. As with most other employees, the compensation of research analysts is impacted by the overall profitability of the firm, which may include revenues from corporate finance activities of the firm's Corporate Finance department. However, Research analysts' compensation is not directly related to specific corporate finance transaction.

General Risk Factors: BRAC-EPL will conduct a comprehensive risk assessment for each company under coverage at the time of initiating research coverage and also revisit this assessment when subsequent update reports are published or material company events occur. Following are some general risks that can impact future operational and financial performance: (1) Industry fundamentals with respect to customer demand or product / service pricing could change expected revenues and earnings; (2) Issues relating to major competitors or market shares or new product expectations could change investor attitudes; (3) Unforeseen developments with respect to the management, financial condition or accounting policies alter the prospective valuation; or (4) Interest rates, currency or major segments of the economy could alter investor confidence and investment prospects.

BRAC EPL Stock Brokerage Limited

Research

Ayaz Mahmud, CFA	Head of Research	ayaz.mahmud@bracepl.com	01708 805 221
Sadman Sakib	Research Associate	sadman.sakib@bracepl.com	01730 727 939
Md. Rafiqul Islam	Research Associate	mrafiqulislam@bracepl.com	01708 805 229
Md. Mahirul Quddus	Research Associate	mmahirul.quddus@bracepl.com	01709 636 546

International Trade and Sales

Absanur Rahman BappiHead of International Trade & Salesbappi@bracepl.com01730 357 991BRAC EPL Research
www.bracepl.com
Symphony, Plot No.: S.E.(F) – 9(3rd Floor), Road No.: 142Image: Common Section Common Section

E-Mail: research@bracepl.com