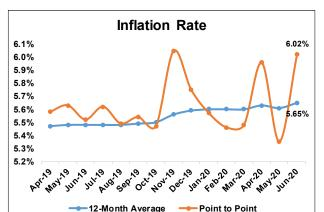
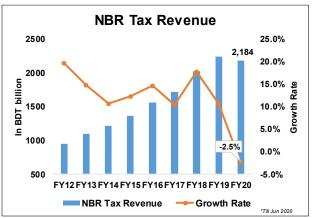


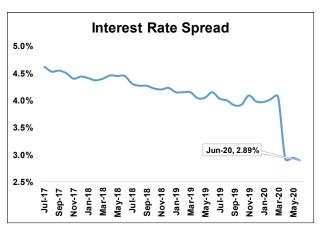
Macro Economic Indicators

August 23, 2020

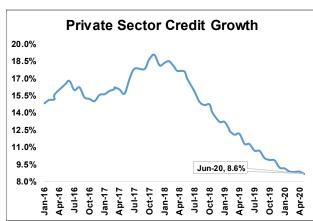
BRAC EPL Research (research@bracepl.com)

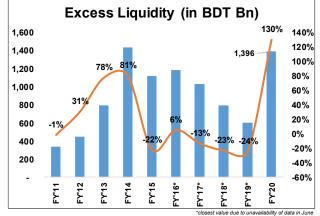








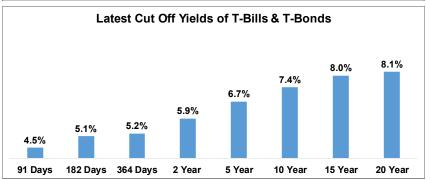




Key Points:

- 12-month average inflation: 5.65% (Jun'20)
- Point to Point inflation: 6.02% (Jun'20)
- Trade Balance: USD -17,861 Mn (Jul-Jun FY'20)
- Current Account Balance: USD –4,849 Mn (Jul-Jun FY'20)
- Interest Rate Spread: 2.89% (June'20)
- Foreign Exchange Reserve: USD 38.3 Bn (August 19, 2020)
- Monthly Import Coverage: 9.07
- NBR Tax Revenue: BDT 2,184.1 Bn, -2.45% Growth YoY (Jul-Jun FY'20)
- Private Sector Credit Growth: 8.6% (June'20)
- Excess Liquidity: BDT 1,396 Bn, +130% Growth YoY (Jun'20)
- Remittance: USD 11,396 Mn, 8.3% Growth YoY (Jan-Jul'20)
- NPL Ratio: 9.03% (Mar'20)
- BDT/USD 1-year Change: -0.26%
- Net Sales of NSC: BDT 144.28 Bn, -71.1% Growth YoY (Jul-Jun FY'20)



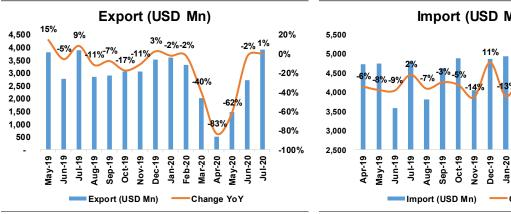


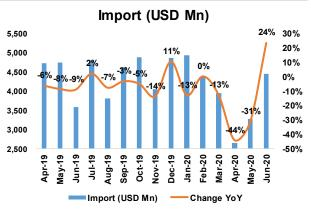
Excess Liquidity is calculated by subtracting minimum required liquid assets (CRR & SLR) from total liquid assets

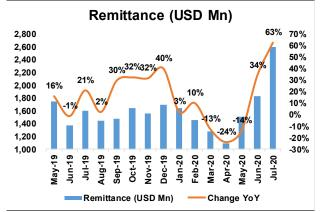
Macro Economic Indicators

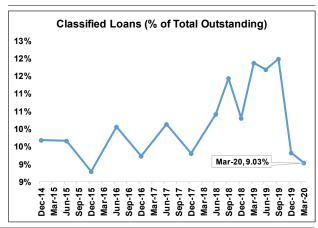
August 23, 2020

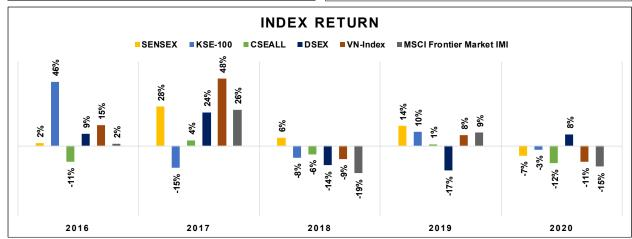
BRAC EPL Research (research@bracepl.com)











| Currency Return | | | | | | |
|-----------------|-----------|--------|----------|---------|--------|--------|
| | 21-Aug-20 | 1 Year | 6 Months | 1 month | 1 Week | 1 Day |
| USD/BDT | 84.63 | -0.26% | 0.48% | 0.17% | 0.00% | 0.00% |
| USD/INR | 74.92 | -4.65% | -4.06% | -0.51% | -0.06% | 0.12% |
| USD/PKR | 167.80 | -4.65% | -8.05% | 0.19% | -0.33% | 0.12% |
| USD/VND | 23,175.00 | 0.11% | 0.30% | 0.03% | 0.00% | 0.00% |
| USD/LKR | 184.50 | -3.05% | -1.56% | 0.70% | -0.54% | -0.08% |
| USD/KHR | 4,091.85 | -0.27% | -0.40% | 0.14% | 0.47% | 0.00% |

| In USD million | Jul-Jun FY20 | Jul-Jun FY19 | % Change | |
|---------------------------------|--------------|--------------|----------|--|
| Export | 32,830 | 39,604 | -17.10% | |
| Import | 50,691 | 55,439 | -8.56% | |
| Trade Balance | -17,861 | -15,835 | -12.79% | |
| Current Account Balance | -4,849 | -5,102 | 4.96% | |
| LC - Capital Machinery | 4,606 | 6,079 | -24 23% | |
| % of total | 8.75% | 10.39% | -24.23% | |
| LC - Industrial Raw Materials | 18,900 | 20,305 | 0.000/ | |
| % of total | 35.89% | 34.69% | -6.92% | |
| LC - Petroleum & Petro Products | 4,302 | 4,150 | 3.68% | |
| % of total | 8.17% | 7.09% | | |
| Total LC Opening | 52,664 | 58,533 | -10.03% | |

| Parameter | Date | Amount | Unit | YoY Change |
|--|---|--------|---|------------|
| Remittance | 2020 Jan-Jul | 11,396 | USD Mn | 8.3% |
| Foreign Exchange Reserve | August 19, 2020 | 38,335 | USD Mn | 18.0% |
| Net Sales of NSC | 2019-20 Jul-Jun | 144 | BDT Bn | -71.1% |
| Broad Money | June 2020 | 13,737 | BDT Bn | 12.6% |
| Domestic Credit | June 2020 | 13,026 | BDT Bn | 13.6% |
| Private Sector Credit | June 2020 | 10,973 | BDT Bn | 8.6% |
| Call Money Weighted Average Rate | August 19, 2020 4.73% Average | | ney Weighted e Rate as on , 2020: 4.71% | |
| Foreign Exchange Reserve to Monthly Import | FY Reserve: 19 Aug 2020 Import: LTM Avg. | | 9.07 | |

*2020 VTD Return **All the indices returns are price return except KSE-100



Macro Economic Indicators

August 23, 2020

BRAC EPL Research (<u>research@bracepl.com</u>)

IMPORTANT DISCLOSURES

Analyst Certification: Each research analyst and research associate who authored this document and whose name appears herein certifies that the recommendations and opinions expressed in the research report accurately reflect their personal views about any and all of the securities or issuers discussed therein that are within the coverage universe.

Disclaimer: Estimates and projections herein are our own and are based on assumptions that we believe to be reasonable. Information presented herein, while obtained from sources we believe to be reliable, is not guaranteed either as to accuracy or completeness. Neither the information nor any opinion expressed herein constitutes a solicitation of the purchase or sale of any security. As it acts for public companies from time to time, BRAC-EPL may have a relationship with the above mentioned company(s). This report is intended for distribution in only those jurisdictions in which BRAC-EPL is registered and any distribution outside those jurisdictions is strictly prohibited.

Compensation of Analysts: The compensation of research analysts is intended to reflect the value of the services they provide to the clients of BRAC-EPL. As with most other employees, the compensation of research analysts is impacted by the overall profitability of the firm, which may include revenues from corporate finance activities of the firm's Corporate Finance department. However, Research analysts' compensation is not directly related to specific corporate finance transaction.

General Risk Factors: BRAC-EPL will conduct a comprehensive risk assessment for each company under coverage at the time of initiating research coverage and also revisit this assessment when subsequent update reports are published or material company events occur. Following are some general risks that can impact future operational and financial performance: (1) Industry fundamentals with respect to customer demand or product / service pricing could change expected revenues and earnings; (2) Issues relating to major competitors or market shares or new product expectations could change investor attitudes; (3) Unforeseen developments with respect to the management, financial condition or accounting policies alter the prospective valuation; or (4) Interest rates, currency or major segments of the economy could alter investor confidence and investment prospects.

BRAC EPL Stock Brokerage Limited

Research

| Ayaz Mahmud, CFA | Head of Research | ayaz.mahmud@bracepl.com | 01708 805 221 |
|--------------------|--------------------|-----------------------------|---------------|
| Sadman Sakib | Research Associate | sadman.sakib@bracepl.com | 01730 727 939 |
| Md. Rafiqul Islam | Research Associate | mrafiqulislam@bracepl.com | 01708 805 229 |
| Md. Mahirul Quddus | Research Associate | mmahirul.quddus@bracepl.com | 01709 636 546 |

International Trade and Sales

Ahsanur Rahman Bappi CEO (Acting) bappi@bracepl.com 01730 357 991

BRAC EPL Research

www.bracepl.com

Symphony, Plot No.: S.E.(F) – 9(3rd Floor), Road No.: 142

Gulshan Avenue, Dhaka – 1212 Phone: + (880)-2-9852446-50 Fax: + (880)-2-9852451-52

E-Mail: research@bracepl.com