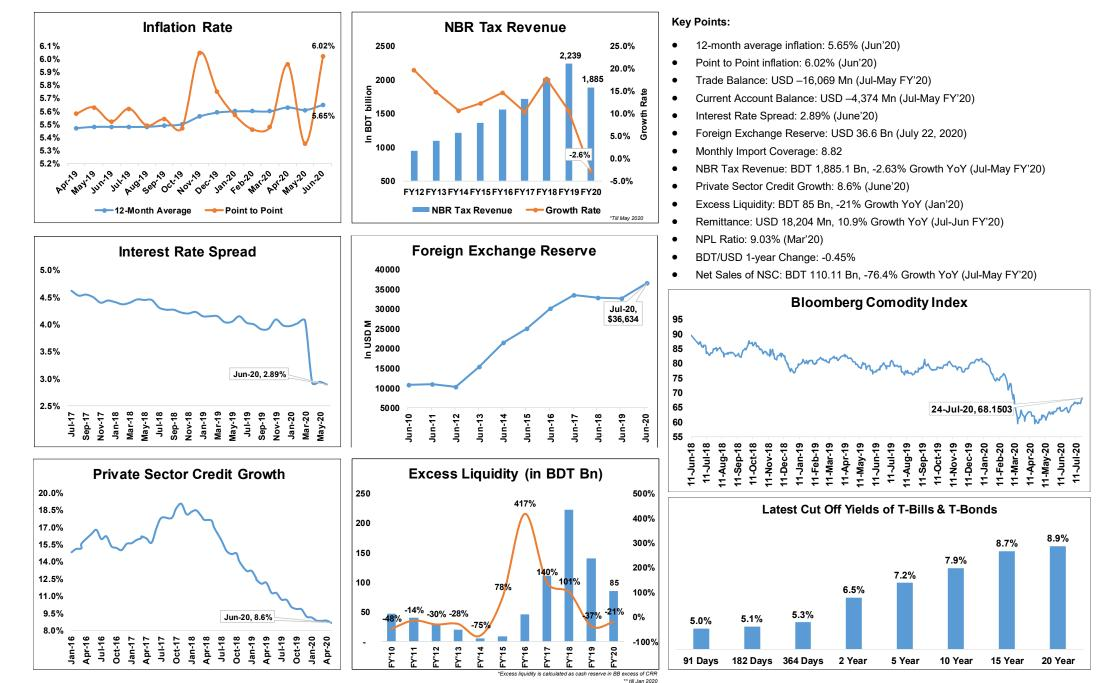


Macro Economic Indicators

July 26, 2020

BRAC EPL Research (research@bracepl.com)



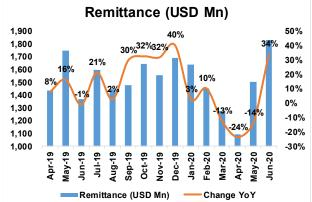


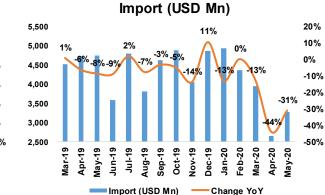
Macro Economic Indicators

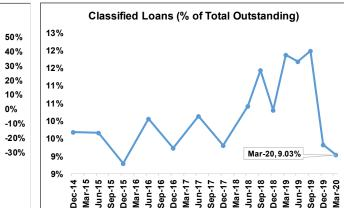
July 26, 2020

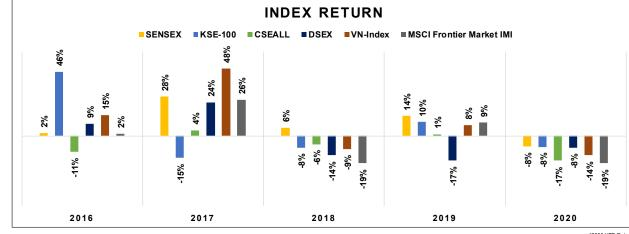
BRAC EPL Research (research@bracepl.com)











		*2	2020 Y1	D Retu	n
**All the indices returns are	price	return	except	KSE-1	0

Currency Return						
	24-Jul-20	1 Year	6 Months	1 month	1 Week	1 Day
USD/BDT	84.85	-0.45%	0.05%	0.02%	-0.08%	-0.06%
USD/INR	74.76	-7.73%	-4.59%	1.21%	0.18%	0.07%
USD/PKR	167.38	-3.81%	-7.62%	0.25%	0.01%	0.45%
USD/VND	23,180.00	0.13%	-0.04%	0.11%	0.05%	0.00%
USD/LKR	185.80	-5.17%	-2.27%	0.46%	-0.01%	0.00%
USD/KHR	4,101.00	-0.53%	-0.80%	-0.92%	-0.15%	-0.06%

In USD million	Jul-Apr FY20	Jul-Apr FY19	% Change	
Export*	30,175	36,869	-18.16%	
Import*	46,244	51,847	-10.81%	
Trade Balance*	-16,069	-14,978	-7.28%	
Current Account Balance*	-4,374	-5,154	15.13%	
LC - Capital Machinery	4,159	4,816	10.040/	
% of total	9.00%	9.77%	-13.64%	
LC - Industrial Raw Materials	16,275	17,319	0.000/	
% of total	35.21%	35.13%	-6.03%	
LC - Petroleum & Petro Products	3,984	984 3,441 15.78%		
% of total	8.62%	6.98%	13.78%	
Total LC Opening	46,219	49,302	-6.25%	

Parameter	Date	Amount	Unit	YoY Change
Remittance	2019-20 Jul-Jun	18,204	USD Mn	10.9%
Foreign Exchange Reserve	July 22, 2020	36,634	USD Mn	14.6%
Net Sales of NSC	2019-20 Jul-May	110	BDT Bn	-76.4%
Broad Money	June 2020	13,737	BDT Bn	12.6%
Domestic Credit	June 2020	13,026	BDT Bn	13.6%
Private Sector Credit	June 2020	10,973	BDT Bn	8.6%
Call Money Weighted Average Rate	July 22, 2020	4.29%	Call Money Weighted Average Rate as on Jul 15, 2020: 3.80%	
Foreign Exchange Reserve to Monthly Import	FY Reserve: 22 July 2020 Import: LTM Avg.		8.82	

Macro Economic Indicators

BRAC EPL Research (research@bracepl.com)

Julv 26. 2020



IMPORTANT DISCLOSURES

Analyst Certification: Each research analyst and research associate who authored this document and whose name appears herein certifies that the recommendations and opinions expressed in the research report accurately reflect their personal views about any and all of the securities or issuers discussed therein that are within the coverage universe.

Disclaimer: Estimates and projections herein are our own and are based on assumptions that we believe to be reasonable. Information presented herein, while obtained from sources we believe to be reliable, is not guaranteed either as to accuracy or completeness. Neither the information nor any opinion expressed herein constitutes a solicitation of the purchase or sale of any security. As it acts for public companies from time to time, BRAC-EPL may have a relationship with the above mentioned company(s). This report is intended for distribution in only those jurisdictions in which BRAC-EPL is registered and any distribution outside those jurisdictions is strictly prohibited.

Compensation of Analysts: The compensation of research analysts is intended to reflect the value of the services they provide to the clients of BRAC-EPL. As with most other employees, the compensation of research analysts is impacted by the overall profitability of the firm, which may include revenues from corporate finance activities of the firm's Corporate Finance department. However, Research analysts' compensation is not directly related to specific corporate finance transaction.

General Risk Factors: BRAC-EPL will conduct a comprehensive risk assessment for each company under coverage at the time of initiating research coverage and also revisit this assessment when subsequent update reports are published or material company events occur. Following are some general risks that can impact future operational and financial performance: (1) Industry fundamentals with respect to customer demand or product / service pricing could change expected revenues and earnings; (2) Issues relating to major competitors or market shares or new product expectations could change investor attitudes; (3) Unforeseen developments with respect to the management, financial condition or accounting policies alter the prospective valuation; or (4) Interest rates, currency or major segments of the economy could alter investor confidence and investment prospects.

BRAC EPL Stock Brokerage Limited

Research

Ayaz Mahmud, CFA	Head of Research	ayaz.mahmud@bracepl.com	01708 805 221
Sadman Sakib	Research Associate	sadman.sakib@bracepl.com	01730 727 939
Md. Rafiqul Islam	Research Associate	mrafiqulislam@bracepl.com	01708 805 229
Md. Mahirul Quddus	Research Associate	mmahirul.quddus@bracepl.com	01709 636 546

International Trade and Sales

Ahsanur Rahman Bappi
Head of International Trade & Sales
bappi@bracepl.com

BRAC EPL Research

www.bracepl.com

Symphony, Plot No.: S.E.(F) – 9(3rd Floor), Road No.: 142

Gulshan Avenue, Dhaka – 1212

Phone: + (880)-2-9852446-50

Fax: + (880)-2-9852451-52

E-Mail: research@bracepl.com