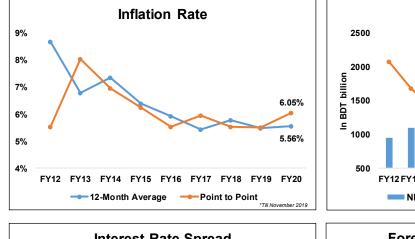
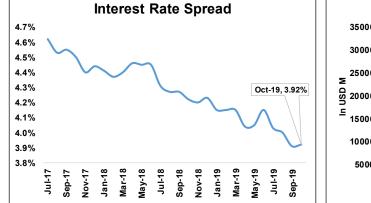


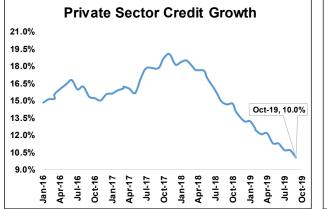
Macro Economic Indicators

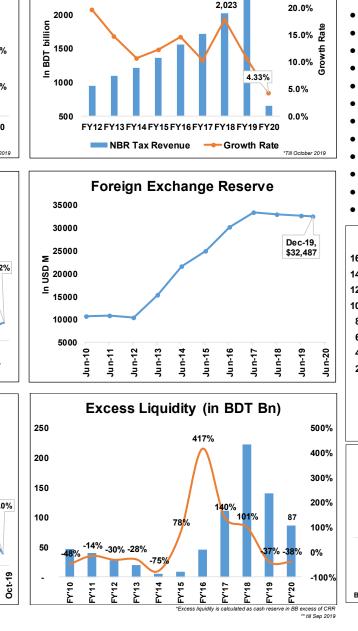
December 29, 2019

BRAC EPL Research (research@bracepl.com)









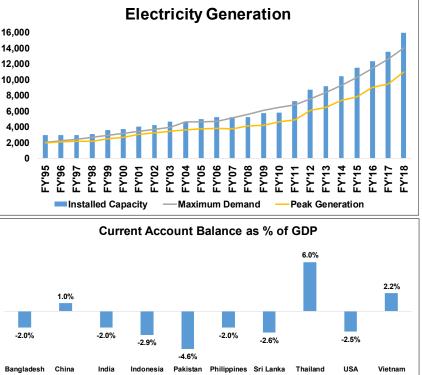
NBR Tax Revenue

Key Points:

25.0%

2,239

- 12-month average inflation: 5.56% (Nov'19)
- Point to Point inflation: 6.05% (Nov'19)
- Trade Balance: USD –5,620 Mn (Oct'19)
- Current Account Balance: USD –1,304 Mn (Oct'19)
- Interest Rate Spread: 3.92% (Oct'19)
- Foreign Exchange Reserve: USD 32.5 Bn (Dec 24, 2019)
- Monthly Import Coverage: 7.11
- NBR Tax Revenue: BDT 651.0 Bn, 4.33% Growth YoY (Jul-Oct FY'20)
- Private Sector Credit Growth: 10.0% (Oct'19)
- Excess Liquidity: BDT 87 Bn, -38% Growth YTD (Sep'19)
- Remittance: USD 7,714 Mn, 22.7% Growth YoY (Jul-Nov FY'20)
- NPL Ratio: 11.99% (Sep'19)
- BDT/USD 1-year Change: -1.41%
- Net Sales of NSC: BDT 55.1 Bn, -69.1% Growth YoY (Jul-Oct FY'20)

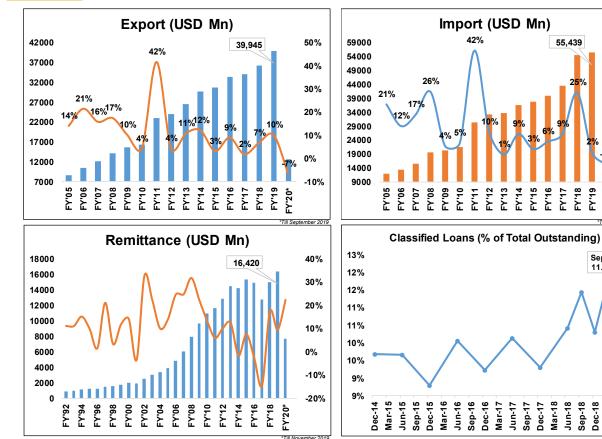




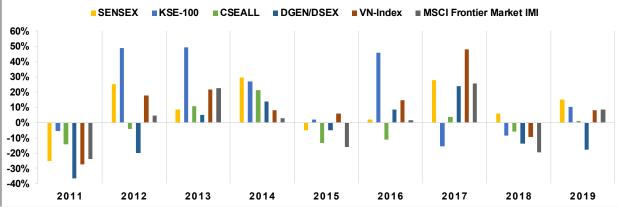
Macro Economic Indicators

December 29, 2019

BRAC EPL Research (research@bracepl.com)







Currency Return								
	20-Dec-19	1 Year	6 Months	1 month	1 Week	1 Day		
USD/BDT	84.93	-1.41%	-0.51%	-0.12%	-0.04%	0.00%		
USD/INR	71.46	-1.53%	-3.31%	-0.27%	-0.55%	-0.22%		
USD/PKR	154.85	-9.69%	5.59%	0.42%	0.06%	-0.08%		
USD/VND	23,172.00	0.26%	0.62%	0.13%	0.02%	0.01%		
USD/LKR	181.45	0.50%	-2.67%	-0.28%	-0.25%	-0.04%		
USD/KHR	4,065.00	-0.74%	0.12%	0.00%	0.12%	-0.17%		
In	USD million		Jul-Aug FY20) Jul-Au	g FY19	% Change		
Export*			6,647	6,7	'18	-1.06%		
Import*			8,622	8,8	325	-2.30%		
Trade Balance*			-1,975	-2,7	107	6.26%		
Current Account Balance*			313	-	7	N/A		
LC - Capital Machinery		700	76	60	-7.84%			
% of total		7.76%	7.59%		-1.0470			
LC - Industrial Raw Materials		2,738	3,381		-19.03%			
% of total		30.33%	33.75%					
LC - Petroleum & Petro Products		694	805		-13.77%			
% of total			7.69%	8.03%		-13.77%		
Total LC Ope	ning		9,026	10,0	010	-9.90%		

Mn, USD -5,620 Mn, and USD -1,304 Mn respectively

Parameter	Date	Amount	Unit	YoY Change
Remittance	2019-20 Jul-Nov	7,714	USD Mn	22.7%
Foreign Exchange Reserve	Dec 24, 2019	32,487	USD Mn	1.8%
Net Sales of NSC	2019-20 Jul-Oct	55	BDT Bn	-69.1%
Broad Money	Oct 2019	12,618	BDT Bn	12.1%
Domestic Credit	Oct 2019	11,995	BDT Bn	14.4%
Private Sector Credit	Oct 2019	10,260	BDT Bn	10.0%
Call Money Weighted Average Rate	Dec 24, 2019 4.97% Average Rat		ney Weighted e Rate as on , 2019: 4.93%	
Foreign Exchange Reserve to Monthly Import	FY Reserve: 24 Dec 2019 Import: LTM Avg.		7.11	

55,439

45%

40%

35%

30%

25%

20%

15%

10%

5%

0%

-5%

-10%

mber 2019

Jun-19 Sep-19

*2019 VTD Return

FΥ'19 FΥ'20*

Sep-19,

11.99%

FY'1

7. F

Mar-18

Sep-18 Dec-18 Mar-19

Jun-1





BRAC EPL Research (<u>research@bracepl.com</u>)



IMPORTANT DISCLOSURES

Analyst Certification: Each research analyst and research associate who authored this document and whose name appears herein certifies that the recommendations and opinions expressed in the research report accurately reflect their personal views about any and all of the securities or issuers discussed therein that are within the coverage universe.

Disclaimer: Estimates and projections herein are our own and are based on assumptions that we believe to be reasonable. Information presented herein, while obtained from sources we believe to be reliable, is not guaranteed either as to accuracy or completeness. Neither the information nor any opinion expressed herein constitutes a solicitation of the purchase or sale of any security. As it acts for public companies from time to time, BRAC-EPL may have a relationship with the above mentioned company(s). This report is intended for distribution in only those jurisdictions in which BRAC-EPL is registered and any distribution outside those jurisdictions is strictly prohibited.

Compensation of Analysts: The compensation of research analysts is intended to reflect the value of the services they provide to the clients of BRAC-EPL. As with most other employees, the compensation of research analysts is impacted by the overall profitability of the firm, which may include revenues from corporate finance activities of the firm's Corporate Finance department. However, Research analysts' compensation is not directly related to specific corporate finance transaction.

General Risk Factors: BRAC-EPL will conduct a comprehensive risk assessment for each company under coverage at the time of initiating research coverage and also revisit this assessment when subsequent update reports are published or material company events occur. Following are some general risks that can impact future operational and financial performance: (1) Industry fundamentals with respect to customer demand or product / service pricing could change expected revenues and earnings; (2) Issues relating to major competitors or market shares or new product expectations could change investor attitudes; (3) Unforeseen developments with respect to the management, financial condition or accounting policies alter the prospective valuation; or (4) Interest rates, currency or major segments of the economy could alter investor confidence and investment prospects.

BRAC EPL Stock Brokerage Limited

Research

Ayaz Mahmud, CFA	Head of Research	ayaz.mahmud@bracepl.com	01708 805 221
Sadman Sakib	Research Associate	sadman.sakib@bracepl.com	01730 727 939
Md. Rafiqul Islam	Research Associate	mrafiqulislam@bracepl.com	01708 805 229
Md. Mahirul Quddus	Research Associate	mmahirul.quddus@bracepl.com	01709 636 546

International Trade and Sales

Ahsanur Rahman Bappi
Head of International Trade & Sales
bappi@bracepl.com

BRAC EPL Research

www.bracepl.com

Symphony, Plot No.: S.E.(F) – 9(3rd Floor), Road No.: 142

Gulshan Avenue, Dhaka – 1212

Phone: + (880)-2-9852446-50

Fax: + (880)-2-9852451-52

E-Mail: research@bracepl.com