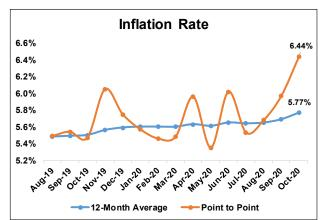
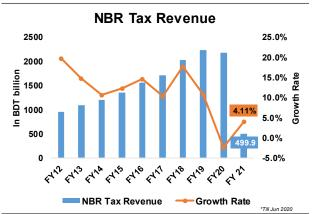


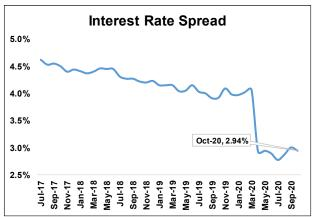
Macro Economic Indicators

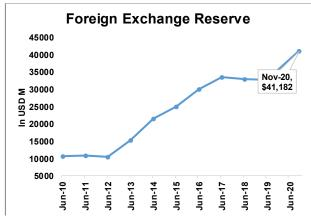
November 29, 2020

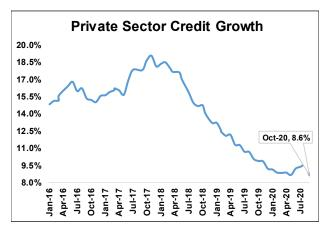
BRAC EPL Research (research@bracepl.com)

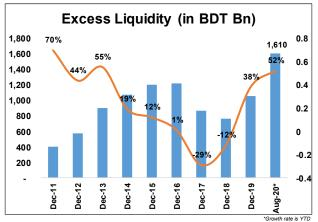








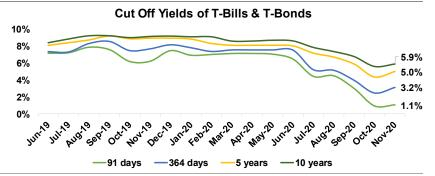




Key Points:

- 12-month average inflation: 5.77% (Oct'20)
- Point to Point inflation: 6.44% (Oct'20)
- Trade Balance: USD -2,039 Mn (Jul-Sep'20)
- Current Account Balance: USD 3,534 Mn (Jul-Sep'20)
- Interest Rate Spread: 2.94% (Oct'20)
- Foreign Exchange Reserve: USD 41.2 Bn (November 25, 2020)
- Monthly Import Coverage: 10.05
- NBR Tax Revenue: BDT 499.9 Bn, +4.11% Growth YoY (Jul-Sep'20)
- Private Sector Credit Growth: 8.6% (Oct'20)
- Excess Liquidity: BDT 1,610 Bn, +52% Growth YTD (Aug'20)
- Remittance: USD 17,623 Mn, 16.8% Growth YoY (Jan-Oct'20)
- NPL Ratio: 9.16% (Jun'20)
- BDT/USD 1-year Change: +0.18%
- Net Sales of NSC: BDT 207 Bn, -30.3% Growth YoY (Jan-Sep 2020)



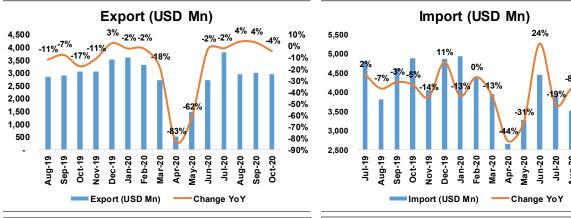


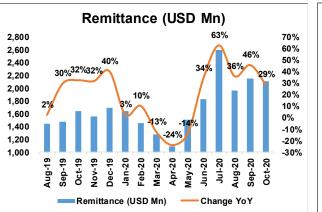


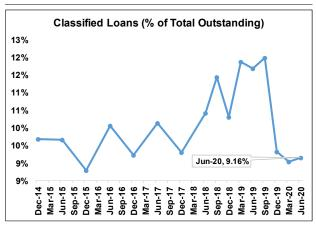
Macro Economic Indicators

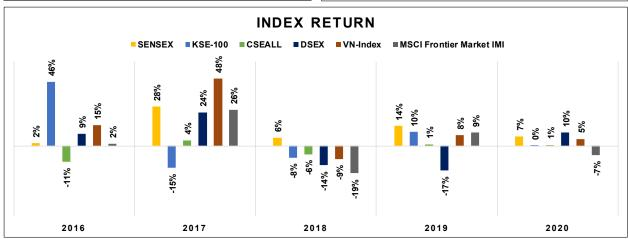
November 29, 2020

BRAC EPL Research (<u>research@bracepl.com</u>)









Currency Return						
	27-Nov-20	1 Year	6 Months	1 month	1 Week	1 Day
USD/BDT	84.45	0.18%	0.39%	0.01%	0.14%	0.40%
USD/INR	73.93	-3.62%	2.69%	-0.42%	0.24%	-0.14%
USD/PKR	159.00	-2.20%	0.99%	1.04%	0.97%	0.00%
USD/VND	23,160.00	0.18%	0.72%	0.06%	0.07%	0.02%
USD/LKR	185.15	-2.27%	0.62%	-0.46%	-0.08%	-0.14%
USD/KHR	4,035.00	0.74%	1.79%	0.12%	0.12%	0.12%

In USD million	Jul-Sep'20	Jul-Sep'19	% Change	
Export	9,697	9,417	2.97%	
Import	11,736	13,257	-11.47%	
Trade Balance	-2,039	-3,840	46.90%	
Current Account Balance	3,534	-715	594.27%	
LC - Capital Machinery*	1,195	1,411	-15.29%	
% of total	8.99%	9.66%		
LC - Industrial Raw Materials*	4,637	4,984	6.06%	
% of total	34.87%	34.14%	-6.96%	
LC - Petroleum & Petro Products*	710	1,413	-49.78%	
% of total	5.34%	9.68%		
Total LC Opening*	13,300	14,599	-8.90%	

Parameter	Date	Amount	Unit	YoY Change
Remittance	2020 Jan-Oct	17,623	USD Mn	16.8%
Foreign Exchange Reserve	Nov 25, 2020	41182	USD Mn	29.8%
Net Sales of NSC	2020 Jan-Sep	207	BDT Bn	-30.3%
Broad Money	Oct 20	14397	BDT Bn	14.1%
Domestic Credit	Oct 20	13,360	BDT Bn	11.4%
Private Sector Credit	Oct 20	11,143	BDT Bn	8.6%
Call Money Weighted Average Rate	Nov 25, 2020 1.95% Average Rate a		ney Weighted Rate as on Nov 020: 2.09%	
Foreign Exchange Reserve to Monthly Import	FY Reserve: 25 Nov, 2020 Import: LTM Avg.		10.05	

30%

20%

10%

-10%

-20%

-30%

-40%

0%



Macro Economic Indicators

November 29, 2020

BRAC EPL Research (research@bracepl.com)

IMPORTANT DISCLOSURES

Analyst Certification: Each research analyst and research associate who authored this document and whose name appears herein certifies that the recommendations and opinions expressed in the research report accurately reflect their personal views about any and all of the securities or issuers discussed therein that are within the coverage universe.

Disclaimer: Estimates and projections herein are our own and are based on assumptions that we believe to be reasonable. Information presented herein, while obtained from sources we believe to be reliable, is not guaranteed either as to accuracy or completeness. Neither the information nor any opinion expressed herein constitutes a solicitation of the purchase or sale of any security. As it acts for public companies from time to time, BRAC-EPL may have a relationship with the above mentioned company(s). This report is intended for distribution in only those jurisdictions in which BRAC-EPL is registered and any distribution outside those jurisdictions is strictly prohibited.

Compensation of Analysts: The compensation of research analysts is intended to reflect the value of the services they provide to the clients of BRAC-EPL. As with most other employees, the compensation of research analysts is impacted by the overall profitability of the firm, which may include revenues from corporate finance activities of the firm's Corporate Finance department. However, Research analysts' compensation is not directly related to specific corporate finance transaction.

General Risk Factors: BRAC-EPL will conduct a comprehensive risk assessment for each company under coverage at the time of initiating research coverage and also revisit this assessment when subsequent update reports are published or material company events occur. Following are some general risks that can impact future operational and financial performance: (1) Industry fundamentals with respect to customer demand or product / service pricing could change expected revenues and earnings; (2) Issues relating to major competitors or market shares or new product expectations could change investor attitudes; (3) Unforeseen developments with respect to the management, financial condition or accounting policies alter the prospective valuation; or (4) Interest rates, currency or major segments of the economy could alter investor confidence and investment prospects.

BRAC EPL Stock Brokerage Limited

Research

Ayaz Mahmud, CFA	Head of Research	ayaz.mahmud@bracepl.com	01708 805 221
Sadman Sakib	Research Associate	sadman.sakib@bracepl.com	01730 727 939
Md. Rafiqul Islam	Research Associate	mrafiqulislam@bracepl.com	01708 805 229
Md. Mahirul Quddus	Research Associate	mmahirul.quddus@bracepl.com	01709 636 546

International Trade and Sales

Ahsanur Rahman Bappi CEO (Acting) bappi@bracepl.com 01730 357 991

BRAC EPL Research

www.bracepl.com

Symphony, Plot No.: S.E.(F) – 9(3rd Floor), Road No.: 142

Gulshan Avenue, Dhaka – 1212 Phone: + (880)-2-9852446-50

E-Mail: research@bracepl.com

Fax: + (880)-2-9852451-52