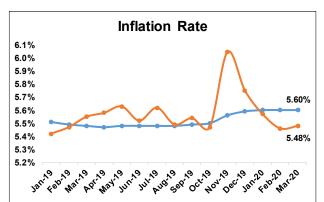


## **Macro Economic Indicators**

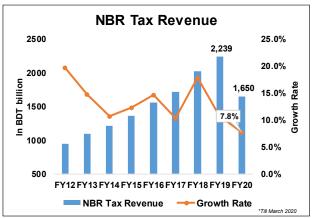
May 31, 2020

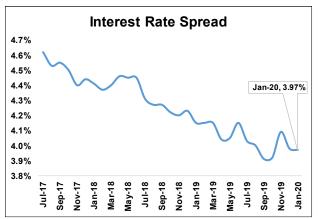
BRAC EPL Research (research@bracepl.com)

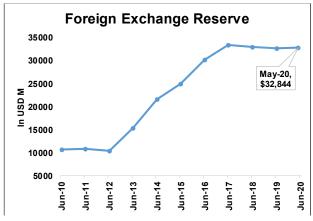


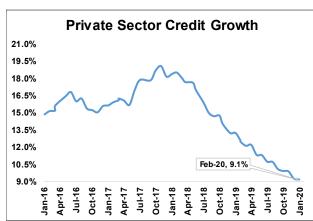
--- Point to Point

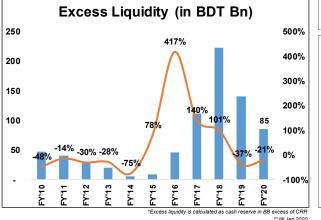
12-Month Average





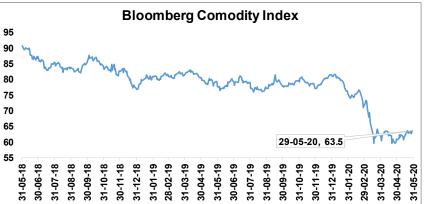


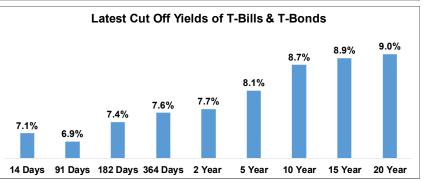




## **Key Points:**

- 12-month average inflation: 5.60% (Mar'20)
- Point to Point inflation: 5.48% (Mar'20)
- Trade Balance: USD –10,774 Mn (Jul-Feb FY'20)
- Current Account Balance: USD –1,837 Mn (Jul-Feb FY'20)
- Interest Rate Spread: 3.97% (Jan'20)
- Foreign Exchange Reserve: USD 32.8 Bn (May 17, 2020)
- Monthly Import Coverage: 7.30
- NBR Tax Revenue: BDT 1,650.1 Bn, 7.78% Growth YoY (Jul-Mar FY'20)
- Private Sector Credit Growth: 9.1% (Feb'20)
- Excess Liquidity: BDT 85 Bn, -21% Growth YoY (Jan'20)
- Remittance: USD 14,861 Mn, 11.7% Growth YoY (Jul-Apr FY'20)
- NPL Ratio: 9.32% (Dec'19)
- BDT/USD 1-year Change: -0.56%
- Net Sales of NSC: BDT 76.73 Bn, -75.2% Growth YoY (Jul-Jan FY'20)





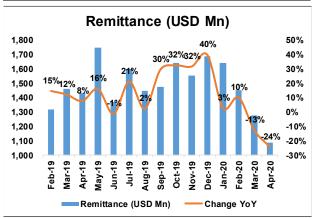
# **Macro Economic Indicators**

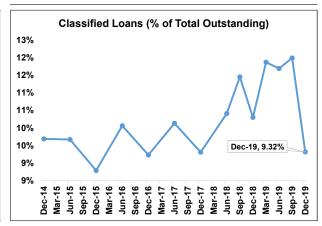
May 31, 2020

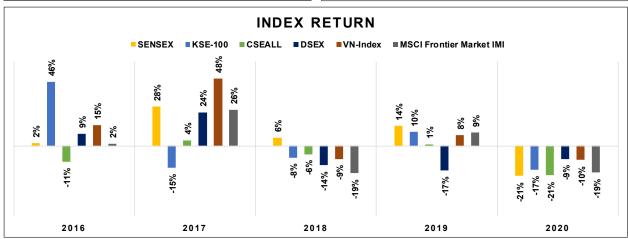
BRAC EPL Research (research@bracepl.com)











Currency Return						
	29-May-20	1 Year	6 Months	1 month	1 Week	1 Day
USD/BDT	84.97	-0.56%	-0.09%	0.05%	0.24%	-0.13%
USD/INR	75.61	-7.62%	-5.10%	-0.20%	0.46%	0.07%
USD/PKR	162.50	-7.23%	-4.31%	-0.70%	-1.12%	-0.63%
USD/VND	23,281.50	0.54%	-0.44%	0.63%	-0.05%	0.12%
USD/LKR	186.25	-5.34%	-2.86%	3.09%	-0.30%	0.05%
USD/KHR	4,116.73	-0.98%	-1.26%	-0.77%	-0.11%	-0.01%

In USD million	Jul-Aug FY20	Jul-Aug FY19	% Change	
Export*	6,647	6,718	-1.06%	
Import*	8,622	8,825	-2.30%	
Trade Balance*	-1,975	-2,107	6.26%	
Current Account Balance*	313	-7	N/A	
LC - Capital Machinery	700	760	7 0 4 0 /	
% of total	7.76%	7.59%	-7.84%	
LC - Industrial Raw Materials	2,738	3,381	10.020/	
% of total	30.33%	33.75%	-19.03%	
LC - Petroleum & Petro Products	694	805	-13.77%	
% of total	7.69%	8.03%		
Total LC Opening	9,026	10,018	-9.90%	

\*Export, Import, Trade Balance, and Current Account Balance for Jul-Feb FY20 are USD 25,599 Mn, USD 36,373 Mn, USD -10,774 Mn, and USD -1,837 Mn respectively.

Parameter	Date	Amount	Unit	YoY Change
Remittance	2019-20 Jul-Apr	14,861	USD Mn	11.7%
Foreign Exchange Reserve	May 17, 2020	32,844	USD Mn	5.5%
Net Sales of NSC	2019-20 Jul-Jan	77	BDT Bn	-75.2%
Broad Money	Feb 2020	13,065	BDT Bn	12.6%
<b>Domestic Credit</b>	Feb 2020	12,512	BDT Bn	15.1%
Private Sector Credit	Feb 2020	10,589	BDT Bn	9.1%
Call Money Weighted Average Rate	Call Money Wei May 13, 2020 4.95% Average Rate a Apr 30, 2020: 5		e Řate as on	
Foreign Exchange Reserve to Monthly Import	FY Reserve: 17 Import: LTM			7.30

\*2020 VTD Return

\*\*All the indices returns are price return except KSE-100



## **Macro Economic Indicators**

May 31, 2020

BRAC EPL Research (<u>research@bracepl.com</u>)

## **IMPORTANT DISCLOSURES**

Analyst Certification: Each research analyst and research associate who authored this document and whose name appears herein certifies that the recommendations and opinions expressed in the research report accurately reflect their personal views about any and all of the securities or issuers discussed therein that are within the coverage universe.

**Disclaimer**: Estimates and projections herein are our own and are based on assumptions that we believe to be reasonable. Information presented herein, while obtained from sources we believe to be reliable, is not guaranteed either as to accuracy or completeness. Neither the information nor any opinion expressed herein constitutes a solicitation of the purchase or sale of any security. As it acts for public companies from time to time, BRAC-EPL may have a relationship with the above mentioned company(s). This report is intended for distribution in only those jurisdictions in which BRAC-EPL is registered and any distribution outside those jurisdictions is strictly prohibited.

**Compensation of Analysts:** The compensation of research analysts is intended to reflect the value of the services they provide to the clients of BRAC-EPL. As with most other employees, the compensation of research analysts is impacted by the overall profitability of the firm, which may include revenues from corporate finance activities of the firm's Corporate Finance department. However, Research analysts' compensation is not directly related to specific corporate finance transaction.

General Risk Factors: BRAC-EPL will conduct a comprehensive risk assessment for each company under coverage at the time of initiating research coverage and also revisit this assessment when subsequent update reports are published or material company events occur. Following are some general risks that can impact future operational and financial performance: (1) Industry fundamentals with respect to customer demand or product / service pricing could change expected revenues and earnings; (2) Issues relating to major competitors or market shares or new product expectations could change investor attitudes; (3) Unforeseen developments with respect to the management, financial condition or accounting policies alter the prospective valuation; or (4) Interest rates, currency or major segments of the economy could alter investor confidence and investment prospects.

## **BRAC EPL Stock Brokerage Limited**

### Research

Ayaz Mahmud, CFA	Head of Research	ayaz.mahmud@bracepl.com	01708 805 221
Sadman Sakib	Research Associate	sadman.sakib@bracepl.com	01730 727 939
Md. Rafiqul Islam	Research Associate	mrafiqulislam@bracepl.com	01708 805 229
Md. Mahirul Quddus	Research Associate	mmahirul.quddus@bracepl.com	01709 636 546

## International Trade and Sales

Ahsanur Rahman Bappi Head of International Trade & Sales bappi@bracepl.com 01730 357 991

#### **BRAC EPL Research**

## www.bracepl.com

Symphony, Plot No.: S.E.(F) – 9(3rd Floor), Road No.: 142

Gulshan Avenue, Dhaka – 1212 Phone: + (880)-2-9852446-50

E-Mail: research@bracepl.com

Fax: + (880)-2-9852451-52