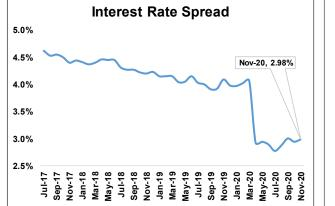


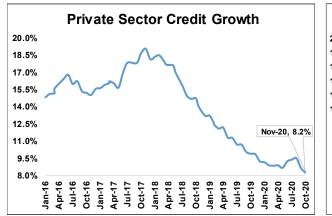
Macro Economic Indicators

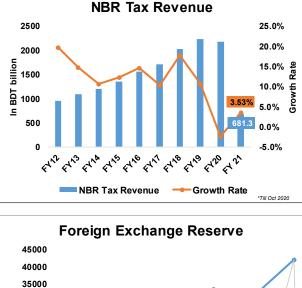
January 10, 2021

BRAC EPL Research (research@bracepl.com)

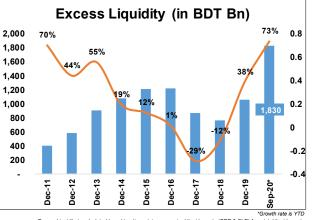






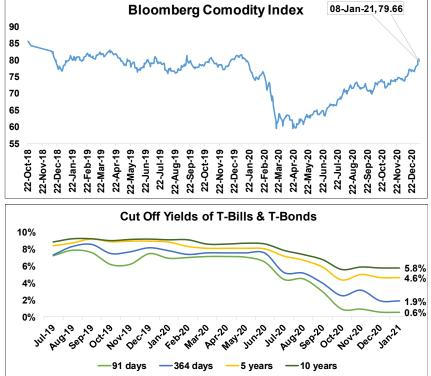


≥ 30000 Jan-21, \$42,129 ភ្ល 25000 드 20000 15000 10000 5000 Jun-10 Jun-16 Jun-15 Jun-18 Jun-19 Jun-20 Jun-11 Jun-12 Jun-13 Jun-14 Jun-17



Key Points:

- 12-month average inflation: 5.73% (Nov'20)
- Point to Point inflation: 5.52% (Nov'20)
- Trade Balance: USD –4,715 Mn (Jul-Nov'20)
- Current Account Balance: USD 4,043 Mn (Jul-Nov'20)
- Interest Rate Spread: 2.98% (Nov'20)
- Foreign Exchange Reserve: USD 42.1 Bn (January 06, 2021)
- Monthly Import Coverage: 10.37
- NBR Tax Revenue: BDT 681.3 Bn, +3.53% Growth YoY (Jul-Oct'20)
- Private Sector Credit Growth: 8.2% (Nov'20)
- Excess Liquidity: BDT 1,830 Bn, +73% Growth YTD (Sep'20)
- Remittance: USD 21,753 Mn, 18.7% Growth YoY (Jan-Dec'20)
- NPL Ratio: 8.88% (Sept'20)
- BDT/USD 1-year Change: +0.32%
- Net Sales of NSC: BDT 280.9 Bn, -8.8% Growth YoY (Jan-Nov, 2020)



Excess Liquidity is calculated by subtracting minimum required liquid assets (CRR & SLR) from total liquid assets

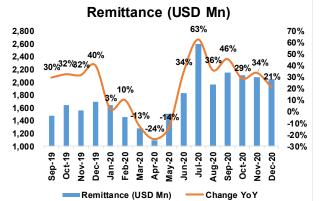


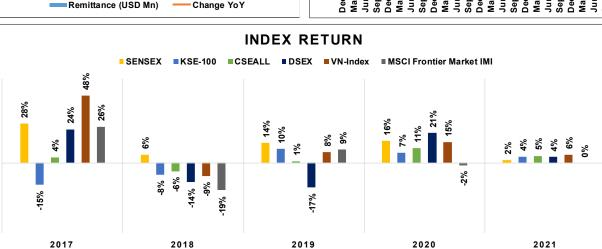
Macro Economic Indicators

January 10, 2021

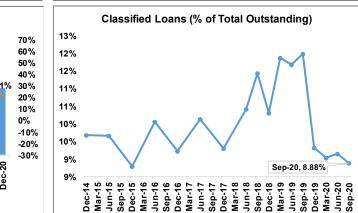
BRAC EPL Research (research@bracepl.com)







Import (USD Mn)							
6	5,500	24% 30%					
%	5,000						
%	4,500	2% 10% -7% 3% <u>5</u> % 0% -8%-7% 0%					
%	4,000	-14% -13% -13% -19%					
% %	3,500	-31% -31%					
% %	3,000	-40%					
%	2,500	-50%					
		Jul-19 Aug-19 Sep-19 Oct-19 Nov-19 Dec-19 Dec-19 Jan-20 Jan-20 Jan-20 Jun-20 Jun-20 Jun-20 Jun-20 Sep-20 Sep-20 Sep-20 Nov-20					
		Import (USD Mn) Change Yo Y					



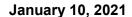
Currency Return						
8-Jan-21 1 Year 6 Months 1 month 1 Week 1 Da						
USD/BDT	84.33	0.32%	0.47%	0.08%	0.88%	0.00%
USD/INR	73.33	-2.48%	2.20%	0.53%	-0.29%	0.12%
USD/PKR	159.90	-3.13%	4.53%	0.09%	-0.09%	-0.09%
USD/VND	23,066.00	0.48%	0.53%	0.27%	0.06%	0.05%
USD/LKR	187.00	-2.89%	-0.63%	-0.48%	-0.53%	0.00%
USD/KHR	4,044.00	0.76%	1.57%	-0.05%	-0.22%	0.02%

In USD million	Jul-Nov'20	Jul-Nov'19	% Change	
Export*	15,526	15,394	0.86%	
Import*	20,241	22,205	-8.84%	
Trade Balance*	-4,715	-6,811	30.77%	
Current Account Balance*	4,109	-1,447	383.97%	
LC - Capital Machinery	1,970	2,093	-5.89%	
% of total	8.59%	9.29%		
LC - Industrial Raw Materials	8,106	8,213	1 210/	
% of total	35.35%	36.46%	-1.31%	
LC - Petroleum & Petro Products	1,430	1,945	-26.50%	
% of total	6.24%	8.63%		
Total LC Opening	22,927	22,526	1.78%	

Parameter	Date	Amount	Unit	YoY Change
Remittance	2020 Jan-Dec	21,753	USD Mn	18.7%
Foreign Exchange Reserve	Jan 06, 2021	42,129	USD Mn	28.3%
Net Sales of NSC	2020 Jan-Nov	281	BDT Bn	-8.8%
Broad Money	Nov 20	14,540	BDT Bn	14.0%
Domestic Credit	Nov 20	13,447	BDT Bn	10.6%
Private Sector Credit	Nov 20	11,209	BDT Bn	8.2%
Call Money Weighted Average Rate	Jan 06, 2021 2.27%		Call Money Weighted Average Rate as on Dec 30, 2020: 2.12%	
Foreign Exchange Reserve to Monthly Import	FY Reserve: 06 Jan 2021 Import: LTM Avg.		10.37	

*2021 VTD Return **All the indices returns are price return except KSE-100

Macro Economic Indicators



BRAC EPL Research (research@bracepl.com)



IMPORTANT DISCLOSURES

Analyst Certification: Each research analyst and research associate who authored this document and whose name appears herein certifies that the recommendations and opinions expressed in the research report accurately reflect their personal views about any and all of the securities or issuers discussed therein that are within the coverage universe.

Disclaimer: Estimates and projections herein are our own and are based on assumptions that we believe to be reasonable. Information presented herein, while obtained from sources we believe to be reliable, is not guaranteed either as to accuracy or completeness. Neither the information nor any opinion expressed herein constitutes a solicitation of the purchase or sale of any security. As it acts for public companies from time to time, BRAC-EPL may have a relationship with the above mentioned company(s). This report is intended for distribution in only those jurisdictions in which BRAC-EPL is registered and any distribution outside those jurisdictions is strictly prohibited.

Compensation of Analysts: The compensation of research analysts is intended to reflect the value of the services they provide to the clients of BRAC-EPL. As with most other employees, the compensation of research analysts is impacted by the overall profitability of the firm, which may include revenues from corporate finance activities of the firm's Corporate Finance department. However, Research analysts' compensation is not directly related to specific corporate finance transaction.

General Risk Factors: BRAC-EPL will conduct a comprehensive risk assessment for each company under coverage at the time of initiating research coverage and also revisit this assessment when subsequent update reports are published or material company events occur. Following are some general risks that can impact future operational and financial performance: (1) Industry fundamentals with respect to customer demand or product / service pricing could change expected revenues and earnings; (2) Issues relating to major competitors or market shares or new product expectations could change investor attitudes; (3) Unforeseen developments with respect to the management, financial condition or accounting policies alter the prospective valuation; or (4) Interest rates, currency or major segments of the economy could alter investor confidence and investment prospects.

BRAC EPL Stock Brokerage Limited

Research

Ayaz Mahmud, CFA	Head of Research	ayaz.mahmud@bracepl.com	01708 805 221
Anika Mafiz	Research Analyst	anika.mafiz@bracepl.com	01708 805 206
Sadman Sakib	Research Associate	sadman.sakib@bracepl.com	01730 727 939
Md. Rafiqul Islam	Research Associate	mrafiqulislam@bracepl.com	01708 805 229
Md. Mahirul Quddus	Research Associate	mmahirul.quddus@bracepl.com	01709 636 546

International Trade and Sales

Ahsanur Rahman Bappi

BRAC EPL Research

CEO (Acting)

bappi@bracepl.com

01730 357 991

www.bracepl.com Symphony, Plot No.: S.E.(F) – 9(3rd Floor), Road No.: 142

Gulshan Avenue, Dhaka - 1212

Phone: + (880)-2-9852446-50

Fax: + (880)-2-9852451-52

E-Mail: research@bracepl.com