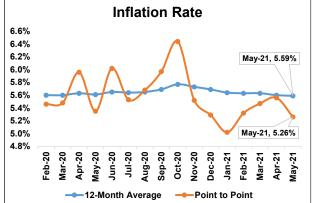
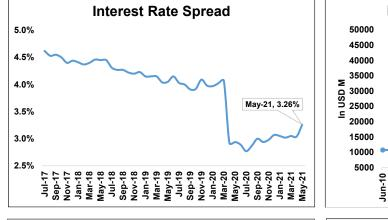


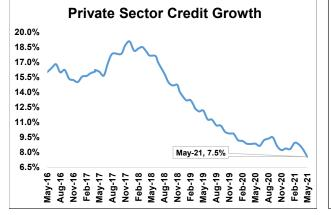
Macro Economic Indicators

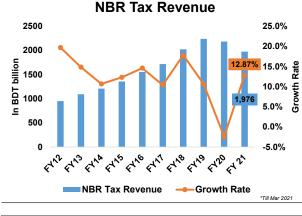
July 18, 2021

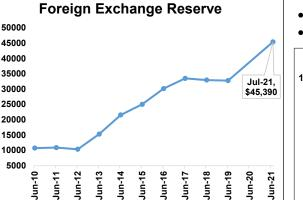
BRAC EPL Research (research@bracepl.com)

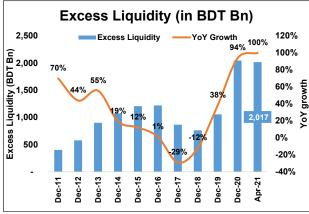






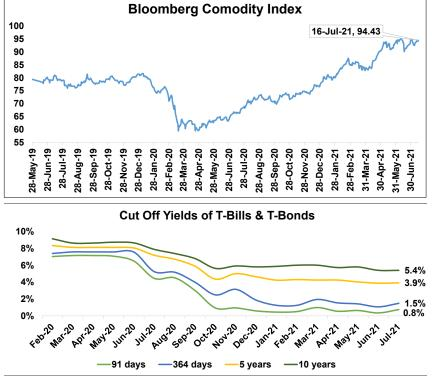






Key Points:

- 12-month average inflation: 5.59% (May'21)
- Point to Point inflation: 5.26% (May'21)
- Trade Balance: USD –19,848 Mn (Jul-May FY'21)
- Current Account Balance: USD -1,848 Mn (Jul-May FY'21)
- Interest Rate Spread: 3.26% (May'21)
- Foreign Exchange Reserve: USD 45.4 Bn (July 14, 2021)
- Monthly Import Coverage: 9.68
- NBR Tax Revenue: BDT 1,975.8 Bn, +12.87% Growth YoY (Jul-Apr'21)
- Private Sector Credit Growth: 7.5% (May'21)
- Excess Liquidity: BDT 2,017 Bn, +100% Growth YoY (Apr'21)
- Remittance: USD 24,796 Mn, 36.2% Growth YoY (Jul-Jun'21)
- NPL Ratio: 8.07% (Mar'21)
- BDT/USD 1-year Change: -0.20%
- Net Sales of NSC: BDT 374.4 Bn, 240.0% Growth YoY (Jul-May'21)



Excess Liquidity is calculated by subtracting minimum required liquid assets (CRR & SLR) from total liquid assets



Macro Economic Indicators

1 month

-0.20%

July 18, 2021

1 Day

0.00%

18.48%

-19.97%

14.56%

BRAC EPL Research (research@bracepl.com)

34.89%

4,165

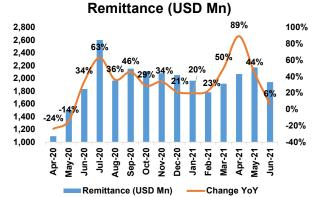
9.01%

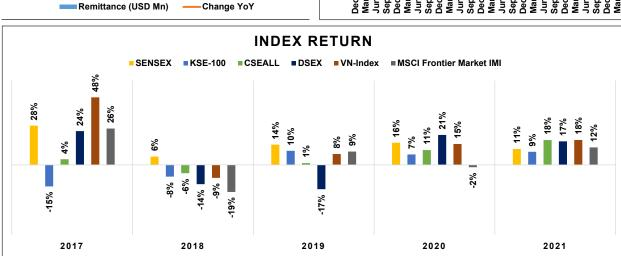
46,232

1 Week

-0.80%







12%

11%

10%

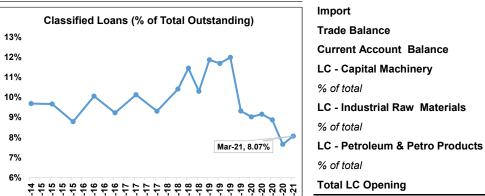
9%

8%

7%

6%

	Import (USD Mn)	
7,000 6,500 5,500 5,000 4,500 4,000 3,500 3,000 2,500	24% 36% 44% 10%3% 18% 44% 19% 8%-7% 17%	140% 120% 100% 80% 60% 40% 20% 0% -20% -40% -60%
_,	Feb-20 Mar-20 Apr-20 Jun-20 Jun-20 Jun-20 Aug-20 Sep-20 Sep-20 Jan-21 Feb-21 Mar-21 Mar-21 Mar-21	
	Import (USD Mn) Change YoY	



USD/INR	74.61	0.76%	-1.91%	-1.79%	-0.16%	-0.09%	
USD/PKR	159.00	4.87%	0.79%	-1.57%	-0.06%	0.00%	
USD/VND	23,011.00	0.76%	0.25%	-0.28%	-0.05%	-0.01%	
USD/LKR	198.50	-6.63%	-3.52%	-0.75%	-0.15%	-0.25%	
USD/KHR	4,062.00	0.12%	-0.47%	0.15%	-0.02%	0.00%	
In USD million		Jı	ul-Apr FY'21	Jul-Apr	FY'20	% Change	
Export			34,386	30,1	74	13.96%	
Import			54,234	46,2	43	17.28%	
Trade Balance			-19,848	-16,0	69	-23.52%	
Current Account Balance			-1,848	-4,43	34	58.32%	
LC - Capital Machinery			3,797	4,19	99	0.50%	
% of total			- 4	0.00	0/	-9.59%	
70 OI 1010I			7.17%	9.08	%		

36.08%

3,333

6.29%

52,962

Currency Return

0.00%

1 Year 6 Months

-0.20%

16-Jul-21

84.80

*Jul-May FY'21

.

USD/BDT

Parameter	Date	Amount	Unit	YoY Change
Remittance	FY 2021 Jul-Jun	24,796	USD Mn	36.2%
Foreign Exchange Reserve	July 14, 2021	45,390	USD Mn	26.4%
Net Sales of NSC	2021 Jul-May	374.4	BDT Bn	240.0%
Broad Money	May 21	15,263	BDT Bn	12.9%
Domestic Credit	May 21	14,001	BDT Bn	9.2%
Private Sector Credit	May 21	11,718	BDT Bn	7.5%
Call Money Weighted Average Rate	July 14, 2021	2.33%	Call Money Weighted Average Rate as on July 07, 2021: 2.49%	
Foreign Exchange Reserve to Monthly Import	FY Reserve: 14 July 2021 Import: LTM Avg.		9.68	

*2021 VTD Return **All the indices returns are price return except KSE-100

Macro Economic Indicators

BRAC EPL Research (research@bracepl.com)

Julv 18. 2021



IMPORTANT DISCLOSURES

Analyst Certification: Each research analyst and research associate who authored this document and whose name appears herein certifies that the recommendations and opinions expressed in the research report accurately reflect their personal views about any and all of the securities or issuers discussed therein that are within the coverage universe.

Disclaimer: Estimates and projections herein are our own and are based on assumptions that we believe to be reasonable. Information presented herein, while obtained from sources we believe to be reliable, is not guaranteed either as to accuracy or completeness. Neither the information nor any opinion expressed herein constitutes a solicitation of the purchase or sale of any security. As it acts for public companies from time to time, BRAC-EPL may have a relationship with the above mentioned company(s). This report is intended for distribution in only those jurisdictions in which BRAC-EPL is registered and any distribution outside those jurisdictions is strictly prohibited.

Compensation of Analysts: The compensation of research analysts is intended to reflect the value of the services they provide to the clients of BRAC-EPL. As with most other employees, the compensation of research analysts is impacted by the overall profitability of the firm, which may include revenues from corporate finance activities of the firm's Corporate Finance department. However, Research analysts' compensation is not directly related to specific corporate finance transaction.

General Risk Factors: BRAC-EPL will conduct a comprehensive risk assessment for each company under coverage at the time of initiating research coverage and also revisit this assessment when subsequent update reports are published or material company events occur. Following are some general risks that can impact future operational and financial performance: (1) Industry fundamentals with respect to customer demand or product / service pricing could change expected revenues and earnings; (2) Issues relating to major competitors or market shares or new product expectations could change investor attitudes; (3) Unforeseen developments with respect to the management, financial condition or accounting policies alter the prospective valuation; or (4) Interest rates, currency or major segments of the economy could alter investor confidence and investment prospects.

BRAC EPL Stock Brokerage Limited

Research

Salim Afzal Shawon, CFA	Head of Research	salim@bracepl.com	01708 805 221
Anika Mafiz	Research Analyst	anika.mafiz@bracepl.com	01708 805 206
Sadman Sakib	Research Analyst	sadman.sakib@bracepl.com	01730 727 939
Md. Mahirul Quddus	Research Associate	mmahirul.quddus@bracepl.com	01709 636 546

International Trade and Sales