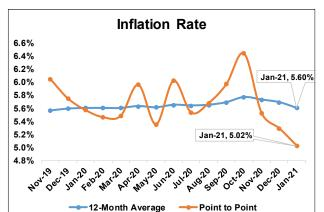
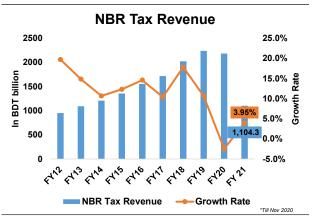


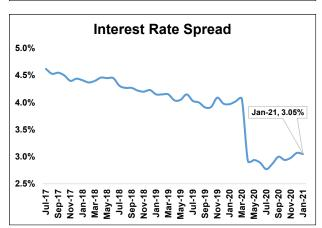
Macro Economic Indicators

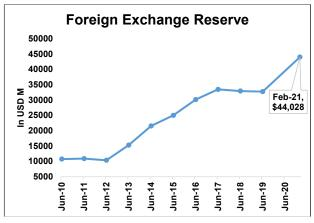
February 28, 2021

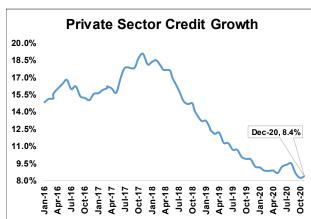
BRAC EPL Research (research@bracepl.com)

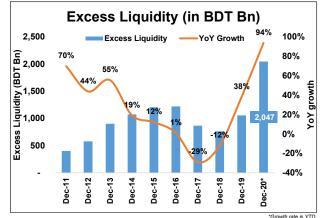






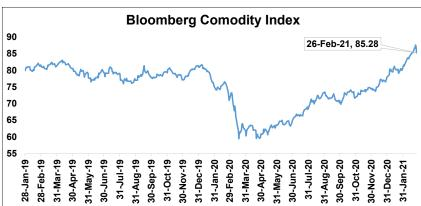


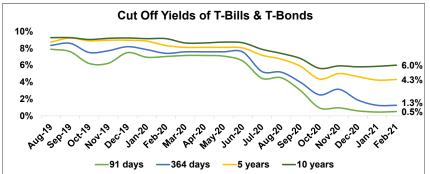




Key Points:

- 12-month average inflation: 5.60% (Jan'21)
- Point to Point inflation: 5.02% (Jan'21)
- Trade Balance: USD –6,465 Mn (Jul-Dec'20)
- Current Account Balance: USD 4,322 Mn (Jul-Dec'20)
- Interest Rate Spread: 3.05% (Jan'21)
- Foreign Exchange Reserve: USD 44.02 Bn (February 24, 2021)
- Monthly Import Coverage: 10.82
- NBR Tax Revenue: BDT 1104.3 Bn, +3.95% Growth YoY (Jul-Dec'20)
- Private Sector Credit Growth: 8.4% (Dec'20)
- Excess Liquidity: BDT 2,047 Bn, +94% Growth YTD (Dec'20)
- Remittance: USD 14,909 Mn, 35.1% Growth YoY (Jul-Jan'21)
- NPL Ratio: 7.66% (Dec'20)
- BDT/USD 1-year Change: 0.09%
- Net Sales of NSC: BDT 295.3 Bn, -2.8% Growth YoY (Jan-Dec'20)





Excess Liquidity is calculated by subtracting minimum required liquid assets (CRR & SLR) from total liquid assets

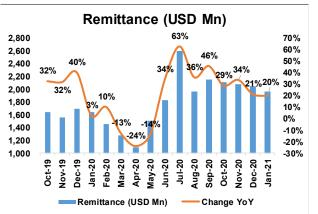


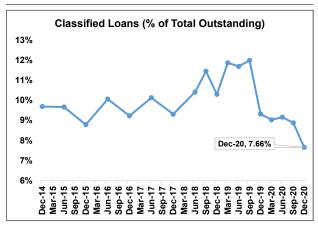
Macro Economic Indicators

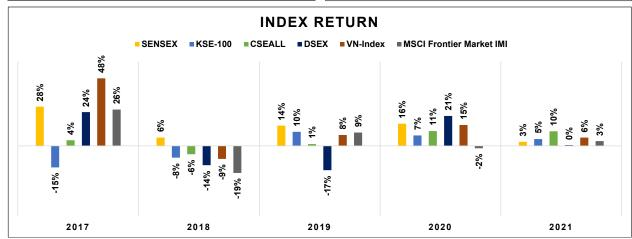
February 28, 2021

BRAC EPL Research (research@bracepl.com)









Currency Return						
	26-Feb-21	1 Year	6 Months	1 month	1 Week	1 Day
USD/BDT	84.62	0.09%	0.01%	-0.58%	-0.41%	0.20%
USD/INR	73.92	-3.17%	0.40%	-1.37%	-1.85%	-1.60%
USD/PKR	158.45	- 2.71%	6.03%	1.36%	0.19%	-0.13%
USD/VND	23,015.00	0.98%	0.69%	0.23%	0.01%	0.04%
USD/LKR	194.00	-6.35%	-4.02%	0.52%	0.52%	0.00%
USD/KHR	4,059.00	0.53%	1.56%	-0.34%	-0.02%	0.05%

In USD million	Jul-Dec'20	Jul-Dec'19	% Change	
Export	18,761	18,844	-0.44%	
Import	25,226	27,067	-6.80%	
Trade Balance	-6,465	-8,223	21.38%	
Current Account Balance	4,322	-1,667	359.27%	
LC - Capital Machinery	2,394	2,700	-11.34%	
% of total	8.33%	9.32%		
LC - Industrial Raw Materials	10,331	10,151	1.77%	
% of total	35.96%	35.05%		
LC - Petroleum & Petro Products	1,698	2,212	-23.23%	
% of total	5.91%	7.64%		
Total LC Opening	28,730	28,960	-0.80%	

Parameter	Date	Amount	Unit	YoY Change
Remittance	FY 2021 Jul-Jan	14,909	USD Mn	35.1%
Foreign Exchange Reserve	Feb 24, 2021	44,028	USD Mn	34.0%
Net Sales of NSC	2020 Jan-Dec	295	BDT Bn	-2.8%
Broad Money	Dec 20	14,787	BDT Bn	14.2%
Domestic Credit	Dec 20	13,636	BDT Bn	9.9%
Private Sector Credit	Dec 20	11,413	BDT Bn	8.4%
Call Money Weighted Average Rate	Feb 24, 2021	Call Money Weighted 1.51% Average Rate as on Fe 17, 2021: 1.60%		Rate as on Feb
Foreign Exchange Reserve to Monthly Import	FY Reserve: 24 Feb 2021 Import: LTM Avg.		10.82	

*2021 YTD Return
**All the indices returns are price return except KSE-100

30%

20%

10%

-10%

-20%

-30%



Macro Economic Indicators

February 28, 2021

BRAC EPL Research (research@bracepl.com)

IMPORTANT DISCLOSURES

Analyst Certification: Each research analyst and research associate who authored this document and whose name appears herein certifies that the recommendations and opinions expressed in the research report accurately reflect their personal views about any and all of the securities or issuers discussed therein that are within the coverage universe.

Disclaimer: Estimates and projections herein are our own and are based on assumptions that we believe to be reasonable. Information presented herein, while obtained from sources we believe to be reliable, is not quaranteed either as to accuracy or completeness. Neither the information nor any opinion expressed herein constitutes a solicitation of the purchase or sale of any security. As it acts for public companies from time to time, BRAC-EPL may have a relationship with the above mentioned company(s). This report is intended for distribution in only those jurisdictions in which BRAC-EPL is registered and any distribution outside those jurisdictions is strictly prohibited.

Compensation of Analysts: The compensation of research analysts is intended to reflect the value of the services they provide to the clients of BRAC-EPL. As with most other employees, the compensation of research analysts is impacted by the overall profitability of the firm, which may include revenues from corporate finance activities of the firm's Corporate Finance department. However, Research analysts' compensation is not directly related to specific corporate finance transaction.

General Risk Factors: BRAC-EPL will conduct a comprehensive risk assessment for each company under coverage at the time of initiating research coverage and also revisit this assessment when subsequent update reports are published or material company events occur. Following are some general risks that can impact future operational and financial performance: (1) Industry fundamentals with respect to customer demand or product / service pricing could change expected revenues and earnings; (2) Issues relating to major competitors or market shares or new product expectations could change investor attitudes; (3) Unforeseen developments with respect to the management, financial condition or accounting policies alter the prospective valuation; or (4) Interest rates, currency or major segments of the economy could alter investor confidence and investment prospects.

BRAC EPL Stock Brokerage Limited

Research

Ayaz Mahmud, CFA	Head of Research	ayaz.mahmud@bracepl.com	01708 805 221
Anika Mafiz	Research Analyst	anika.mafiz@bracepl.com	01708 805 206
Sadman Sakib	Research Associate	sadman.sakib@bracepl.com	01730 727 939
Md. Rafiqul Islam	Research Associate	mrafiqulislam@bracepl.com	01708 805 229
Md. Mahirul Quddus	Research Associate	mmahirul.quddus@bracepl.com	01709 636 546

International Trade and Sales

Ahsanur Rahman Bappi Chief Executive Officer bappi@bracepl.com 01730 357 991

BRAC EPL Research

www.bracepl.com

Symphony, Plot No.: S.E.(F) – 9(3rd Floor), Road No.: 142

Gulshan Avenue, Dhaka - 1212 Phone: + (880)-2-9852446-50

E-Mail: research@bracepl.com

Fax: + (880)-2-9852451-52