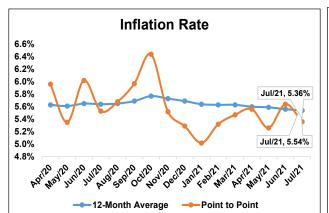
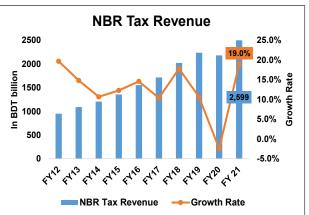


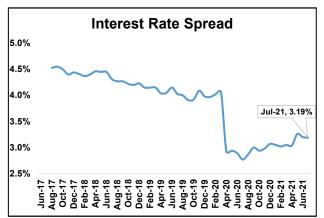
Macro Economic Indicators

September 7, 2021

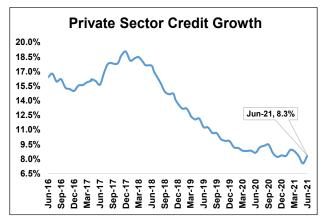
BRAC EPL Research (research@bracepl.com)

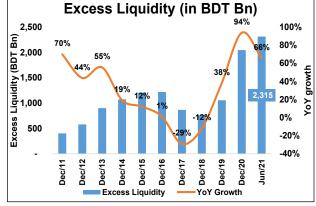






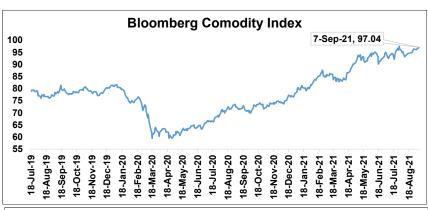


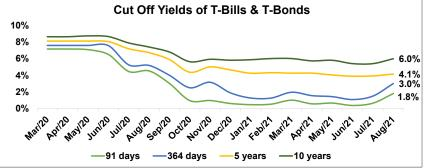




Key Points:

- 12-month average inflation: 5.54% (Jul'21)
- Point to Point inflation: 5.36% (Jul'21)
- Trade Balance: USD –1,336 Mn (Jul FY'22)
- Current Account Balance: USD 336 Mn (Jul FY'22)
- Interest Rate Spread: 3.19% (Jul'21)
- Foreign Exchange Reserve: USD 48.1 Bn (September 1, 2021)
- Monthly Import Coverage: 9.51
- NBR Tax Revenue: BDT 2,598.8 Bn, +19.0% Growth YoY (Jul-Jun'21)
- Private Sector Credit Growth: 8.35% (Jun'21)
- Excess Liquidity: BDT 2,315 Bn, +66% Growth YoY (Jun'21)
- Remittance: USD 3682 Mn, -19.30% Growth YoY (Jul-Aug'21)
- NPL Ratio: 8.18% (Jun'21)
- BDT/USD 1-year Change: -0.48%
- Net Sales of NSC: BDT 420 Bn, 191.2% Growth YoY (Jul-Jun'21)





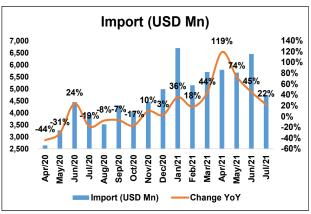


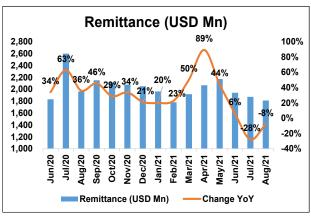
Macro Economic Indicators

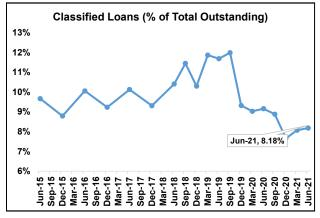
September 7, 2021

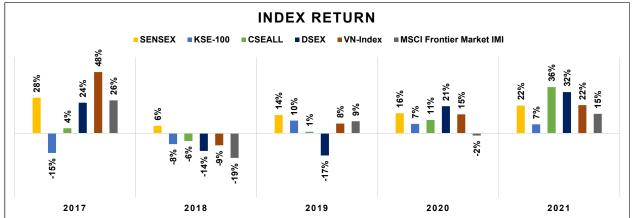
BRAC EPL Research (research@bracepl.com)











Currency Return						
	7-Sep-21	1 Year	6 Months	1 month	1 Week	1 Day
USD/BDT	85.21	-0.48%	-0.73%	-0.86%	-0.21%	-0.07%
USD/INR	73.26	0.26%	0.13%	1.67%	-0.42%	-0.25%
USD/PKR	167.00	-0.84%	-6.26%	-1.95%	-0.45%	-0.18%
USD/VND	22,765.00	1.80%	1.14%	0.70%	0.04%	-0.02%
USD/LKR	200.00	-7.42%	-2.01%	-0.25%	-0.25%	0.25%
USD/KHR	4,072.00	0.56%	-0.54%	0.38%	-0.05%	0.25%

In USD million	July-June FY21	July-June FY20	% Change	
Export	37,882	32,832	15.38%	
Import	60,681	50,690	19.71%	
Trade Balance	-22,799	-17,858	-27.67%	
Current Account Balance	-3,808	-4,724	19.39%	
LC - Capital Machinery	5,703	4,937	15.50%	
% of total	8.51%	8.80%		
LC - Industrial Raw Materials	24,419	20,160	21.13%	
% of total	36.43%	35.94%		
LC - Petroleum	4,408	4,791	-7.99%	
% of total	6.58%	8.54%		
Total LC Opening	67,037	56,100	19.50%	

Parameter	Date	Amount	Unit	YoY Change
Remittance	Aug 2021	1,810	USD Mn	-7.83%
Foreign Exchange Reserve	Sep 1, 2021	48,093	USD Mn	25.0%
Net Sales of NSC	Jul-Jun, FY21	41,959	BDT Bn	190.81%
Broad Money	Jun-21	15,605	BDT Bn	13.6%
Domestic Credit	Jun-21	14,391	BDT Bn	10.5%
Private Sector Credit	Jun-21	11,889	BDT Bn	8.3%
Call Money Weighted Average Rate	Sep 1, 2021	1.89%	Call Money Weighted Average Rate as on Aug 25, 2021: 1.65%	
Foreign Exchange Reserve to Monthly Import	FY Reserve: Sep 1 2021 Import: LTM Avg.		9.51	



Macro Economic Indicators

September 7, 2021

BRAC EPL Research (research@bracepl.com)

IMPORTANT DISCLOSURES

Analyst Certification: Each research analyst and research associate who authored this document and whose name appears herein certifies that the recommendations and opinions expressed in the research report accurately reflect their personal views about any and all of the securities or issuers discussed therein that are within the coverage universe.

Disclaimer: Estimates and projections herein are our own and are based on assumptions that we believe to be reasonable. Information presented herein, while obtained from sources we believe to be reliable, is not guaranteed either as to accuracy or completeness. Neither the information nor any opinion expressed herein constitutes a solicitation of the purchase or sale of any security. As it acts for public companies from time to time, BRAC-EPL may have a relationship with the above mentioned company(s). This report is intended for distribution in only those jurisdictions in which BRAC-EPL is registered and any distribution outside those jurisdictions is strictly prohibited.

Compensation of Analysts: The compensation of research analysts is intended to reflect the value of the services they provide to the clients of BRAC-EPL. As with most other employees, the compensation of research analysts is impacted by the overall profitability of the firm, which may include revenues from corporate finance activities of the firm's Corporate Finance department. However, Research analysts' compensation is not directly related to specific corporate finance transaction.

General Risk Factors: BRAC-EPL will conduct a comprehensive risk assessment for each company under coverage at the time of initiating research coverage and also revisit this assessment when subsequent update reports are published or material company events occur. Following are some general risks that can impact future operational and financial performance: (1) Industry fundamentals with respect to customer demand or product / service pricing could change expected revenues and earnings; (2) Issues relating to major competitors or market shares or new product expectations could change investor attitudes; (3) Unforeseen developments with respect to the management, financial condition or accounting policies alter the prospective valuation; or (4) Interest rates, currency or major segments of the economy could alter investor confidence and investment prospects.

BRAC EPL Stock Brokerage Limited

Research

Salim Afzal Shawon, CFA	Head of Research	salim@bracepl.com	01708 805 221
Nazmus Saadat, CFA	Research Analyst	nazmus.saadat@bracepl.com	01708 805 229
Anika Mafiz	Research Analyst	anika.mafiz@bracepl.com	01708 805 206
Sadman Sakib	Research Analyst	sadman.sakib@bracepl.com	01730 727 939

International Trade and Sales

Ahsanur Rahman Bappi Chief Executive Officer bappi@bracepl.com 01730 357 991

BRAC EPL Research

www.bracepl.com

Symphony, Plot No.: S.E.(F) – 9(3rd Floor), Road No.: 142

Gulshan Avenue, Dhaka – 1212 Phone: + (880)-2-9852446-50

E-Mail: research@bracepl.com

Fax: + (880)-2-9852451-52