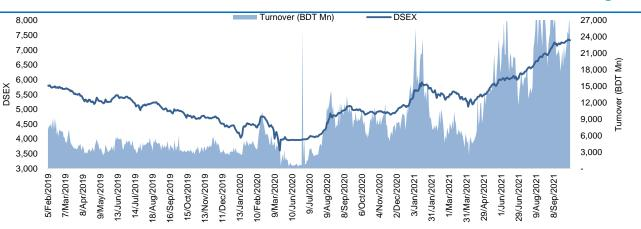


The market closed in green today. The benchmark index DSEX (+0.05%) gained 3.85 points and closed at 7,331.40. The bluechip index DS30 (+0.46%), the Shariah-based index DSES (+0.04%), and the large-cap index CDSET (+0.32%) closed at 2,778.12, 1,594.43, and 1,481.23 points, respectively. All the large-cap sectors posted negative performance today. Fuel & Power experienced the highest loss of 1.13% followed by Food & Allied (-0.60%), Telecommunication (-0.49%), Bank (-0.43%), Engineering (-0.08%), Pharmaceutical (+0.15%), and NBFI (+0.66%), respectively. Block trades contributed 0.3% of the overall market turnover. LafargeHolcim Bangladesh Limited (+7.7%) was the most traded share with a turnover of BDT 2,140 million.



Textile F

Index	Closing	Opening	Point Δ	%Δ	YTD %∆
DSEX	7,331.40	7,327.55	+3.85	+0.05%	+35.7%
DS30	2,778.12	2,765.27	+12.86	+0.46%	+41.5%
DSES	1,594.43	1,593.75	+0.68	+0.04%	+28.4%
CDSET	1,481.23	1,476.49	+4.74	+0.32%	+31.9%

	Advanced	Declined	Unchanged	Total
All Category	75	269	32	376
A Category (Equity	) 55	198	25	278
<b>B</b> Category (Equity	) 11	41	5	57
N Category (Equity	) 3	8	0	11
Z Category (Equity	) 6	22	2	30
Mutual Funds	2	20	14	36
Corporate Bonds	1	0	0	1

					1,000.0			
		Today	Last Day	Daily %∆				
Maan	Mn BDT	5,815,577	5,820,506	-0.1%	1,000.0			
Мсар	Mn USD	68,258	68,316	-0.1%	500.0			
Turnover	Mn BDT	BDT 23,520		-14.6%	500.0			
Turnover	Mn USD	276	323	-14.0%	0.0			
Volume	Mn Shares	486	579	-16.1%				
No. of Tra	de	320,474	339,715	-5.7%				
Anika l	Mafiz		Fahim Has	san				
Resear	rch Analyst							
(880) 1	708805206		(880) 1709636546					

anika.mafiz@bracepl.com

fahim.hassan@bracepl.com

Bank NBFI Mutual Fund

General Insurance Life Insurance Telecommunication Pharmaceutical Fuel & Power

Day before Yesterday's Turnover Yesterday's Turnover Today's Turnover 5,000.0 4,500.0 4,000.0 3,500.0 3,000.0 2,500.0 2.000.0 1.500.0

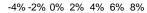
Cement

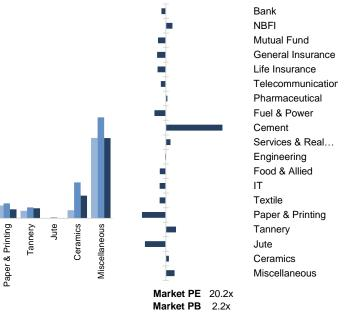
Engineering Food & Allied

Services & Real Estate

Figure: Sectorial Turnover (BDT Mn)

#### **Figure: Sectorial Mcap Change**





# Tuesday, October 5, 2021 DSEX Index Closing 7,331.40 ↑ (+3.85, +0.05%)

## Market closed in green



## **Daily Market Update**

Sector Index Clo	Closing	Opening	Points ∆	%Δ	No. of	Mcap (BDT	% of Total	Turnover	% of Total	PE	PB	Top Twenty	Мсар	% of Total	Turnover	PE	РВ
Sector muex	Closing	Opening	Points A	/04	Companies	Mn)	Мсар	(BDT Mn)	Turnover	FE	FD	Market Cap	(BDT Mn)	Мсар	(BDT Mn)	FE	FD
Bank	1,628	1,635	-7.08	-0.43%	32	712,679	13.6%	895.5	3.9%	8.4x	0.9x	GP	511,764	9.7%	82.9	14.0x	10.2x
NBFI	2,900	2,881	+19.05	+0.66%	23	287,097	5.5%	1,917.2	8.4%	25.0x	4.6x	WALTONHIL	377,449	7.2%	29.0	23.0x	4.0x
Mutual Fund	973	981	-7.54	-0.77%	37	44,560	0.8%	177.3	0.8%	NM	0.9x	BATBC	368,226	7.0%	277.5	27.3x	9.9x
General Insurance	5,335	5,382	-46.68	-0.87%	38	134,432	2.6%	673.3	2.9%	22.8x	2.4x	SQURPHARMA	211,064	4.0%	244.2	14.6x	2.5x
Life Insurance	2,878	2,902	-23.72	-0.82%	13	81,489	1.6%	482.7	2.1%	NM	NM	ROBI	207,946	4.0%	130.0	NM	3.2x
Telecommunication	6,388	6,420	-31.65	-0.49%	3	756,038	14.4%	295.8	1.3%	18.9x	6.2x	UPGDCL	174,198	3.3%	49.3	18.0x	5.8x
Pharmaceutical	4,243	4,236	+6.42	+0.15%	31	769,357	14.6%	4,485.8	19.6%	25.2x	3.1x	RENATA	139,643	2.7%	8.4	30.4x	5.8x
Fuel & Power	2,002	2,025	-22.89	-1.13%	23	554,226	10.5%	1,945.9	8.5%	14.7x	1.7x	ICB	135,296	2.6%	174.0	65.7x	3.1x
Cement	3,357	3,178	+179.14	+5.64%	7	181,963	3.5%	2,333.8	10.2%	26.4x	3.9x	BEXIMCO	129,958	2.5%	1,392.0	35.7x	2.0x
Services & Real Esta	te 1,564	1,557	+7.26	+0.47%	8	59,909	1.1%	947.0	4.1%	NM	1.2x	LHBL	122,757	2.3%	2,140.0	33.6x	6.7x
Engineering	5,200	5,204	-4.04	-0.08%	42	631,799	12.0%	2,822.7	12.3%	23.2x	2.5x	BXPHARMA	112,465	2.1%	408.5	24.6x	3.2x
Food & Allied	26,665	26,825	-159.94	-0.60%	20	475,031	9.0%	636.2	2.8%	35.4x	10.2x	BERGERPBL	85,215	1.6%	14.3	25.6x	7.4x
IT	3,541	3,563	-21.88	-0.61%	11	41,502	0.8%	481.3	2.1%	38.4x	3.0x	MARICO	73,219	1.4%	19.3	22.9x	27.0x
Textile	1,710	1,721	-10.54	-0.61%	58	179,795	3.4%	2,002.6	8.7%	NM	1.2x	BRACBANK	65,989	1.3%	19.7	11.3x	1.3x
Paper & Printing	7,447	7,629	-181.26	-2.38%	6	22,004	0.4%	207.9	0.9%	58.9x	1.5x	DUTCHBANGL	50,916	1.0%	14.3	9.3x	1.5x
Tannery	2,959	2,929	+29.81	+1.02%	6	32,616	0.6%	233.3	1.0%	NM	3.3x	SUMITPOWER	50,831	1.0%	142.8	9.0x	1.4x
Jute	9,172	9,367	-194.57	-2.08%	3	2,210	0.0%	10.6	0.0%	NM	16.0x	BEACONPHAR	50,635	1.0%	54.9	50.2x	9.7x
Ceramics	780	778	+2.44	+0.31%	5	37,104	0.7%	522.3	2.3%	42.3x	2.4x	ISLAMIBANK	48,300	0.9%	18.6	9.6x	0.8x
Miscellaneous	5,001	4,958	+43.26	+0.87%	14	252,368	4.8%	1,842.2	8.0%	33.3x	2.5x	POWERGRID	44,403	0.8%	371.1	20.6x	0.8x
												TITASGAS	42,042	0.8%	45.2	11.6x	0.6x

Close Price		Δ%	Turnover	PE	РВ	Top Twenty Free	Free Float	% of Total Free	DE	РВ	Most Traded	Close Price	Δ%	Turnover	PE	РВ	
Top Ten Gainers	(BDT)	Δ70	(BDT Mn)	PE	РВ	Float Mcap	Mcap (BDT Mn)	Float Mcap	PE	РВ	Share	(BDT)	Δ%	BDT Mn)	FE	гр	
ORIONPHARM	104.3	+9.9%	1,953.2	34.0x	1.3x	SQURPHARMA	138,099	7.0%	14.6x	2.5x	LHBL	105.7	+7.7%	2,140.0	33.6x	6.7x	
FAMILYTEX	5.6	+9.8%	7.0	NM	0.5x	BATBC	97,396	5.0%	27.3x	9.9x	ORIONPHARM	104.3	+9.9%	1,953.2	34.0x	1.3x	
ORIONINFU	107.2	+8.9%	256.4	89.7x	8.3x	BEXIMCO	90,256	4.6%	35.7x	2.0x	BEXIMCO	148.3	+1.6%	1,392.0	35.7x	2.0x	
SPCERAMICS	42.5	+8.7%	355.6	NM	1.4x	BXPHARMA	78,523	4.0%	24.6x	3.2x	GPHISPAT	68.8	+8.7%	681.2	25.4x	3.7x	
<sup>1</sup> GPHISPAT	68.8	+8.7%	681.2	25.4x	3.7x	RENATA	68,174	3.5%	30.4x	5.8x	LANKABAFIN	44.7	-1.8%	618.5	18.8x	2.5x	
LOVELLO	39.0	+8.6%	143.8	49.6x	3.2x	GP	51,176	2.6%	14.0x	10.2x	SAIFPOWER	45.1	+4.4%	503.6	56.3x	2.8x	
ADVENT	32.2	+8.1%	364.3	27.8x	2.4x	LHBL	43,358	2.2%	33.6x	6.7x	BXPHARMA	252.1	+0.5%	408.5	24.6x	3.2x	
PRIMEFIN	20.4	+7.9%	139.3	63.1x	2.3x	BRACBANK	35,476	1.8%	11.3x	1.3x	IFADAUTOS	64.3	+6.6%	392.5	68.3x	1.6x	
LHBL	105.7	+7.7%	2,140.0	33.6x	6.7x	BEACONPHAR	35,443	1.8%	50.2x	9.7x	POWERGRID	62.3	-1.3%	371.1	20.6x	0.8x	
ACMELAB	112.2	+6.7%	352.5	15.8x	1.2x	EBL	25,707	1.3%	7.0x	1.2x	ADVENT	32.2	+8.1%	364.3	27.8x	2.4x	
						ISLAMIBANK	23,513	1.2%	9.6x	0.8x							
Top Ten Losers	Close Price	Δ%	Turnover	PE	РВ	OLYMPIC	23,019	1.2%	18.3x	4.3x	Block Trade	Maximum	Minimum	No. of	f Qua	ntity	Turnove
Top Ten Losers	(BDT)	Δ /0	(BDT Mn)	FE	FD	ROBI	20,691	1.1%	NM	3.2x	DIOCK ITAUE	Price (BDT)	Price (BD	r) Trade	e ('0	00)	r (BDT
ICBIBANK	5.4	-10.0%	23.1	NM	NM	CITYBANK	20,057	1.0%	5.4x	1.0x	DAFODILCOM	69.4	69.4	1.0	2,	382	200
SHYAMPSUG	98.3	-8.0%	4.5	NM	NM	SUMITPOWER	18,701	1.0%	9.0x	1.4x	ORIONPHARM	100.0	95.0	13.0	1,	510	149.194
AZIZPIPES	133.4	<b>-6</b> .5%	21.2	NM	NM	NBL	18,220	0.9%	8.5x	0.5x	BEXIMCO	156.5	133.0	5.0	6	19	90.558
AMCL(PRAN)	253.2	-5.3%	16.5	44.1x	3.0x	PUBALIBANK	17,823	0.9%	6.8x	0.7x	BATBC	662.0	662.0	1.0	Ę	50	33.1
AAMRANET	55.7	-5.3%	70.0	25.1x	1.5x	UPGDCL	17,420	0.9%	18.0x	5.8x	GBBPOWER	46.3	42.5	5.0	6	56	29.098
PHARMAID	584.0	-5.1%	55.4	39.3x	6.5x	IFIC	16,646	0.8%	14.4x	0.9x	BRACBANK	47.5	47.4	2.0	4	00	18.98
BDAUTOCA	150.9	-5.1%	9.1	NM	22.4x	ORIONPHARM	16,601	0.8%	34.0x	1.3x	ICBAMCL2ND	13.8	13.8	7.0	9	47	13.069
RANFOUNDRY	151.3	-5.0%	8.2	45.0x	5.3x						FORTUNE	84.0	77.0	3.0	1	25	9.74
FAREASTFIN	7.7	-4.9%	0.7	NM	6.7x						KTL	29.9	29.9	1.0	3	24	9.688
BDWELDING	19.6	-4.9%	4.7	NM	1.7x						PTL	80.0	72.6	2.0	8	35	6.431

\*NBFI Sector PE calculation methodology has been modified to reflect positive earnings only.



Block Trade	Maximum Price (BDT)	Minimum Price (BDT)	Turnover (BDT Mn)	Quantity ('000)	No. of Trade
DAFODILCOM	69.4	69.4	200.0	2,882	1
ORIONPHARM	100.0	95.0	149.2	1,510	13
BEXIMCO	156.5	133.0	90.6	619	5
BATBC	662.0	662.0	33.1	50	1
GBBPOWER	46.3	42.5	29.1	656	5
BRACBANK	47.5	47.4	19.0	400	2
ICBAMCL2ND	13.8	13.8	13.1	947	7
FORTUNE	84.0	77.0	9.7	125	3
KTL	29.9	29.9	9.7	324	1
PTL	80.0	72.6	6.4	85	2
GPHISPAT	64.0	57.0	4.7	80	2
ISLAMICFIN	34.7	34.0	4.5	133	2
GENEXIL	125.0	125.0	3.8	30	1
BAYLEASING	36.8	36.7	3.7	100	2
IFADAUTOS	62.5	57.0	3.3	54	3
APOLOISPAT	12.4	12.4	3.1	252	1
MHSML	19.9	19.9	3.1	156	1
PRIMEFIN	19.1	17.7	2.8	156	3
SHASHADNIM	33.2	33.2	2.0	61	1
BPPL	51.7	51.7	1.5	29	2
SAMORITA	99.1	99.1	1.5	15	1
DOREENPWR	91.0	91.0	1.4	16	2
POWERGRID	68.0	68.0	1.4	20	1
PHOENIXFIN	33.4	33.4	1.3	39	1
LHBL	93.0	93.0	0.9	10	1
EIL	35.2	35.2	0.9	25	1
SPCERAMICS	38.0	38.0	0.8	20	1
BBSCABLES	76.6	76.6	0.7	10	1
LOVELLO	36.0	36.0	0.7	20	1

# Total

Uncoming Corporate Events

DSE Ticker	Dight Chara	Divi	dend	Event	Data
DSE TICKER	Right Share	Stock	Cash	Event	Date
EIL	-	0.0%	2.0%	Record Date	7-Oct-21
EHL	-	0.0%	15.0%	Record Date	7-Oct-21
IBNSINA	-	0.0%	47.0%	Record Date	18-Oct-21
SUMITPOWER	-	0.0%	35.0%	Record Date	24-Oct-21
BAYLEASING	-	0.0%	10.0%	Record Date	18-Oct-21
APEXFOOT	-	5.0%	35.0%	Record Date	21-Oct-21
DESHBANDHU	-	0.0%	5.0%	Record Date	28-Oct-21
APEXTANRY		0.0%	10.0%	Record Date	27-Oct-21

606.9

**Disclaimer:** This report has been prepared by BRAC EPL Stock Brokerage Ltd and is provided for information purposes. It is not, under any circumstances, to be used or considered as an offer to sell, or a solicitation of any offer to buy. Reasonable care has been taken to ensure that the information is not untrue and misleading. BRAC EPL Stock Brokerage Ltd makes no representation or warranty as to the accuracy or completeness of such information. All opinions and estimates included in this report constitute our judgment as of this date and are subject to change without notice.FP49

77

## **Daily Market Update**

## Important DSE News

### QUASEMIND

As per Regulation 19(1) of the Dhaka Stock Exchange (Listing) Regulations, 2015, the Company has informed that a meeting of the Board of Directors will be held on October 11, 2021 at 2:35 PM to consider, among others, audited financial statements of the Company for the year ended on June 30, 2021.

#### DSHGARME

The Company has further informed that, due to unavoidable circumstances, the Board meeting as per LR 19(1), scheduled to be held on October 05, 2021 at 3:00 PM, to consider, among others, audited financial statements of the Company for the year ended on June 30, 2021, has been postponed. New date and time of the meeting will be notified later on.

#### OIMEX

WASO Credit Rating Company (BD) Ltd. (WCRCL) has announced the Entity Rating (Surveillance) of the Company as "BBB1" in the long term and "ST-3" in the short term along with a stable outlook based on latest audited financial statements of the Company for FY2020 and other relevant qualitative and quantitative information up to the date of rating issuance.