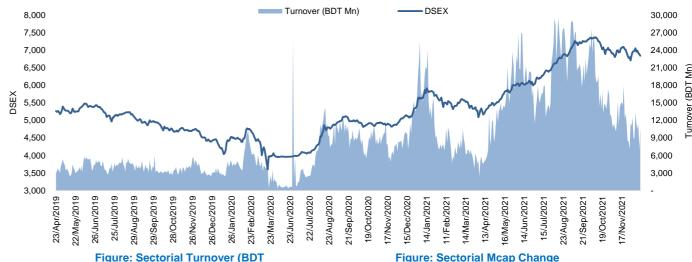
Market closed in red

The market closed in red today. The benchmark index DSEX (-0.64%) lost 44.22 points and closed at 6,837.81. The blue-chip index DS30 (-0.65%), the Shariah-based index DSES (-0.25%), and the large-cap index CDSET (-0.62%) closed at 2,568.42, 1,456.66, and 1,382.53 points, respectively. All the large-cap sectors posted negative performance Telecommunication experienced the highest loss of 1.26% followed by NBFI (-1.04%), Bank (-0.94%), Engineering (-0.74%), Fuel & Power (-0.65%), Pharmaceutical (-0.30%), and Food & Allied (-0.07%), respectively. Block trades contributed 0.7% of the overall market turnover. One Bank Limited (-7.0%) was the most traded share with a turnover of BDT 1,249 million.



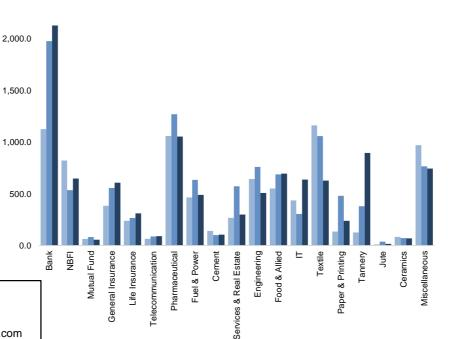
■ Todav's Turnover

Index	Closing	Opening	Point ∆	%∆	YTD %∆
DSEX	6,837.81	6,882.02	-44.22	-0.64%	+26.6%
DS30	2,568.42	2,585.33	-16.91	-0.65%	+30.8%
DSES	1,456.66	1,460.32	-3.66	-0.25%	+17.3%
CDSET	1,382.53	1,391.17	-8.64	-0.62%	+23.1%

	Advanced	Declined	Unchanged	Total
All Category	88	249	40	377
A Category (Equity)	67	180	32	279
B Category (Equity)	13	41	2	56
N Category (Equity)	1	10	1	12
Z Category (Equity)	7	18	5	30
Mutual Funds	4	17	15	36
Corporate Bonds	2	0	0	2

		Today	Last Day	Daily %∆
Мсар	Mn BDT	5,500,750	5,530,908	-0.5%
wcap	Mn USD	64,111	64,463	-0.5%
Turnover	Mn BDT	10,808	6,966	+55.1%
rumovei	Mn USD	126	81	+55.1%
Volume	Mn Shares	288	195	+48.1%
No. of Trad	е	185,724	157,848	+17.7%

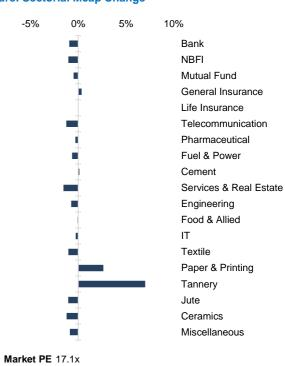
Anika Mafiz	Fahim Hassan
Research Analyst	Research Associate
(880) 1708805206	(880) 1709636546
anika.mafiz@bracepl.com	fahim.hassan@bracepl.com



■ Yesterday's Turnover

■ Day before Yesterday's Turnover

2,500.0



Market PB 1.9x





Sector Index	Closing	Opening	Points Δ	%∆	No. of Companies	Mcap (BDT Mn)	% of Total Mcap		% of Total Turnover	PE	РВ	Top Twenty Market Cap	Mcap (BDT Mn)	% of Total Mcap	Turnover (BDT Mn)	PE	РВ
Bank	1,634	1,649	-15.48	-0.94%	32	734,469	15.0%	2,126.9	20.8%	8.1x	0.9x	GP	478,816	9.8%	34.3	13.2x	11.5x
NBFI	2,478	2,504	-26.04	-1.04%	23	230,412	4.7%	648.3	6.3%	21.8x	4.1x	WALTONHIL	356,213	7.3%	4.8	23.4x	3.9x
Mutual Fund	910	915	-4.46	-0.49%	37	41,803	0.9%	57.0	0.6%	NM	0.8x	BATBC	351,378	7.2%	119.7	25.6x	8.7x
General Insurance	4,818	4,801	+16.92	+0.35%	39	127,457	2.6%	607.4	5.9%	20.0x	2.2x	ROBI	200,613	4.1%	31.0	87.3x	3.0x
Life Insurance	2,676	2,676	+0.33	+0.01%	13	74,005	1.5%	311.4	3.0%	NM	NM	SQURPHARMA	191,651	3.9%	73.0	11.3x	2.0x
Telecommunication	5,948	6,024	-75.73	-1.26%	3	710,217	14.5%	91.4	0.9%	17.4x	6.1x	UPGDCL	147,185	3.0%	13.6	13.5x	4.2x
Pharmaceutical	4,011	4,023	-12.23	-0.30%	32	726,412	14.8%	1,054.1	10.3%	19.3x	2.7x	RENATA	140,380	2.9%	24.3	27.0x	5.2x
Fuel & Power	1,881	1,893	-12.26	-0.65%	23	482,128	9.9%	490.2	4.8%	11.9x	1.2x	BEXIMCO	132,061	2.7%	591.5	13.1x	1.8x
Cement	2,637	2,633	+3.32	+0.13%	7	133,906	2.7%	104.9	1.0%	18.6x	2.8x	ICB	98,068	2.0%	9.3	69.4x	2.2x
Services & Real Estat	e 1,350	1,371	-21.21	-1.55%	8	53,300	1.1%	299.7	2.9%	NM	1.1x	LHBL	89,077	1.8%	81.9	22.6x	4.6x
Engineering	4,829	4,865	-36.07	-0.74%	42	571,619	11.7%	508.3	5.0%	19.0x	2.1x	BXPHARMA	88,419	1.8%	133.3	16.0x	2.3x
Food & Allied	25,197	25,215	-17.64	-0.07%	20	456,830	9.3%	694.9	6.8%	31.2x	9.2x	BERGERPBL	83,160	1.7%	1.3	26.7x	6.9x
IT	3,390	3,400	-9.14	-0.27%	11	43,536	0.9%	637.3	6.2%	37.3x	3.1x	BRACBANK	77,266	1.6%	77.4	13.5x	1.6x
Textile	1,592	1,609	-16.62	-1.03%	58	165,219	3.4%	628.2	6.1%	35.9x	1.0x	MARICO	73,014	1.5%	7.0	22.1x	31.0x
Paper & Printing	7,488	7,296	+192.12	+2.63%	6	24,861	0.5%	238.8	2.3%	NM	1.8x	BEACONPHAR	55,001	1.1%	23.9	63.7x	10.3x
Tannery	3,212	3,001	+210.59	+7.02%	6	36,573	0.7%	894.9	8.8%	NM	3.6x	ISLAMIBANK	51,520	1.1%	23.3	9.6x	0.8x
Jute	7,784	7,866	-82.51	-1.05%	3	2,115	0.0%	16.7	0.2%	NM	21.3x	DUTCHBANGL	50,663	1.0%	25.3	8.6x	1.4x
Ceramics	676	685	-8.31	-1.21%	5	31,262	0.6%	69.9	0.7%	32.0x	2.0x	SUMITPOWER	42,502	0.9%	16.2	8.0x	1.1x
Miscellaneous	4,830	4,872	-42.58	-0.87%	14	248,407	5.1%	744.6	7.3%	17.7x	2.3x	POWERGRID	40,412	0.8%	97.6	12.2x	0.4x
												UNILEVERCL	37,916	0.8%	36.0	82.8x	28.3x

Top Ten Gainers	Close Price (BDT)	Δ %	Turnover (BDT Mn)	PE	РВ
FORTUNE	103.1	+9.4%	842.5	44.2x	7.0x
AMCL(PRAN)	276.4	+8.5%	51.6	49.5x	3.2x
APEXFOOT	298.5	+8.0%	26.5	32.0x	1.2x
PHARMAID	647.0	+7.5%	167.5	37.5x	6.6x
APEXFOODS	163.5	+7.0%	28.1	87.0x	1.3x
LIBRAINFU	984.0	+6.9%	43.9	NM	0.8x
PRIMEINSUR	69.2	+6.6%	39.8	20.7x	3.7x
RANFOUNDRY	162.0	+5.9%	20.6	43.9x	5.4x
BATASHOE	933.0	+5.9%	7.8	NM	3.7x
LINDEBD	1,628.2	+5.4%	110.7	19.8x	4.3x

Top Ten Losers	Close Price (BDT)	Δ %	Turnover (BDT Mn)	PE	РВ
SHYAMPSUG	85.3	-8.1%	0.8	NM	NM
ZEALBANGLA	123.5	-7.6%	0.9	NM	NM
ONEBANKLTD	14.6	-7.0%	1,249.2	7.4x	0.8x
MEGHNAPET	21.7	-6.9%	0.4	NM	NM
GBBPOWER	33.7	-6.4%	40.7	21.8x	1.6x
ISNLTD	44.9	-6.1%	17.8	NM	17.3x
JUTESPINN	116.7	-5.9%	0.1	NM	NM
FASFIN	7.4	-5.1%	14.0	NM	NM
INTECH	29.2	-4.3%	4.3	NM	2.7x
SIMTEX	16.0	-4.2%	6.5	21.0x	0.7x

Top Twenty Free		% of Total Free	PE	РВ
Float Mcap	Mcap (BDT Mn)	Float Mcap		
SQURPHARMA	125,397	6.8%	11.3x	2.0x
BATBC	92,939	5.1%	25.6x	8.7x
BEXIMCO	91,717	5.0%	13.1x	1.8x
RENATA	68,533	3.7%	27.0x	5.2x
BXPHARMA	61,734	3.4%	16.0x	2.3x
GP	47,882	2.6%	13.2x	11.5x
BRACBANK	41,538	2.3%	13.5x	1.6x
BEACONPHAR	38,499	2.1%	63.7x	10.3x
LHBL	31,462	1.7%	22.6x	4.6x
ISLAMIBANK	25,081	1.4%	9.6x	0.8x
EBL	24,975	1.4%	6.6x	1.1x
OLYMPIC	20,000	1.1%	17.5x	3.4x
ROBI	19,961	1.1%	87.3x	3.0x
CITYBANK	19,484	1.1%	6.5x	0.9x
PUBALIBANK	19,162	1.0%	5.3x	0.7x
IFIC	18,794	1.0%	14.4x	1.0x
NBL	17,331	0.9%	6.9x	0.4x
ALARABANK	16,404	0.9%	10.2x	1.2x
ORIONPHARM	15,789	0.9%	28.4x	1.2x
SUMITPOWER	15,636	0.9%	8.0x	1.1x

NBFI	Sector PE calculation	methodology has bee	n modified to refle	ect positive earnings only.

Most Traded Share	Close Price (BDT)	Δ%	Turnover (BDT Mn)	PE	РВ
ONEBANKLTD	14.6	-7.0%	1,249.2	7.4x	0.8x
FORTUNE	103.1	+9.4%	842.5	44.2x	7.0x
BEXIMCO	150.7	-2.4%	591.5	13.1x	1.8x
GENEXIL	174.9	+1.8%	527.9	51.8x	9.8x
GSPFINANCE	28.2	+0.7%	361.8	15.8x	1.3x
DELTALIFE	191.3	+2.4%	266.9	NM	NM
OLYMPIC	164.9	+1.4%	216.2	17.5x	3.4x
SONALIPAPR	762.9	+5.4%	199.5	99.8x	2.6x
SAIFPOWER	41.6	-4.1%	197.5	23.2x	2.5x
SKICL	80.3	-2.3%	179.2	30.2x	4.4x

Block Trade	Maximum Price (BDT)	Price (BDT)	No. of Trade	Quantity ('000)	Turnover (BDT Mn)
GENEXIL	170.5	163.0	3.0	1,146	187.29
MONNOCERA	106.9	106.9	1.0	1,200	128.28
BRACBANK	54.9	54.9	1.0	1,381	75.80
SONALIPAPR	728.0	670.0	10.0	73	50.83
ENVOYTEX	50.0	50.0	1.0	700	35.00
RDFOOD	52.0	51.0	11.0	352	18.05
LRGLOBMF1	7.1	7.1	2.0	1,290	9.16
POWERGRID	58.8	58.7	2.0	155	9.10
BEXIMCO	162.0	162.0	2.0	50	8.10
FIRSTSBANK	15.1	12.5	2.0	450	6.28



Block Trade	Maximum Price (BDT)	Minimum Price (BDT)	Turnover (BDT Mn)	Quantity ('000)	No. of Trade
GENEXIL	170.5	163.0	187.3	1,146	3
MONNOCERA	106.9	106.9	128.3	1,200	1
BRACBANK	54.9	54.9	75.8	1,381	1
SONALIPAPR	728.0	670.0	50.8	73	10
ENVOYTEX	50.0	50.0	35.0	700	1
RDFOOD	52.0	51.0	18.0	352	11
LRGLOBMF1	7.1	7.1	9.2	1,290	2
POWERGRID	58.8	58.7	9.1	155	2
BEXIMCO	162.0	162.0	8.1	50	2
FIRSTSBANK	15.1	12.5	6.3	450	2
FORTUNE	99.8	92.2	4.2	43	4
NEWLINE	38.9	38.9	3.9	100	1
ONEBANKLTD	17.0	15.6	3.3	211	2
GSPFINANCE	28.0	26.0	3.3	120	2
DBH1STMF	7.9	7.9	3.0	385	1
UNIQUEHRL	55.3	55.3	2.8	50	1
SAIFPOWER	43.5	43.5	2.6	60	1
PHOENIXFIN	28.0	28.0	2.6	92	1
ROBI	38.5	38.5	2.5	65	1
PHARMAID	605.1	605.1	2.3	4	1
NRBCBANK	30.2	30.2	2.1	70	1
BBSCABLES	63.0	63.0	2.0	32	1
Total			582.9		72

DSE Ticker	Right Share	Dividend		Event	Date
		Stock	Cash	Lvent	Date
S. S. Steel Limited	-	8.0%	2.0%	Record Date	15-Dec-21
Bangladesh Services Ltd.	-	0.0%	0.0%	Record Date	19-Dec-21
Eastern Cables Ltd.	-	0.0%	0.0%	Record Date	20-Dec-21
Silco Pharmaceuticals Limited	-	0.0%	10.0%	Record Date	20-Dec-21
Beacon Pharmaceuticals Limited	-	0.0%	15.0%	Record Date	20-Dec-21
Tung Hai Knitting & Dyeing Limited	-	0.0%	0.0%	Record Date	20-Dec-21
Beach Hatchery Ltd.	-	0.0%	1.0%	Record Date	22-Dec-21

Important DSE News BARKAPOWER

Credit Rating Agency of Bangladesh Limited (CRAB) has announced the entity rating (Surveillance) of the Company as "AA1" along with a stable outlook based on audited financial statements up to June 30, 2021, bank liability position as on October 31, 2021, and other relevant quantitative and qualitative information up to the date of rating declaration.

QUASEMIND

Credit Rating Agency of Bangladesh Limited (CRAB) has announced the Entity Rating of the Company as "A1" along with a stable outlook based on audited financial statements up to June 30, 2021; bank liability as of November 30, 2021, and other relevant quantitative and qualitative information up to the date of rating declaration.

BSRMSTEEL

H. Akberali & Co. Limited, one of the Corporate Directors of the Company, has expressed its intention to buy 8,50,000 shares of the Company at prevailing market price (in the Public Market) through Stock Exchange (DSE) within next 30 working days, as per Rule-4 of the BSEC (Substantial Acquisition of shares and Takeovers), Rules, 2018.

DSHGARME

Miss Vidiya Amrit Khan, one of the Directors of the company, has expressed her intention to sell 1,66,505 shares out of her total holding of 11,33,199 shares of the Company at prevailing market price (In the Public Market) through Stock Exchange (DSE) within next 30 working days.

Disclaimer: This report has been prepared by BRAC EPL Stock Brokerage Ltd and is provided for information purposes. It is not, under any circumstances, to be used or considered as an offer to sell, or a solicitation of any offer to buy. Reasonable care has been taken to ensure that the information is not untrue and misleading. BRAC EPL Stock Brokerage Ltd makes no representation or warranty as to the accuracy or completeness of such information. All opinions and estimates included in this report constitute our judgment as of this date and are subject to change without notice.