

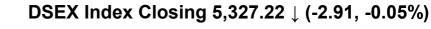
The market closed in red today. The benchmark index DSEX (-0.05%) lost 2.91 points and closed at 5,327.22. The blue-chip index DS30 (-0.19%), the Shariah-based index DSES (-0.31%), and the large-cap index CDSET (-0.02%) closed at 2,020.90, 1,217.69, and 1,133.53 points, respectively. All the large-cap sectors posted negative performance today except Bank (+0.32%), and Engineering (+0.45%). Food & Allied experienced the highest loss of 0.50% followed by Telecommunication (-0.27%), Pharmaceutical (-0.26%), Fuel & Power (-0.07%), and NBFI (-0.07%), respectively. Block trades contributed 4.5% of the overall market turnover. Bangladesh Export Import Company Ltd. (+2.2%) was the most traded share with a turnover of BDT 612 million.

| Index | Closing | Opening | Point ∆ | %Δ | YTD %∆ |
|-------|----------|----------|---------|--------|--------|
| DSEX | 5,327.22 | 5,330.12 | -2.91 | -0.05% | -1.4% |
| DS30 | 2,020.90 | 2,024.67 | -3.76 | -0.19% | +2.9% |
| DSES | 1,217.69 | 1,221.54 | -3.85 | -0.31% | -2.0% |
| CDSE1 | 1,133.53 | 1,133.78 | -0.25 | -0.02% | +0.9% |

| | Advanced | Declined | Unchanged | Total |
|------------------------|--------------|----------|-----------|-------|
| All Category | 129 | 83 | 132 | 344 |
| A Category (Equity | /) 94 | 65 | 93 | 252 |
| B Category (Equity | y) 16 | 9 | 29 | 54 |
| N Category (Equity | y) 7 | 1 | 1 | 9 |
| Z Category (Equity | /) 12 | 8 | 9 | 29 |
| Mutual Funds | 12 | 7 | 18 | 37 |
| Corporate Bonds | 1 | 0 | 1 | 2 |

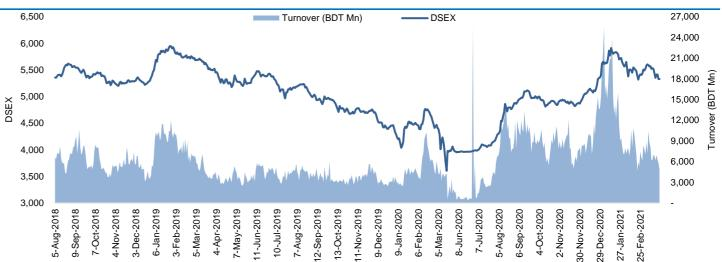
| | Today | Last Day | Daily %∆ |
|--------------|---|---|---|
| Mn BDT | 4,633,946 | 4,635,155 | -0.0% |
| Mn USD | 54,543 | 54,557 | -0.076 |
| Mn BDT | 4,882 | 5,804 | -15.9% |
| Mn USD | 57 | 68 | -13.970 |
| Mn Shares | 127 | 153 | -16.7% |
| No. of Trade | | 127,078 | -18.9% |
| | Mn USD Mn BDT Mn USD Mn Shares | Mn BDT 4,633,946 Mn USD 54,543 Mn BDT 4,882 Mn USD 57 Mn Shares 127 | Mn BDT 4,633,946 4,635,155 Mn USD 54,543 54,557 Mn BDT 4,882 5,804 Mn USD 57 68 Mn Shares 127 153 |

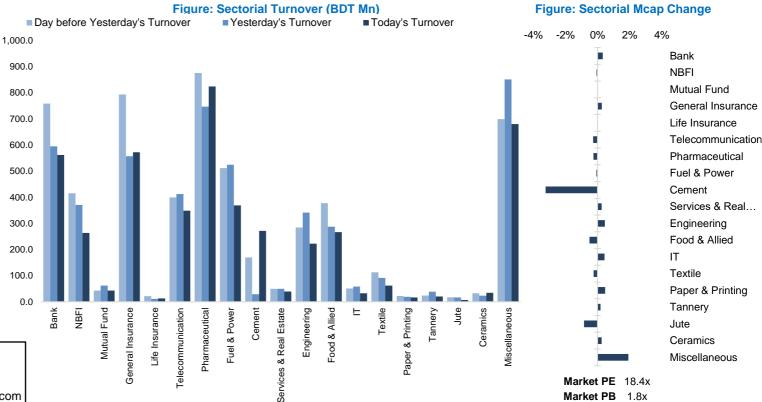
| Md. Rafiqul Islam | Md Mahirul Quddus |
|---------------------------|-----------------------------|
| Research Associate | Research Associate |
| (880) 1708805229 | (880) 1709636546 |
| mrafigulislam@bracepl.com | mmahirul.guddus@bracepl.com |



Market closed in red

Thursday, March 25, 2021





Market PB 1.8x



Daily Market Update

| Sector Index Closing | | Opening | Points Δ | %Δ | No. of | Mcap (BDT | % of Total | Turnover | % of Total | PE | PB | Top Twenty | Мсар | % of Total | Turnover PE | DE | PB |
|----------------------|----------|---------|----------|--------|-----------|-----------|------------|----------|------------|-------|-------|------------|----------|------------|-------------|-------|-------|
| Sector muex | closing | opening | Foints A | /04 | Companies | Mn) | Мсар | (BDT Mn) | Turnover | FE | гD | Market Cap | (BDT Mn) | Мсар | (BDT Mn) | ΓĽ | го |
| Bank | 1,313 | 1,309 | +4.23 | +0.32% | 31 | 567,383 | 14.0% | 561.2 | 12.1% | 7.3x | 0.7x | GP | 455,996 | 11.2% | 40.9 | 12.8x | 10.8x |
| NBFI | 1,728 | 1,729 | -1.15 | -0.07% | 23 | 169,736 | 4.2% | 263.0 | 5.7% | 50.9x | 2.8x | WALTONHIL | 365,574 | 9.0% | 54.5 | 47.8x | 6.9x |
| Mutual Fund | 784 | 784 | +0.21 | +0.03% | 37 | 35,393 | 0.9% | 42.5 | 0.9% | NM | 0.7x | BATBC | 292,788 | 7.2% | 130.2 | 26.9x | 2.9x |
| General Insurance | 3,191 | 3,182 | +8.48 | +0.27% | 37 | 81,946 | 2.0% | 571.7 | 12.3% | 16.7x | 1.6x | ROBI | 232,040 | 5.7% | 270.7 | NM | 3.5x |
| Life Insurance | 1,978 | 1,978 | -0.27 | -0.01% | 12 | 54,069 | 1.3% | 12.6 | 0.3% | NM | NM | SQURPHARMA | 177,645 | 4.4% | 248.0 | 12.5x | 2.2x |
| Telecommunication | 6,091 | 6,108 | -16.68 | -0.27% | 3 | 715,658 | 17.6% | 348.4 | 7.5% | 19.4x | 6.2x | UPGDCL | 156,112 | 3.8% | 35.2 | 19.3x | 5.6x |
| Pharmaceutical | 3,257 | 3,266 | -8.39 | -0.26% | 31 | 593,491 | 14.6% | 823.3 | 17.7% | 20.5x | 2.5x | RENATA | 114,424 | 2.8% | 13.5 | 25.9x | 5.0x |
| Fuel & Power | 1,636 | 1,637 | -1.21 | -0.07% | 22 | 437,456 | 10.8% | 368.6 | 7.9% | 12.8x | 1.4x | BXPHARMA | 83,066 | 2.0% | 409.3 | 20.8x | 2.3x |
| Cement | 1,573 | 1,625 | -52.68 | -3.24% | 7 | 92,338 | 2.3% | 271.0 | 5.8% | 24.7x | 2.2x | BERGERPBL | 81,389 | 2.0% | 31.5 | 32.9x | 8.3x |
| Services & Real Esta | te 1,068 | 1,065 | +2.71 | +0.25% | 8 | 41,476 | 1.0% | 39.3 | 0.8% | NM | 0.9x | ICB | 71,637 | 1.8% | 3.6 | 26.5x | 1.6x |
| Engineering | 4,337 | 4,318 | +19.63 | +0.45% | 42 | 529,442 | 13.0% | 222.3 | 4.8% | 33.0x | 2.6x | MARICO | 65,832 | 1.6% | 12.9 | 21.9x | 39.2x |
| Food & Allied | 21,232 | 21,340 | -107.50 | -0.50% | 20 | 384,170 | 9.5% | 266.5 | 5.7% | 34.9x | 3.4x | BEXIMCO | 64,059 | 1.6% | 611.9 | NM | 1.1x |
| IT | 2,061 | 2,052 | +8.96 | +0.44% | 11 | 24,467 | 0.6% | 32.3 | 0.7% | 24.4x | 1.8x | LHBL | 58,765 | 1.4% | 258.2 | 24.9x | 3.4x |
| Textile | 1,006 | 1,008 | -2.41 | -0.24% | 56 | 104,945 | 2.6% | 61.7 | 1.3% | NM | 0.7x | BRACBANK | 53,433 | 1.3% | 59.8 | 12.6x | 1.2x |
| Paper & Printing | 5,241 | 5,216 | +24.68 | +0.47% | 4 | 14,762 | 0.4% | 16.7 | 0.4% | 58.6x | 1.0x | SUMITPOWER | 46,239 | 1.1% | 79.2 | 8.4x | 1.3x |
| Tannery | 1,662 | 1,659 | +3.08 | +0.19% | 6 | 18,141 | 0.4% | 20.2 | 0.4% | NM | 1.7x | ISLAMIBANK | 45,080 | 1.1% | 12.3 | 8.0x | 0.7x |
| Jute | 8,912 | 8,988 | -75.97 | -0.85% | 3 | 2,198 | 0.1% | 6.6 | 0.1% | NM | 14.1x | DUTCHBANGL | 36,465 | 0.9% | 14.4 | 6.6x | 1.1x |
| Ceramics | 441 | 440 | +1.13 | +0.26% | 5 | 22,379 | 0.6% | 34.0 | 0.7% | 56.7x | 1.5x | OLYMPIC | 34,070 | 0.8% | 6.7 | 16.6x | 4.1x |
| Miscellaneous | 3,420 | 3,355 | +64.63 | +1.93% | 13 | 168,978 | 4.2% | 679.6 | 14.6% | 51.5x | 1.8x | UNILEVERCL | 33,996 | 0.8% | 3.9 | 64.2x | 22.9x |
| | | | | | | | | | | | | TITASGAS | 31,556 | 0.8% | 3.9 | 9.2x | 0.5x |

| Top Ten Gainers | Close Price | Δ% | Turnover | PE | РВ | Top Twenty Free | Free Float | % of Total Free | PE | PB | Most Traded | Close Price | ٦ 🖓 | urnover | PE | PB |
|-----------------|-------------|------------|----------|-------|-------|------------------------|---------------|-----------------|-------|-------|-------------|-------------|----------------|---------|--------|------------|
| Top Ten Gamers | (BDT) | Δ /0 | (BDT Mn) | FE | гD | Float Mcap | Mcap (BDT Mn) | Float Mcap | FE | го | Share | (BDT) | Δ <i>1</i> ο (| BDT Mn) | FE | г о |
| NRBCBANK | 12.5 | +7.8% | 115.1 | 3.8x | 0.8x | SQURPHARMA | 116,233 | 8.2% | 12.5x | 2.2x | BEXIMCO | 73.1 | +2.2% | 611.9 | NM | 1.1x |
| GBBPOWER | 27.8 | +6.9% | 63.0 | 20.5x | 1.4x | BATBC | 77,442 | 5.5% | 26.9x | 2.9x | BXPHARMA | 186.2 | +1.9% | 409.3 | 20.8x | 2.3x |
| MEGHNAPET | 10.4 | +6.1% | 0.0 | NM | NM | BXPHARMA | 57,997 | 4.1% | 20.8x | 2.3x | ROBI | 44.3 | +0.2% | 270.7 | NM | 3.5x |
| EGEN | 28.7 | +5.5% | 15.1 | 28.0x | 1.4x | RENATA | 55,862 | 4.0% | 25.9x | 5.0x | LHBL | 50.6 | -5.1% | 258.2 | 24.9x | 3.4x |
| IMAMBUTTON | 20.4 | +5.2% | 0.0 | NM | 4.2x | GP | 45,600 | 3.2% | 12.8x | 10.8x | SQURPHARMA | 200.4 | -1.6% | 248.0 | 12.5x | 2.2x |
| BNICL | 69.1 | +4.9% | 15.9 | 21.9x | 3.5x | BEXIMCO | 44,489 | 3.2% | NM | 1.1x | REPUBLIC | 47.2 | -4.8% | 229.0 | 21.1x | 3.1x |
| SHYAMPSUG | 46.5 | +4.5% | 0.4 | NM | NM | BRACBANK | 28,723 | 2.0% | 12.6x | 1.2x | LANKABAFIN | 28.2 | -2.1% | 201.0 | 21.4x | 1.6x |
| SAVAREFR | 173.7 | +4.3% | 0.2 | NM | 71.5x | ROBI | 23,088 | 1.6% | NM | 3.5x | BATBC | 542.2 | -0.8% | 130.2 | 26.9x | 2.9x |
| NITOLINS | 48.8 | +3.8% | 61.2 | 8.4x | 1.8x | ISLAMIBANK | 21,945 | 1.6% | 8.0x | 0.7x | NRBCBANK | 12.5 | +7.8% | 115.1 | 3.8x | 0.8x |
| TAUFIKA | 22.1 | +3.8% | 25.9 | 30.3x | 1.8x | EBL | 20,972 | 1.5% | 6.5x | 1.1x | PREMIERBAN | 13.6 | +2.3% | 91.4 | 6.4x | 0.6x |
| | | | | | | LHBL | 20,756 | 1.5% | 24.9x | 3.4x | | | | | | |
| Top Ten Losers | Close Price | Δ % | Turnover | PE | РВ | OLYMPIC | 20,667 | 1.5% | 16.6x | 4.1x | Block Trade | Maximum | Minimum | Turnove | Quanti | ty No. |
| • | (BDT) | Δ70 | (BDT Mn) | | | BEACONPHAR | 17,608 | 1.2% | 41.7x | 5.3x | Blook Hade | Price (BDT) | Price (BDT | , , | | of |
| FIRSTFIN | 6.4 | -7.2% | 1.4 | 5.5x | 0.7x | CITYBANK | 17,533 | 1.2% | 6.0x | 0.9x | ACFL | 31.3 | 28.0 | 2.3 | 74 | 4 |
| ACFL | 29.0 | -7.1% | 7.6 | 19.8x | 0.7x | SUMITPOWER | 17,011 | 1.2% | 8.4x | 1.3x | ASIAINS | 93.6 | 93.6 | 2.8 | 30 | 1 |
| LHBL | 50.6 | -5.1% | 258.2 | 24.9x | 3.4x | PUBALIBANK | 16,908 | 1.2% | 10.4x | 0.7x | BARKAPOWER | 25.0 | 25.0 | 5.0 | 200 | 1 |
| REPUBLIC | 47.2 | -4.8% | 229.0 | 21.1x | 3.1x | UPGDCL | 15,611 | 1.1% | 19.3x | 5.6x | BNICL | 68.0 | 62.7 | 27.1 | 413 | 3 |
| CNATEX | 2.0 | -4.8% | 1.2 | NM | 0.1x | NBL | 15,448 | 1.1% | 6.2x | 0.4x | CITYBANK | 26.9 | 26.8 | 2.1 | 80 | 2 |
| JUTESPINN | 96.0 | -4.0% | 0.2 | NM | NM | ALARABANK | 13,619 | 1.0% | 6.5x | 1.0x | DBH | 88.5 | 83.5 | 3.1 | 37 | 3 |
| GENNEXT | 3.1 | -3.1% | 2.4 | NM | 0.3x | IFIC | 12,171 | 0.9% | 10.3x | 0.7x | EASTERNINS | 98.0 | 95.0 | 37.7 | 392 | 3 |
| POPULAR1MF | 4.5 | -2.2% | 1.4 | NM | 0.5x | | | | | | FUWANGFOOD | 13.7 | 13.7 | 2.0 | 145 | 1 |
| FBFIF | 4.5 | -2.2% | 4.2 | NM | 0.5x | | | | | | GENEXIL | 52.3 | 50.1 | 7.3 | 140 | 4 |
| ISLAMIINS | 37.5 | -2.1% | 7.2 | 20.3x | 2.4x | | | | | | GHAIL | 15.1 | 15.1 | 1.0 | 67 | 2 |



| Block Trade | Maximum Price (BDT) | Minimum Price (BDT) | Turnover (BDT Mn) | Quantity ('000) | No. of Trade |
|-------------|------------------------|------------------------|----------------------|--------------------|-----------------|
| GP | 338.0 | 338.0 | 18.3 | 54 | 2 |
| IBP | 19.1 | 19.1 | 0.5 | 28 | 1 |
| KOHINOOR | 432.0 | 431.5 | 6.7 | 16 | 8 |
| LANKABAFIN | 29.8 | 29.8 | 2.5 | 85 | 1 |
| NAHEEACP | 48.0 | 48.0 | 0.5 | 11 | 1 |
| PARAMOUNT | 117.0 | 117.0 | 10.8 | 92 | 1 |
| PROVATIINS | 90.0 | 70.0 | 27.6 | 380 | 6 |
| SQURPHARMA | 201.2 | 201.2 | 10.1 | 50 | 1 |
| UPGDCL | 272.4 | 272.4 | 54.5 | 200 | 1 |
| Total | | | 221.9 | | 46 |

Important DSE News

JAMUNABANK

The Board of Directors has recommended 17.50% cash dividend for the year ended on December 31, 2020. Date of AGM: 31.05.2021, Time: 11:00 AM, Venue: Hybrid system: physical presence and by using digital platform, web link for joining digital platform will be notified later on. Record date: 20.04.2021. The Company has also reported Consolidated EPS of Tk. 3.54, Consolidated NAV per share of Tk. 32.06 and Consolidated NOCFPS of Tk. 14.98 for the year ended on December 31, 2020 as against Tk. 3.38, Tk. 22.77 and Tk. 7.93 respectively for the same period of the previous year.

ACFL

The Board of Directors has recommended 10% cash dividend for general shareholders (excluding Sponsors & Directors) for the year ended on June 30, 2020. Date of AGM: 02.05.2021, Time: 11:00 AM, Venue: Digital Platform. Record Date: 18.04.2021. The Company has also reported EPS of Tk. 0.48, NAV per share of Tk. 39.68 and NOCFPS of Tk. 0.21 for the year ended on June 30, 2020 as against Tk. 2.03, Tk. 39.49 and Tk. 4.39 respectively for the same period of the previous year.

NHFIL

The Board of Directors has recommended 15% cash dividend for the year ended on December 31, 2020. Date of AGM: 18.05.2021, Time: 12:00 noon, Venue: Hybrid system: place for physical presence and web link for joining digital platform will be notified later on. Record Date: 18.04.2021. The Company has also reported EPS of Tk. 2.75, NAV per share of Tk. 17.91and NOCFPS of Tk. 5.06 for the year ended on December 31, 2020 as against Tk. 2.02, Tk. 16.17 and Tk. (30.04) respectively for the same period of the previous year. Reason for significant deviation on NOCFPS arise due to improvement of cash inflow from loans and deposits from banks and other customers. Cash inflow from Loans and deposits from banks and other customers increased significantly for the year ended 2020 compare to the year ended 2019.

PROVATIINS

The Board of Directors has recommended 17% stock dividend for the year ended on December 31, 2020. Date of AGM: 30.05.2021, Time: 11:00 AM, Venue: Hybrid system. Record Date: 19.04.2021. The Company has also reported EPS of Tk. 3.10, NAV per share of Tk. 21.11 and NOCFPS of Tk. 10.72 for the year ended on December 31, 2020 as against Tk. 2.38, Tk. 18.94 and Tk. 5.48 respectively for the same period of the previous year. The Company also informed that i) As per Schedule-1, Section 21 of the Insurance Act 2010, every Non-life Insurance should have forty crore of Paid-up Capital. At present the Company paid-up Capital is Tk. 29,70,25,040.00 only. So, The Company has declared 17% stock dividend for this year. ii) The bonus share is not declared from capital reserve or revaluation reserve or any kinds other than accumulate profit.

CNW

Trading of the shares of Desh General Insurance Company Limited will commence at DSE from March 29, 2021 under 'N' category. DSE Trading Code for Desh General Insurance Company Limited is "DGIC" and DSE Company Code is 25750.

Upcoming Corporate Events

| DSE Ticker | Right Share | Divi | dend | Event | Date | | | | |
|------------|-------------|-------|-------|-------------|-----------|--|--|--|--|
| DSE TICKEI | Right Share | Stock | Cash | Event | | | | | |
| DUTCHBANGL | - | 15.0% | 15.0% | Record Date | 28-Mar-21 | | | | |
| VAMLRBBF | - | 0.0% | 1.6% | Record Date | 28-Mar-21 | | | | |
| PARAMOUNT | - | 20.0% | 0.0% | Record Date | 01-Apr-21 | | | | |
| RELIANCINS | - | 0.0% | 25.0% | Record Date | 04-Apr-21 | | | | |
| SHAHJABANK | - | 5.0% | 7.0% | Record Date | 04-Apr-21 | | | | |
| UNITEDINS | - | 0.0% | 11.0% | Record Date | 04-Apr-21 | | | | |
| LANKABAFIN | - | 0.0% | 12.0% | Record Date | 05-Apr-21 | | | | |
| MERCANBANK | - | 5.0% | 10.0% | Record Date | 05-Apr-21 | | | | |
| AGRANINS | - | 5.0% | 5.0% | Record Date | 06-Apr-21 | | | | |

Disclaimer: This report has been prepared by BRAC EPL Stock Brokerage Ltd and is provided for information purposes. It is not, under any circumstances, to be used or considered as an offer to sell, or a solicitation of any offer to buy. Reasonable care has been taken to ensure that the information is not untrue and misleading. BRAC EPL Stock Brokerage Ltd makes no representation or warranty as to the accuracy or completeness of such information. All opinions and estimates included in this report constitute our judgment as of this date and are subject to change without notice.