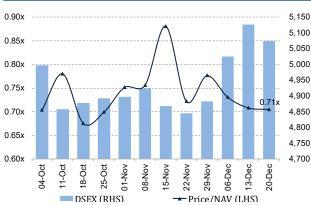


Weekly Report on Mutual Funds

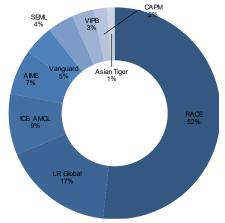
December 20, 2020

Chart 1 - Change in weighted average Price to NAV ratio of the sector in the last two months:



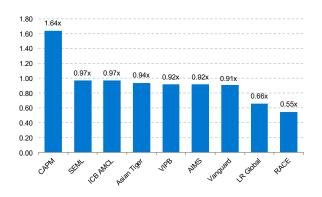
Source: BRAC EPL Research and DSE, December 2020

Chart 2 - Market share (AUM) of the fund managers:



Source: BRAC EPL Research and DSE, December 2020

Chart 3 - Price/NAV of the fund managers:



Source: BRAC EPL Research and DSE, December 2020

The fund managers have reported NAV of the closed-ended mutual funds for the week ending on December 17, 2020. Based on the recently reported NAV and today's (December 20, 2020) close prices, the sectoral Price to NAV stood at 0.71x, similar to last week's Price to NAV of 0.71x. On average, price of the mutual funds increased by 0.10% and NAV of mutual funds increased by 0.57% from previous week against a positive 0.26% WoW change in DSEX. Among all the asset managers, ICB AMCL performed best in terms of NAV return of its funds, gaining 1.62% during the week.

Among the 37 mutual funds, 28 of them were trading at discount. Market capitalization of 37 funds stood at BDT 41.3 billion (USD 503.7 million), while the Asset Under Management (AUM) of the sector stood at BDT 58.6 billion (USD 714.5 million). RACE holds the highest market share of 51.8% with 10 funds and AUM of BDT 30.3 billion. The fund manager has the lowest Price/NAV ratio of 0.55x, while LR Global stood at the second lowest Price/NAV ratio of 0.66x. The average daily turnover of the sector stood at BDT 312.3 million in the last trading week, which was 24.4% lower than the previous week's turnover value.

Table 1 - Funds traded with highest discount (top five)

Fund Name	Fund	Discount	Price/ NAV	Price (BDT)
First Bangladesh Fixed Income Fund	RACE	48.2%	0.52x	5.40
Popular Life First M.F.	RACE	47.4%	0.53x	5.50
PHP First M.F.	RACE	46.4%	0.54x	5.60
EBL NRB M.F.	RACE	46.1%	0.54x	5.70
First Janata Bank M.F.	RACE	45.0%	0.55x	5.80

Source: BRAC EPL Research and DSE, December 2020

Table 2 - Funds traded with highest premium (top five)

Fund Name	Fund	Premium	Price/	Price
runu Name	Manager	Premium	NAV	(BDT)
CAPM IBBL Islamic Mutual Fund	CAPM	114.1%	2.14x	22.50
Prime Finance First M.F.	ICB AMCL	88.7%	1.89x	19.70
ICB AMCL Second M.F.	ICB AMCL	10.7%	1.11x	8.50
ICB Employees Provident M.F. 1:	ICB AMCL	8.5%	1.08x	7.30
Phoenix Finance 1st M.F.	ICB AMCL	5.9%	1.06x	7.40

Source: BRAC EPL Research and DSE, December 2020

Table 3 - Top five funds based on last four weeks NAV return*

Fund Name	Fund Manager	Excess Return	Price/ NAV	Price (BDT)
ICB Employees Provident MF 1: Scheme 1	ICB AMCL	0.8%	1.08x	7.30
ICB AMCL Third NRB Mutual Fund	ICB AMCL	0.5%	0.90x	6.20
ICB AMCL Second Mutual Fund Prime Finance First Mutual Fund	ICB AMCL ICB AMCL	0.3% 0.0%	1.11x 1.89x	8.50 19.70
Vanguard AML Rupali Bank Bal- anced Fund	Vanguard	-0.4%	1.01x	9.90

Source: BRAC EPL Research and DSE, December 2020

Table 4 - Top five funds based on YTD NAV return

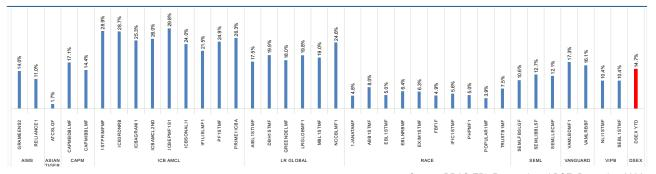
•				
Fund Name	Fund Manager	NAV YTD	Price/ NAV	Price (BDT)
ICB Employees Provident MF 1: Scheme 1	ICB AMCL	29.8%	1.08x	7.30
Prime Finance First Mutual Fund	ICB AMCL	28.9%	1.89x	19.70
ICB AMCL Third NRB Mutual	ICB AMCL	28.7%	0.90x	6.20
Prime Bank 1st ICB AMCL Mutual	ICB AMCL	26.3%	0.88x	6.70
ICB AMCL Second Mutual Fund	ICB AMCL	26.0%	1.11x	8.50

Source: BRAC EPL Research and DSE, December 2020

^{*} Calculated on the basis of total NAV reported in DSE



Chart 4 - YTD NAV Return of Mutual Funds:



Source: BRAC EPL Research and DSE, December 2020

Table 5 - Mutual Fund Sector Matrix

DSE Ticker	Year End	Price/ NAV		Latest NAV/ unit	Market Share	Total NAV	Weekly NAV Return	Weekly Price Return	YTD NAV***	Redemption Year	ADTV Last Week (BDT MM)	Dividend Yield**
AIMS												
RELIANCE1	Jun	1.02x	12.80	12.50	1.9%	756.1	2.0%	0.8%	11.0%	Jul-21	9.8	0.0%
GRAMEENS2	Jun	0.89x	16.00	17.96	7.1%	3,275.3	0.8%	0.0%	14.0%	Sep-18	21.1	5.1%
Asian Tiger												
ATCSLGF	Jun	0.94x	10.30	10.97	1.5%	677.8	0.3%	-1.9%	1.7%	Mar-25	12.2	0.0%
CAPM												
CAPMBDBLMF	Jun	0.96x	9.80	10.23	1.2%	512.8	1.8%	4.3%	17.1%	Jan-27	4.8	0.0%
CAPMIBBLMF	Jun	2.14x	22.50	10.51	3.6%	702.5	1.2%	13.1%	14.4%	Mar-28	13.2	0.0%
ICB AMCL												
ICBEPMF1S1	Jun	1.08x	7.30	6.73	1.3%	505.0	0.2%	0.0%	29.8%	Jan-30	6.4	6.8%
1STPRIMFMF	Dec	1.89x	19.70	10.44	1.0%	208.8	1.3%	1.0%	28.9%	Mar-29	13.5	4.2%
ICBAMCL2ND	Jun	1.11x	8.50	7.68	1.0%	383.9	1.0%	0.0%	26.0%	Oct-29	4.1	6.0%
PRIME1ICBA	Jun	0.88x	6.70	7.63	1.6%	763.2	1.9%	0.0%	26.3%	Jan-30	2.7	6.9%
ICB3RDNRB	Jun	0.90x	6.20	6.92	1.5%	691.7	1.4%	0.0%	28.7%	May-30	6.1	7.1%
PF1STMF	Jun	1.06x	7.40	6.99	1.1%	419.5	1.0%	0.0%	24.9%	May-30	10.2	6.0%
IFILISLMF1	Jun	0.86x	6.50	7.59	1.6%	758.7	0.7%	-1.5%	21.5%	Nov-20	2.1	5.9%
ICBSONALI1	Jun	0.97x	8.10	8.38	2.0%	838.2	1.2%	-2.4%	24.0%	Jun-23	2.0	6.0%
ICBAGRANI1	Jun	0.81x	7.50	9.24	1.8%	907.1	1.0%	0.0%	25.3%	Aug-27	4.8	6.3%
LR Global										Ü		
DBH1STMF	Jun	0.63x	6.90	10.95	2.0%	1,314.0	0.1%	0.0%	19.9%	Feb-30	4.7	9.3%
GREENDELMF	Jun	0.65x	7.00	10.77	2.5%	1,615.5		-4.1%	18.0%	Sep-30	9.0	10.3%
AIBL1STIMF	Mar	0.74x	8.20	11.08	2.0%	1,108.4		0.0%	17.5%	Jan-31	2.4	9.8%
MBL1STMF	Mar	0.68x	7.50	11.09	1.8%	1,109.0		0.0%	19.0%	Feb-31	7.3	10.8%
LRGLOBMF1	Sep	0.61x	6.80	11.13	5.1%	3,462.0		-2.9%	19.8%	Sep-31	4.0	6.1%
NCCBLMF1	Dec	0.74x	8.60	11.61	2.3%	1,259.8		1.2%	24.6%	May-32	6.7	8.0%
RACE					2.070	.,_00.0	0.070	,	2	, 0_	0. .	0.075
EBL1STMF	Jun	0.65x	6.80	10.44	2.4%	1,511.2	0.5%	-1.4%	5.0%	Aug-29	4.7	0.0%
TRUSTB1MF	Jun	0.57x	6.10	10.74	4.5%	3,261.9		-1.6%	7.5%	Jan-30	18.7	0.0%
IFIC1STMF	Jun	0.56x	5.80	10.41	2.6%	1.896.2		0.0%	5.6%	Mar-30	6.1	0.0%
1JANATAMF	Jun	0.55x	5.80	10.55	4.1%	3,059.7		-1.7%	4.8%	Sep-30	9.0	0.0%
POPULAR1MF	Jun	0.53x	5.50	10.45	4.0%	3,126.8		1.9%	3.9%	Oct-30	8.5	0.0%
PHPMF1	Jun	0.54x	5.60	10.45	3.8%	2,945.9		-1.8%	5.0%	Nov-30	7.1	0.0%
EBLNRBMF	Jun	0.54x	5.70	10.57	3.1%	2,371.5		-1.7%	6.4%	May-31	5.4	0.0%
ABB1STMF	Jun	0.56x	6.00	10.74	3.5%	2,567.8		-1.6%	8.0%	Jan-32	16.8	0.0%
FBFIF	Jun	0.52x	5.40	10.43		8,094.9		0.0%	4.9%	Feb-32	22.0	0.0%
EXIM1STMF	Jun	0.64x	6.70	10.44	2.3%	1,495.6		0.0%	6.3%	Jun-33	9.5	0.0%
SEML	oun	0.01%	0.70	10.44	2.070	1,400.0	0.070	0.070	0.070	0411 00	0.0	0.070
SEMLLECMF	Jun	1.01x	10.40	10.33	1.3%	516.4	-0.7%	-1.0%	12.1%	Oct-25	16.0	0.0%
SEMLIBBLSF	Jun	1.01x	10.50	10.34	2.5%	1.033.6		1.9%	12.7%	Feb-27	9.6	0.0%
SEMLFBSLGF	Jun	0.89x	9.80	11.01	1.7%	803.0	0.0%	1.0%	10.6%	Mar-29	10.5	2.3%
Vanguard	Juli	0.038	9.00	11.01	1.7 70	505.0	0.070	1.0 /0	10.070	iviai-23	10.5	2.0/0
VAMLBDMF1	Sept	0.79x	8.60	10.92	2.2%	1,139.4	0.0%	-2.3%	17.3%	Oct-25	3.9	0.0%
VAMLRBBF	Dec	1.01x	9.90	9.85	3.8%	1,139.4		-2.3% 3.1%	16.1%	Dec-26	3.9 2.9	0.0%
VAWLKDDF	Dec	1.01%	5.50	5.00	J.O 70	1,505.5	U. 170	J. 170	10.170	De0-20	۷.9	0.070
SEBL1STMF	Jun	0.90x	11.40	12.64	2.8%	1 261 1	1.7%	4.6%	10.4%	May 21	4.8	3.0%
NLI1STMF	Jun	0.90x 0.94x	12.60	13.34	2.6% 1.5%	1,261.1 671.2	1.7%	4.6% -0.8%	10.4%	May-21 Feb-22	4.6 9.9	3.0% 4.5%
INCHIOTIVII	Juli	U.34X	12.00	13.34	1.5/0	011.2	1.070	-0.0 /0	10.4 /0	1 60-22	ອ.ອ	4.5/0

Figures in BDT

Source: BRAC EPL Research and DSE, December 2020

The table above lists fund managers on alphabetical order.

^{*}NAVs of ICB AMCL funds were updated on December 15, 2020; NAVs of all other funds were updated on December 17, 2020.
**Dividend Yield is based on latest declarations and price on record date.
***YTD NAV is calculated on the basis of calendar year (from Dec 29, 2019).



IMPORTANT DISCLOSURES

Analyst Certification: Each research analyst and research associate who authored this document and whose name appears herein certifies that the recommendations and opinions expressed in the research report accurately reflect their personal views about any and all of the securities or issuers discussed therein that are within the coverage universe.

Disclaimer: Estimates and projections herein are our own and are based on assumptions that we believe to be reasonable. Information presented herein, while obtained from sources we believe to be reliable, is not guaranteed either as to accuracy or completeness. Neither the information nor any opinion expressed herein constitutes a solicitation of the purchase or sale of any security. As it acts for public companies from time to time, BRAC-EPL may have a relationship with the above mentioned company(s). This report is intended for distribution in only those jurisdictions in which BRAC-EPL is registered and any distribution outside those jurisdictions is strictly prohibited.

Compensation of Analysts: The compensation of research analysts is intended to reflect the value of the services they provide to the clients of BRAC-EPL. As with most other employees, the compensation of research analysts is impacted by the overall profitability of the firm, which may include revenues from corporate finance activities of the firm's Corporate Finance department. However, Research analysts' compensation is not directly related to specific corporate finance transaction.

General Risk Factors: BRAC-EPL will conduct a comprehensive risk assessment for each company under coverage at the time of initiating research coverage and also revisit this assessment when subsequent update reports are published or material company events occur. Following are some general risks that can impact future operational and financial performance: (1) Industry fundamentals with respect to customer demand or product / service pricing could change expected revenues and earnings; (2) Issues relating to major competitors or market shares or new product expectations could change investor attitudes; (3) Unforeseen developments with respect to the management, financial condition or accounting policies alter the prospective valuation; or (4) Interest rates, currency or major segments of the economy could alter investor confidence and investment prospects.

BRAC EPL Stock Brokerage Limited

Research

Ayaz Mahmud, CFA	Head of Research	ayaz.mahmud@bracepl.com	01708 805 221
Sadman Sakib	Research Associate	sadman.sakib@bracepl.com	01730 727 939
Md. Rafiqul Islam	Research Associate	mrafiqulislam@bracepl.com	01708 805 229
Md. Mahirul Quddus	Research Associate	mmahirul.quddus@bracepl.com	01709 636 546

International Trade and Sales

Ahsanur Rahman Bappi CEO (Acting) bappi@bracepl.com 01730 357 991

BRAC EPL Research www.bracepl.com

Symphony, Plot No.: S.E.(F) – 9(3rd Floor), Road No.: 142

Gulshan Avenue, Dhaka – 1212 Phone: + (880)-2-9852446-50 Fax: + (880)-2-9852451-52 E-Mail: research@bracepl.com