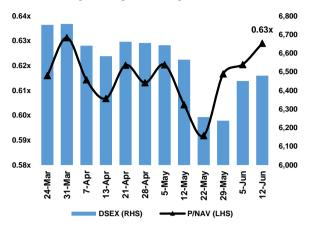


# Weekly Report on Mutual Funds

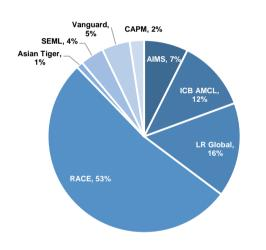
# June 12, 2022

Chart 1 - Change in weighted average Price to NAV ratio of



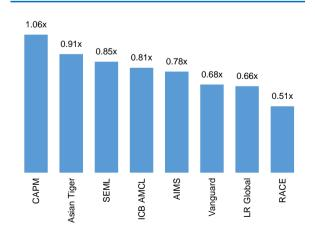
Source: BRAC EPL Research and DSE June 12, 2022

#### Chart 2 - Market share (AUM) of the fund managers



Source: BRAC EPL Research and DSE June 12, 2022

#### Chart 3 - Price/NAV of the fund managers



Source: BRAC EPL Research and DSE June 12, 2022 \*Calculated on the basis of total NAV reported in DSE

#### Table 1 - Funds traded with highest discount (top five)

Fund Name	Fund Manager	Traded with Discount	P/NAV	Price (BDT)
First Bangladesh Fixed Income Fund	RACE	53.6%	0.46x	5.30
Popular Life First M.F.	RACE	51.9%	0.48x	5.30
AB Bank 1st M.F.	RACE	51.1%	0.49x	5.50
PHP First M.F.	RACE	50.9%	0.49x	5.40
IFIC Bank 1st M.F.	RACE	50.8%	0.49x	5.40

The fund managers have reported NAV of the closed-ended mutual funds for the week ending on June 09, 2022. Based on the recently reported NAV and today's

(June 12, 2022) close prices, the sectoral Price to NAV stood at 0.63x, higher than

last week's Price to NAV of 0.62x. On average, price of the mutual funds increased

by 1.58% and NAV of mutual funds increased by 0.52% from previous week against

a positive 0.45% WoW change in DSEX. Among all the asset managers, ICB AMCL

performed the best in terms of NAV return of its funds, gaining 1.48% during the

week. Among the 35 mutual funds, 32 of them were trading at discount. Market capitalization of 35 funds stood at BDT 38.8 billion (USD 421.8 million), while the

Asset Under Management (AUM) of the sector stood at BDT 61.7 billion (USD

670.5 million). RACE holds the highest market share of 52.5% with 10 funds and

AUM of BDT 32.4 billion. The fund manager has the lowest Price/NAV ratio of 0.51x, while LR Global stood at the second lowest Price/NAV ratio of 0.66x. The

average daily turnover of the sector stood at BDT 125.1 million in the last trading

week, which was 113.5% higher than the previous week's turnover value.

Source: BRAC EPL Research and DSE June 12, 2022

#### Table 2 - Top Five funds based on last four weeks NAV return\*

Fund Name	Fund Manager	Ex.R Over DSE	P/NAV	Price (BDT)	
CAPM BDBL Mutual Fund 01	CAPM	2.5%	0.84x	10.90	
First Janata Bank M.F.	RACE	2.0%	0.60x	6.40	
CAPM IBBL Islamic Mutual Fund	CAPM	2.0%	1.23x	15.40	
Trust Bank 1st M.F.	RACE	1.7%	0.51x	5.80	
Prime Finance First M.F.	ICB AMCL	1.6%	1.24x	17.80	

Source: BRAC EPL Research and DSE June 12, 2022

#### Table 3 - Top Five funds based on YTD NAV return

Fund Name	Fund Manager	NAV YTD	P/NAV	Price (BDT)	
CAPM BDBL Mutual Fund 01	CAPM	15.5%	0.84x	10.90	
SEML FBLSL Growth Fund	SEML	13.8%	0.77x	8.90	
SEML Lecture Equity Management Fund	SEML	13.4%	0.99x	10.70	
Vanguard AML BD Finance Mutual Fund	One Vanguard	10.9%	0.65x	7.60	
ICB AMCL Third NRB M.F.	ICB AMCL	10.6%	0.71x	7.00	

Source: BRAC EPL Research and DSE June 12, 2022

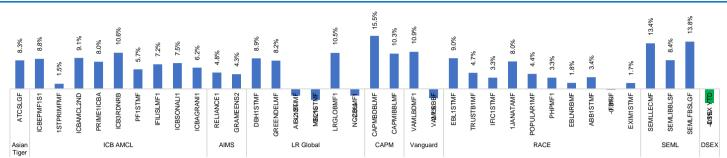
#### Table 4 - Funds traded with highest premium

Fund Name	Fund Manager	Traded with Premium	P/NAV	Price (BDT)
Prime Finance First M.F.	ICB AMCL	24.4%	1.24x	17.80
CAPM IBBL Islamic Mutual Fund	CAPM	22.9%	1.23x	15.40
Phoenix Finance 1st M.F.	ICB AMCL	13.0%	1.13x	11.40

Source: BRAC EPL Research and DSE June 12, 2022



Chart 4 - YTD NAV Return of Mutual Funds:



#### Table 5 - Mutual Fund Sector Matrix

DSE Ticker	Year End	P/NAV	Current Price (BDT)	Latest NAV/ unit	MCAP Market Share	Total NAV (BDT MN)	Weekly NAV Return	Weekly Price Return	YTD NAV**	Redemption Year	ADTV Last Week (BDT MN)	Dividend Yield*
AIMS												
RELIANCE1	Jun	0.79x	11.1	14.1	1.7%	852	0.8%	0.0%	4.8%	Jul-21	0.6	8.3%
GRAMEENS2	Jun	0.77x	15.8	20.4	7.4%	3,722	0.6%	-0.6%	4.3%	Sep-28	2.6	7.2%
Asian Tiger												
ATCSLGF	Jun	0.91x	10.1	11.1	1.6%	685	0.2%	1.0%	8.3%	Mar-25	7.9	11.5%
CAPM												
CAPMBDBLMF	Jun	0.84x	10.9	12.9	1.4%	647	0.8%	10.1%	15.5%	Jan-27	7.8	10.2%
CAPMIBBLMF	Jun	1.23x	15.4	12.5	2.7%	838	-0.4%	10.0%	10.3%	Mar-28	9.1	6.9%
ICB AMCL												
ICBEPMF1S1	Jun	0.74x	7.4	9.9	1.4%	745	0.9%	4.2%	8.8%	Jan-30	1.1	7.4%
1STPRIMFMF	Dec	1.24x	17.8	14.3	0.9%	286	1.0%	4.1%	1.5%	Mar-29	6.5	5.6%
ICBAMCL2ND	Jun	0.85x	9.3	10.9	1.2%	546	1.2%	2.2%	9.1%	Oct-29	3.7	6.9%
PRIME1ICBA	Jun	0.73x	7.6	10.5	2.0%	1,048	1.6%	1.3%	8.0%	Jan-30	0.3	9.5%
ICB3RDNRB	Jun	0.71x	7.0	9.9	1.8%	988	2.1%	1.4%	10.6%	May-30	0.4	9.2%
PF1STMF	Jun	1.13x	11.4	10.1	1.8%	606	2.2%	8.6%	5.7%	May-30	8.5	6.3%
IFILISLMF1	Jun	0.68x	6.6	9.8	1.7%	975	1.2%	0.0%	7.2%	Nov-20	0.5	5.8%
ICBSONALI1	Jun	0.79x	8.3	10.6	2.1%	1,057	1.3%	2.5%	7.5%	Jun-23	0.2	8.0%
ICBAGRANI1	Jun	0.83x	9.6	11.6	2.4%	1,137	1.6%	-2.0%	6.2%	Aug-27	0.0	7.4%
LR Global										0		
DBH1STMF	Jun	0.67x	7.4	11.1	2.3%	1,334	0.7%	2.8%	8.9%	Feb-30	0.5	12.4%
GREENDELMF	Jun	0.67x	7.3	10.9	2.8%	1,636	0.7%	2.8%	8.2%	Sep-30	1.5	12.5%
AIBL1STIMF	Mar	0.86x	8.7	10.2	2.2%	1,016	0.6%	-5.4%	-2.0%	Jan-31	0.1	10.9%
MBL1STMF	Mar	0.73x	7.8	10.7	2.0%	1,067	0.4%	-6.0%	-3.2%	Feb-31	1.2	12.0%
LRGLOBMF1	Sep	0.60x	6.7	11.2	5.4%	3,485	0.9%	0.0%	10.5%	Sep-31	1.0	16.8%
NCCBLMF1	Dec	0.63x	7.2	11.4	2.0%	1,238	0.7%	2.9%	-2.0%	May-32	0.5	13.3%
RACE						,				- , -		
EBL1STMF	Jun	0.69x	7.4	10.7	2.8%	1,544	0.2%	2.8%	9.0%	Aug-29	1.2	13.1%
TRUSTB1MF	Jun	0.51x	5.8	11.4	4.5%	3,474	0.2%	1.8%	4.7%	Jan-30	7.0	12.2%
IFIC1STMF	Jun	0.49x	5.4	11.0	2.5%	2,001	0.1%	0.0%	3.3%	Mar-30	2.3	10.7%
1JANATAMF	Jun	0.60x	6.4	10.7	4.8%	3,103	0.4%	3.2%	8.0%	Sep-30	3.6	13.4%
POPULAR1MF	Jun	0.48x	5.3	11.0	4.1%	3,293	0.2%	1.9%	4.4%	Oct-30	5.1	12.1%
PHPMF1	Jun	0.49x	5.4	11.0	3.9%	3,103	0.2%	1.9%	3.3%	Nov-30	3.0	11.8%
EBLNRBMF	Jun	0.53x	6.4	12.1	3.7%	2,712	0.0%	0.0%	1.8%	May-31	10.0	8.3%
ABB1STMF	Jun	0.49x	5.5	11.2	3.4%	2,690	-0.1%	1.9%	3.4%	Jan-32	2.5	11.3%
FBFIF	Jun	0.46x	5.3	11.4	10.6%	8,867	0.4%	1.9%	-0.3%	Feb-32	9.9	6.5%
EXIM1STMF	Jun	0.55x	6.2	11.3	2.3%	1,622	0.0%	1.6%	1.7%	Jun-33	5.0	9.5%
SEML	oun	0.000	0.2	11.0	2.070	1,022	0.070	1.070	1.1 /0		0.0	0.070
SEMLLECMF	Jun	0.99x	10.7	10.8	1.4%	542	0.2%	-2.7%	13.4%	Oct-25	14.3	13.3%
SEMLIBBLSF	Jun	0.99X 0.85X	9.2	10.8	2.4%	1,082	0.2 %	2.2%	8.4%	Feb-27	2.5	9.3%
SEMLFBSLGF	Jun	0.85X 0.77X	9.2 8.9	10.8	2.4 <i>%</i> 1.7%	844	0.3%	3.5%	0.4 <i>%</i> 13.8%	Mar-29	2.5	9.3 <i>%</i> 12.3%
	Juii	0.778	0.9	11.0	1.7 70	044	0.3%	3.070	13.0%	11101-29	2.0	12.370
Vanguard VAMLBDMF1	San	0.65x	7.6	11.7	2.0%	1,218	1 20/	1.3%	10.9%	Oct-25	1.4	15.3%
	Sep Dec	0.65x 0.70x	7.6 7.4	10.6	2.0%	1,218	1.3% 1.2%	1.3% 4.2%	-2.7%	Dec-26	1.4 0.6	15.3%
VAMLRBBF	Dec	0.70X	1.4	0.01	3.0%	1,007	1.270	4.270	-2.170	Dec-20	0.0	11.970

The table above lists fund managers on alphabetical order

\*\*Vidend Yield is based on latest declarations and price on record date \*\*YTD NAV is calculated on the basis of calendar year (from Dec 30, 2021) \*\*\*The tenure of NLI1STMF (VIPB) ended on February 06, 2022. All relevant figures regarding NLI1STMF has been adjusted accordingly.

\*\*\*\*NAVs of ICB ACML funds were updated on June 07, 2022; NAVs of all other funds were updated on June 09, 2022

\*\*\*\*\* At the time of preparation, the exchange rate was BDT 92.0 per USD as of June 12, 2022



## **IMPORTANT DISCLOSURES**

**Analyst Certification:** Each research analyst and research associate who authored this document and whose name appears herein certifies that the recommendations and opinions expressed in the research report accurately reflect their personal views about any and all of the securities or issuers discussed therein that are within the coverage universe.

**Disclaimer:** Estimates and projections herein are our own and are based on assumptions that we believe to be reasonable. Information presented herein, while obtained from sources we believe to be reliable, is not guaranteed either as to accuracy or completeness. Neither the information nor any opinion expressed herein constitutes a solicitation of the purchase or sale of any security. As it acts for public companies from time to time, BRAC-EPL may have a relationship with the above mentioned company(s). This report is intended for distribution in only those jurisdictions in which BRAC-EPL is registered and any distribution outside those jurisdictions is strictly prohibited.

**Compensation of Analysts:** The compensation of research analysts is intended to reflect the value of the services they provide to the clients of BRAC-EPL. As with most other employees, the compensation of research analysts is impacted by the overall profitability of the firm, which may include revenues from corporate finance activities of the firm's Corporate Finance department. However, Research analysts' compensation is not directly related to specific corporate finance transaction.

**General Risk Factors:** BRAC-EPL will conduct a comprehensive risk assessment for each company under coverage at the time of initiating research coverage and also revisit this assessment when subsequent update reports are published or material company events occur. Following are some general risks that can impact future operational and financial performance: (1) Industry fundamentals with respect to customer demand or product / service pricing could change expected revenues and earnings; (2) Issues relating to major competitors or market shares or new product expectations could change investor attitudes; (3) Unforeseen developments with respect to the management, financial condition or accounting policies alter the prospective valuation; or (4) Interest rates, currency or major segments of the economy could alter investor confidence and investment prospects.

### **BRAC EPL Stock Brokerage Limited**

#### Research

Head of Research	salim@bracepl.com	01708 805 221	
Research Analyst	anika.mafiz@bracepl.com	01708 805 206	
Research Associate	fahim.hassan@bracepl.com	01709 636 546	
Research Associate	billal.hossain@bracepl.com	01708 805 229	
Chief Executive Officer	bappi@bracepl.com	01730 357 991	
	Research Analyst Research Associate Research Associate	Research Analystanika.mafiz@bracepl.comResearch Associatefahim.hassan@bracepl.comResearch Associatebillal.hossain@bracepl.com	

### **BRAC EPL Research**

www.bracepl.com

Symphony, Plot No.: S.E.(F) – 9(3rd Floor), Road No.: 142, Gulshan Avenue, Dhaka – 1212

Phone: + (880)-2-9852446-50

Fax: + (880)-2-9852451-52

E-Mail: <a href="mailto:research@bracepl.com">research@bracepl.com</a>