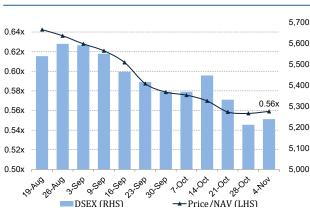


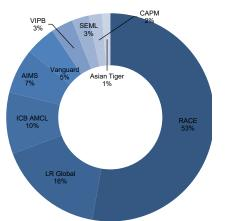
# Weekly Report on Mutual Funds November 04, 2018

Chart 1 - Change in weighted average Price to NAV ratio of the sector in the last two months:

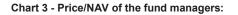


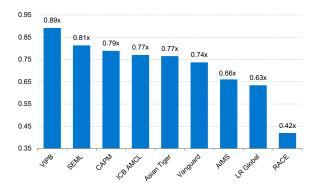
Source: BRAC EPL Research and DSE, Nov 2018





Source: BRAC EPL Research and DSE, Nov 2018





Source: BRAC EPL Research and DSE, Nov 2018 \* Calculated on the basis of total NAV reported in DSE The fund managers have reported NAV of the closed-ended mutual funds for the week ending on November 01, 2018. Based on the recently reported NAV and today's (November 04, 2018) close prices, the sectoral Price to NAV stood at 0.56x same as the last week's Price to NAV. On average, price of the mutual funds increased by 0.09% and NAV of mutual funds decreased by 0.27% from previous week against a negative 0.4% WoW change in DSEX. Among all the asset managers, CAPM performed best in terms of NAV return of its funds, gaining 0.67% during the week.

All the 36 mutual funds are trading at discount. Market capitalization of 36 funds stood at BDT 32.7 billion (USD 398.9 million), while the Asset Under Management (AUM) of the sector stood at BDT 58.5 billion (USD 713.6 million). RACE holds the highest market share of 52.8% with 10 funds and AUM of BDT 30.9 billion. The fund manager has the lowest Price/NAV ratio of 0.42x, while LR Global stood at the second lowest Price/NAV ratio of 0.63x. The average daily turnover of the sector stood at BDT 15.0 million in the last week, which was 11.3% lower over the previous week's turnover value.

### Table 1 - Funds traded with highest discount (top five)

Fund Name	Fund Manager	Discount	Price/ NAV	Price (BDT)
Popular Life First M.F.	RACE	61.8%	0.38x	4.10
IFIC Bank 1st M.F.	RACE	60.9%	0.39x	4.20
AB Bank 1st M.F.	RACE	60.2%	0.40x	4.40
First Bangladesh Fixed Income Fund	RACE	59.7%	0.40x	4.30
Trust Bank 1st M.F.	RACE	59.4%	0.41x	4.40

Source: BRAC EPL Research and DSE, Nov 2018

#### Table 2 - Top five funds based on last four weeks NAV return\*

Fund Name	Fund Manager	Excess Return over DSEX	Price/NAV	Price (BDT)
EXIM Bank 1st Mutual Fund	RACE	4.1%	0.47x	5.10
PHP First Mutual Fund	RACE	3.6%	0.42x	4.40
AB Bank 1st Mutual Fund	RACE	3.4%	0.40x	4.40
EBL NRB Mutual Fund	RACE	3.3%	0.42x	4.50
IFIC Bank 1st Mutual Fund	RACE	3.2%	0.39x	4.20

Source: BRAC EPL Research and DSE, Nov 2018

### Table 3- Top five funds based on YTD NAV return

Fund Name	Fund Manager	NAV YTD	Price/ NAV	Price (BDT)
SEML IBBL Shariah Fund	SEML	3.7%	0.90x	9.20
CAPM IBBL Islamic Mutual Fund	CAPM	3.7%	0.86x	9.00
ICB AMCL 2nd NRB Mutual Fund	ICB AMCL	0.0%	0.00x	9.90
SEML Lecture Equity Management Fund	SEML	-0.1%	0.65x	6.70
AIBL 1st Islamic Mutual Fund	LR Global	-2.7%	0.67x	7.20

Source: BRAC EPL Research and DSE, Nov 2018



### **Table 4: Mutual Fund Sector Matrix**

	MM)	Yield**
AIMS		
RELIANCE1 Jun 0.72x 9.20 12.79 1.7% 774.1 -3.6% Jul-21	0.28	10.3%
GRAMEENS2 Jun 0.65x 11.80 18.24 6.6% 3,326.2 -3.6% Sep-18	1.1	8.0%
Asian Tiger ATCSLGF Jun 0.77x 9.50 12.41 1.8% 766.8 -3.7% Apr-21	0.6	11.0%
САРМ		
CAPMBDBLMF Jun 0.68x 6.80 9.94 1.0% 498.3 -2.7% Jan-27	0.0	9.0%
CAPMIBBLMF Jun 0.86x 9.00 10.42 1.8% 696.9 3.7% Mar-28	1.3	NA
ICB AMCL		
ICBEPMF1S1 Jun 0.73x 5.20 7.16 1.2% 536.9 -13.2% Jan-19	0.3	8.6%
1STPRIMFMF Dec 0.92x 10.20 11.06 0.6% 221.2 -9.0% Mar-19	1.5	6.1%
ICBAMCL2ND Jun 0.73x 6.00 8.26 0.9% 412.8 -15.2% Oct-19	0.0	8.3%
PRIME1ICBA Jun 0.75x 5.70 7.57 1.7% 756.6 -13.7% Jan-20	0.1	9.7%
ICB3RDNRB Jun 0.71x 5.00 7.06 1.5% 705.8 -14.5% May-20	0.1	8.2%
PF1STMF Jun 0.70x 5.20 7.39 1.0% 443.3 -14.2% May-20	0.0	8.1%
IFILISLMF1 Jun 0.85x 6.90 8.12 2.1% 811.6 -8.8% Nov-20	0.2	11.3%
ICBSONALI1 Jun 0.84x 6.90 8.25 2.1% 824.7 -12.5% Jun-23	0.0	8.9%
ICBAGRANI1 Jun 0.74x 6.70 9.00 2.0% 883.4 -12.7% Aug-27	0.1	NA
	0.4	10.0%
DBH1STMF Jun 0.63x 6.80 10.72 2.5% 1,286.7 -8.6% Feb-20   GREENDELMF Jun 0.61x 6.50 10.72 3.0% 1,607.4 -9.1% Sep-20	0.1 0.1	10.2% 10.5%
AIBL1STIMF Mar 0.67x 7.20 10.76 2.2% 1,075.9 -2.7% Jan-21	0.0	9.0%
MBL1STMF Mar 0.65x 7.10 10.96 2.2% 1,075.9 -2.1% Jair 21 MBL1STMF Mar 0.65x 7.10 10.96 2.2% 1,096.3 -8.1% Feb-21	0.0	9.0%
LRGLOBMF1 Sep 0.63x 7.00 11.03 6.7% 3,432.6 -8.0% Sep-21	1.1	9.3%
NCCBLMF1 Dec 0.63x 6.80 10.86 2.3% 1,178.2 -8.1% May-22	0.1	10.8%
RACE		
EBL1STMF Jun 0.64x 6.80 10.57 3.0% 1,530.5 -5.3% Aug-19	0.0	2.2%
TRUSTB1MF Jun 0.41x 4.40 10.84 4.1% 3,290.6 -6.6% Jan-20	2.7	3.4%
IFIC1STMF Jun 0.39x 4.20 10.73 2.3% 1,953.8 -5.1% Mar-20	1.1	3.8%
1JANATAMF Jun 0.41x 4.40 10.65 3.9% 3,086.7 -5.8% Sep-20	0.2	3.3%
POPULAR1MF Jun 0.38x 4.10 10.73 3.7% 3,210.2 -5.4% Oct-20	1.9	3.8%
PHPMF1 Jun 0.42x 4.40 10.50 3.8% 2,960.6 -5.9% Nov-20	0.1	5.1%
EBLNRBMF Jun 0.42x 4.50 10.60 3.1% 2,376.8 -5.4% May-21	0.1	3.4%
ABB1STMF Jun 0.40x 4.40 11.06 3.2% 2,644.2 -6.8% Jan-22	0.2	3.4%
FBFIF Jun 0.40x 4.30 10.66 10.2% 8,275.5 -5.3% Feb-22	1.0	3.7%
EXIM1STMF Jun 0.47x 5.10 10.85 2.2% 1,553.6 -7.7% Jun-23	0.1	3.0%
SEML SEML FONE	0.4	0.0%
SEMLLECMF Jun 0.65x 6.70 10.31 1.0% 515.4 -0.1% Oct-25	0.4	9.2%
SEMLIBBLSF Jun 0.90x 9.20 10.27 2.8% 1,027.4 3.7% Feb-27	0.0	4.3%
Vanguard   VAMLBDMF1 Sept 0.75x 7.90 10.55 2.5% 1,100.5 -13.7% Oct-25	0.0	9.3%
VAMEBBF Dec 0.73x 7.60 10.42 3.7% 1,653.9 -14.3% Dec-26	0.0	9.3 <i>%</i> 11.2%
	0.0	11.2/0
VIPB SEBL1STMF Jun 0.91x 11.80 12.99 3.6% 1,296.6 -12.0% May-21	0.0	9.4%
NLI1STMF Jun 0.86x 12.00 13.94 1.8% 701.5 -11.7% Feb-22	0.0	9.6%
		igures in BDT

Source: BRAC EPL Research and DSE, November 2018

The table above lists fund managers on alphabetical order.

\*NAVs of ICB AMCL funds were updated on October 30, 2018; NAVs of all other funds were updated on November 01, 2018. \*\*Dividend Yield is based on latest declarations and price on record date.



# **IMPORTANT DISCLOSURES**

**Analyst Certification:** Each research analyst and research associate who authored this document and whose name appears herein certifies that the recommendations and opinions expressed in the research report accurately reflect their personal views about any and all of the securities or issuers discussed therein that are within the coverage universe.

**Disclaimer**: Estimates and projections herein are our own and are based on assumptions that we believe to be reasonable. Information presented herein, while obtained from sources we believe to be reliable, is not guaranteed either as to accuracy or completeness. Neither the information nor any opinion expressed herein constitutes a solicitation of the purchase or sale of any security. As it acts for public companies from time to time, BRAC-EPL may have a relationship with the above mentioned company(s). This report is intended for distribution in only those jurisdictions in which BRAC-EPL is registered and any distribution outside those jurisdictions is strictly prohibited.

**Compensation of Analysts:** The compensation of research analysts is intended to reflect the value of the services they provide to the clients of BRAC-EPL. As with most other employees, the compensation of research analysts is impacted by the overall profitability of the firm, which may include revenues from corporate finance activities of the firm's Corporate Finance department. However, Research analysts' compensation is not directly related to specific corporate finance transaction.

**General Risk Factors:** BRAC-EPL will conduct a comprehensive risk assessment for each company under coverage at the time of initiating research coverage and also revisit this assessment when subsequent update reports are published or material company events occur. Following are some general risks that can impact future operational and financial performance: (1) Industry fundamentals with respect to customer demand or product / service pricing could change expected revenues and earnings; (2) Issues relating to major competitors or market shares or new product expectations could change investor attitudes; (3) Unforeseen developments with respect to the management, financial condition or accounting policies alter the prospective valuation; or (4) Interest rates, currency or major segments of the economy could alter investor confidence and investment prospects.

# BRAC EPL Stock Brokerage Limited

### Research

Ayaz Mahmud, CFA	Deputy Head of Research	ayaz.mahmud@bracepl.com	01708 805 221
Md. Sakib Chowdhury	Research Analyst	sakib.chowdhury@bracepl.com	01709 641 247
S. M. Samiuzzaman	Research Analyst	sm.samiuzzaman@bracepl.com	01708 805 224
Sadman Sakib	Research Associate	sadman.sakib@bracepl.com	01730 727 939
Ahmed Zaki Khan	Research Associate	zaki.khan@bracepl.com	01708 805 211
Md. Rafiqul Islam	Research Associate	mrafiqulislam@bracepl.com	01708 805 229

## International Trade and Sales

Ahsanur Rahman Bappi Head of Internationa & Sales	al Trade bappi@bracepl.com	01730 357 991
--	----------------------------	---------------

# BRAC EPL Research www.bracepl.com

Symphony, Plot No.: S.E.(F) – 9(3rd Floor), Road No.: 142 Gulshan Avenue, Dhaka – 1212 Phone: + (880)-2-9852446-50 Fax: + (880)-2-9852451-52 E-Mail: <u>research@bracepl.com</u>