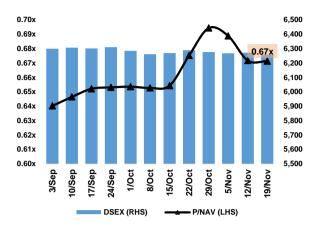


Weekly Report on Mutual Funds

November 19, 2023

Chart 1 - Change in weighted average Price to NAV ratio of

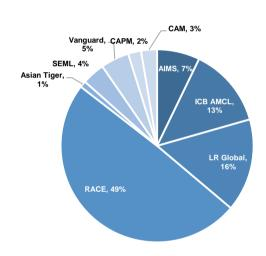


Source: BRAC EPL Research and DSE November 2023

week ending on November 16, 2023. Based on the recently reported NAV and today's (November 19, 2023) close prices, the sectoral Price to NAV stood at 0.67x, similar to last week's Price to NAV of 0.67x. On average, price of the mutual funds decreased by 0.28% and NAV of mutual funds decreased by 0.21% from previous week against a negative 0.23% WoW change in DSEX. Among all the asset managers, LR Global performed the best in terms of NAV return of its funds, gaining 0.04% during the week. Among the 37 mutual funds, 34 of them were trading at discount. Market capitalization of 37 funds stood at BDT 39.3 billion (USD 353.8 million), while the Asset Under Management (AUM) of the sector stood at BDT 58.5 billion (USD 527 million). RACE holds the highest market share of 49.3% with 10 funds and AUM of BDT 28.9 billion. The fund manager has the lowest Price/NAV ratio of 0.55x, while LR Global stood at the second lowest Price/NAV ratio of 0.66x. The average daily turnover of the sector stood at BDT 59.1 million in the last trading week, which was 27.8% lower than the previous week's turnover value.

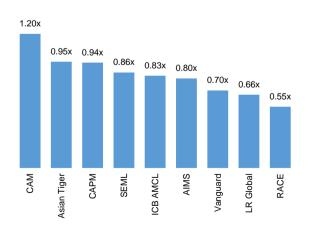
The fund managers have reported NAV of the closed-ended mutual funds for the

Chart 2 - Market share (AUM) of the fund managers



Source: BRAC EPL Research and DSE November 2023

Chart 3 - Price/NAV of the fund manager:



Source: BRAC EPL Research and DSE November 2023

*Calculated on the basis of total NAV reported in DSE

Table 1 - Funds traded with highest discount (top five)

Fund Name	Fund Manager	Traded with Discount	P/NAV	Price (BDT)	
First Bangladesh Fixed Income Fund	RACE	50.6%	0.49x	5.00	
Popular Life First M.F.	RACE	48.9%	0.51x	5.10	
IFIC Bank 1st M.F.	RACE	48.6%	0.51x	5.10	
AB Bank 1st M.F.	RACE	48.2%	0.52x	5.20	
PHP First M.F.	RACE	47.9%	0.52x	5.20	

Source: BRAC EPL Research and DSE November 2023

Table 2 - Top Five funds based on last four weeks NAV return*

Fund Name	Fund Manager	Ex.R Over DSE	P/NAV	Price (BDT)
Prime Finance First M.F.	ICB AMCL	1.4%	1.07x	14.60
ICB AMCL First Agrani Bank Mutual Fund	ICB AMCL	1.0%	0.89x	9.20
Capitec Grameen Bank Growth Fund	CAM	0.9%	1.20x	12.10
Reliance Insurance M.F.	AIMS	0.7%	0.74x	9.90
ICB AMCL CMSF Golden Jubilee Mutual F	und ICB AMCL	0.7%	0.88x	9.00

Source: BRAC EPL Research and DSE November 2023

Table 3 - Top Five funds based on YTD NAV return

Fund Name	Fund Manager	NAV YTD	P/NAV	Price (BDT)
LR Global Bangladesh M.F. One	LR Global	6.4%	0.61x	6.40
EBL NRB M.F.	RACE	6.0%	0.64x	6.50
Phoenix Finance 1st M.F.	ICB AMCL	5.6%	1.05x	9.90
ICB AMCL Sonali Bank Limited 1st M.F.	ICB AMCL	4.3%	0.78x	7.80
ICB AMCL CMSF Golden Jubilee Mutual Fo	und ICB AMCL	4.2%	0.88x	9.00

Source: BRAC EPL Research and DSE November 2023

Table 4 - Funds traded with highest premium

Fund Name	Fund Manager	Traded with Premium	P/NAV	Price (BDT)
Capitec Grameen Bank Growth Fund	CAM	20.3%	1.20x	12.10
Prime Finance First M.F.	ICB AMCL	7.3%	1.07x	14.60
Phoenix Finance 1st M.F.	ICB AMCL	5.0%	1.05x	9.90

Source: BRAC EPL Research and DSE November 2023



Chart 4 - YTD NAV Return of Mutual Funds:

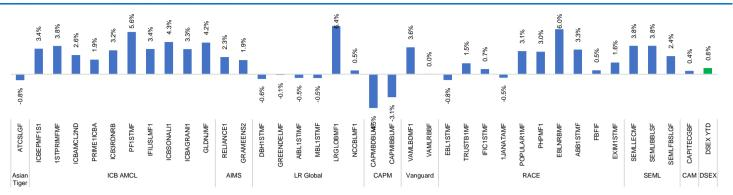


Table 5 - Mutual Fund Sector Matrix

DSE Ticker	Year End	P/NAV	Current Price (BDT)	Latest NAV/ unit	MCAP Market Share	Total NAV (BDT MN)	Weekly NAV Return	Weekly Price Return	YTD NAV**	Redemption Year	ADTV Last Week (BDT MN)	Dividend Yield*
AIMS												
RELIANCE1	Jun	0.74x	9.9	13.3	1.5%	805	0.1%	0.0%	2.3%	Jul/31	0.0	5.1%
GRAMEENS2	Jun	0.82x	15.2	18.6	7.1%	3,389	-0.2%	0.0%	1.9%	Sep/28	0.0	8.8%
Asian Tiger												
ATCSLGF	Jun	0.95x	9.7	10.2	1.5%	628	-0.2%	0.0%	-0.8%	Mar/25	0.0	0.0%
CAPM												
CAPMBDBLMF	Jun	0.91x	9.9	10.9	1.3%	547	-0.1%	0.0%	-4.5%	Jan/27	0.0	6.1%
CAPMIBBLMF	Jun	0.97x	10.5	10.8	1.8%	721	-0.1%	-2.8%	-3.1%	Mar/28	3.6	5.1%
ICB AMCL												
ICBEPMF1S1	Jun	0.77x	7.1	9.3	1.4%	696	-2.5%	0.0%	3.4%	Jan/30	0.0	4.2%
1STPRIMFMF	Dec	1.07x	14.6	13.6	0.7%	272	-2.6%	-2.0%	3.8%	Mar/29	1.4	7.9%
ICBAMCL2ND	Jun	0.87x	8.7	10.0	1.1%	500	-1.7%	0.0%	2.6%	Oct/29	0.0	3.4%
PRIME1ICBA	Jun	0.81x	7.7	9.5	2.0%	955	-0.8%	0.0%	1.9%	Jan/30	0.0	3.9%
ICB3RDNRB	Jun	0.73x	6.5	8.9	1.7%	895	-1.6%	0.0%	3.2%	May/30	0.0	4.6%
PF1STMF	Jun	1.05x	9.9	9.4	1.5%	566	-1.2%	0.0%	5.6%	May/30	0.0	3.0%
IFILISLMF1	Jun	0.69x	6.4	9.2	1.6%	924	-0.4%	0.0%	3.4%	Nov/20	0.0	4.7%
ICBSONALI1	Jun	0.78x	7.8	10.0	2.0%	1,003	-0.8%	0.0%	4.3%	Jun/23	0.0	3.2%
ICBAGRANI1	Jun	0.89x	9.2	10.3	2.3%	1,014	0.2%	0.0%	3.3%	Aug/27	0.0	5.4%
GLDNJMF	Dec	0.88x	9.0	10.2	2.3%	1,020	0.1%	0.0%	4.2%	Sep/32	0.0	1.3%
LR Global						,						
DBH1STMF	Jun	0.70x	6.9	9.9	2.1%	1,189	0.0%	0.0%	-0.6%	Feb/30	0.0	4.3%
GREENDELMF	Jun	0.70x	6.9	9.9	2.6%	1,487	0.0%	0.0%	-0.1%	Sep/30	0.0	2.2%
AIBL1STIMF	Mar	0.73x	7.3	10.0	1.9%	1,001	0.1%	0.0%	-0.5%	Jan/31	0.0	0.8%
MBL1STMF	Mar	0.66x	6.6	10.0	1.7%	1,005	0.0%	0.0%	-0.5%	Feb/31	0.0	6.4%
LRGLOBMF1	Sep	0.61x	6.4	10.5	5.1%	3,254	0.1%	0.0%	6.4%	Sep/31	0.0	9.4%
NCCBLMF1	Dec	0.64x	6.9	10.9	1.9%	1,179	0.0%	1.5%	0.5%	May/32	0.1	8.6%
RACE	200	0.0 17	0.0	10.0	1.070	1,170	0.070	1.070	0.070	Mayroz	0.1	0.070
EBL1STMF	Jun	0.76x	7.4	9.7	2.7%	1,405	-0.1%	0.0%	-0.8%	Aug/29	0.0	0.0%
TRUSTB1MF	Jun	0.76x	5.6	10.1	4.3%	3,052	0.0%	0.0%	1.5%	Jan/30	0.0	8.9%
IFIC1STMF	Jun	0.50x	5.1	9.9	2.4%	1,807	-0.2%	0.0%	0.7%	Mar/30	0.0	0.0%
1JANATAMF	Jun	0.63x	6.1	9.7	4.5%	2,819	0.0%	0.0%	-0.5%	Sep/30	0.0	0.0%
POPULAR1MF	Jun	0.51x	5.1	10.0	3.9%	2,987	0.0%	0.0%	3.1%	Oct/30	0.0	4.9%
PHPMF1	Jun	0.51x 0.52x	5.1	10.0	3.7%	2,815	0.0%	0.0%	3.1%	Nov/30	0.0	3.8%
EBLNRBMF	Jun	0.52x 0.64x	6.5	10.0	3.7%	2,275	0.0%	0.0%	6.0%	May/31	0.0	10.8%
				10.1		•				•		8.9%
ABB1STMF FBFIF	Jun Jun	0.52x 0.49x	5.2 5.0	10.0	3.2% 9.9%	2,400 7,862	0.1% -0.1%	0.0% 0.0%	3.3% 0.5%	Jan/32 Feb/32	0.0 0.5	9.8%
						•						
EXIM1STMF SEML	Jun	0.58x	5.8	10.0	2.1%	1,435	0.0%	0.0%	1.6%	Jun/33	0.0	5.2%
SEMLLECMF	Jun	0.91x	9.1	10.0	1.2%	502	0.0%	0.0%	3.8%	Oct/25	0.0	5.5%
SEMLIBBLSF	Jun	0.84x	8.5	10.1	2.2%	1,006	0.0%	0.0%	3.8%	Feb/27	0.0	5.3%
SEMLFBSLGF Vanguard	Jun	0.84x	8.4	10.0	1.6%	731	0.0%	0.0%	2.4%	Mar/29	0.0	1.2%
VAMLBDMF1	Sep	0.66x	7.3	11.1	1.9%	1,163	-1.6%	0.0%	3.6%	Oct/25	0.0	6.8%
VAMLRBBF CAM	Dec	0.72x	7.4	10.2	3.0%	1,623	-1.0%	0.0%	0.0%	Dec/26	0.0	0.0%
CAPITECGBF	Jun	1.20x	12.1	10.1	4.8%	1,566	0.0%	-4.7%	0.4%	Oct/33	53.4	0.0%

The table above lists fund managers on alphabetical order

^{*} Dividend Yield is based on latest declarations and price on record date

^{**} YTD NAV is calculated on the basis of calendar year (from Dec 29, 2022)

^{***} NAVs of ICB ACML funds were updated on November 14, 2023; NAVs of all other funds were updated on November 16, 2023

^{****} At the time of preparation, the exchange rate was BDT 111.00 per USD as of Nov 19, 2023



IMPORTANT DISCLOSURES

Analyst Certification: Each research analyst and research associate who authored this document and whose name appears herein certifies that the recommendations and opinions expressed in the research report accurately reflect their personal views about any and all of the securities or issuers discussed therein that are within the coverage universe.

Disclaimer: Estimates and projections herein are our own and are based on assumptions that we believe to be reasonable. Information presented herein, while obtained from sources we believe to be reliable, is not guaranteed either as to accuracy or completeness. Neither the information nor any opinion expressed herein constitutes a solicitation of the purchase or sale of any security. As it acts for public companies from time to time, BRAC-EPL may have a relationship with the above mentioned company(s). This report is intended for distribution in only those jurisdictions in which BRAC-EPL is registered and any distribution outside those jurisdictions is strictly prohibited.

Compensation of Analysts: The compensation of research analysts is intended to reflect the value of the services they provide to the clients of BRAC-EPL. As with most other employees, the compensation of research analysts is impacted by the overall profitability of the firm, which may include revenues from corporate finance activities of the firm's Corporate Finance department. However, Research analysts' compensation is not directly related to specific corporate finance transaction.

General Risk Factors: BRAC-EPL will conduct a comprehensive risk assessment for each company under coverage at the time of initiating research coverage and also revisit this assessment when subsequent update reports are published or material company events occur. Following are some general risks that can impact future operational and financial performance: (1) Industry fundamentals with respect to customer demand or product / service pricing could change expected revenues and earnings; (2) Issues relating to major competitors or market shares or new product expectations could change investor attitudes; (3) Unforeseen developments with respect to the management, financial condition or accounting policies alter the prospective valuation; or (4) Interest rates, currency or major segments of the economy could alter investor confidence and investment prospects.

BRAC EPL Stock Brokerage Limited

Research

Salim Afzal Shawon, CFA	Head of Research	salim@bracepl.com	01708 805 221				
Fahim Hassan	Research Analyst	fahim.hassan@bracepl.com	01709 636 546				
Hossain Zaman Towhidi Khan	Senior Research Associate	hztowhidi.khan@bracepl.com	01708 805 224				
Billal Hossain	Research Associate	billal.hossain@bracepl.com	01708 805 229				
Syed Tawsifuzzaman	Research Associate	s.tawsifuzzaman@bracepl.com	01708 805 202				
Foysal Ahmed	Research Associate	foysal.ahmed@bracepl.com	01708 805 201				
S M Toufique Imran	Research Associate	smtoufique.imran@bracepl.com	01708 805 228				
International Trade and Sales							
Ahsanur Rahman Bappi	Chief Executive Officer	bappi@bracepl.com	01730 357 991				
For SERVICE-RELATED queries, reach out to							
🖂 care@bracepl.com 🙋 Call 16285							



Website www.bracepl.com

Address Symphony, Plot No. S.E. (F) - 9, Road No. 142, Gulshan-1, Dhaka

E-Mail:
Research : research@bracepl.com
Sales : ftrader@bracepl.com

m

ContactPhone: +880 2 985 2446-50
Fax : +880 2 985 2451