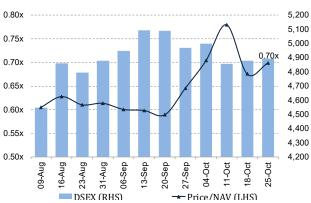


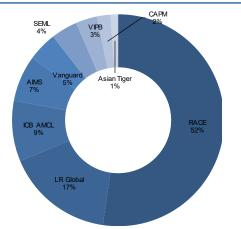
Weekly Report on Mutual Funds October 25, 2020

Chart 1 - Change in weighted average Price to NAV ratio of the sector in the last two months:



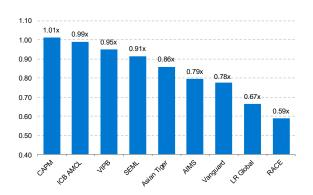
Source: BRAC EPL Research and DSE, October 2020

Chart 2 - Market share (AUM) of the fund managers:



Source: BRAC EPL Research and DSE, October 2020

Chart 3 - Price/NAV of the fund managers:



Source: BRAC EPL Research and DSE, October 2020 * Calculated on the basis of total NAV reported in DSE The fund managers have reported NAV of the closed-ended mutual funds for the week ending on October 22, 2020. Based on the recently reported NAV and today's (October 25, 2020) close prices, the sectoral Price to NAV stood at 0.70x, higher than last week's Price to NAV of 0.68x. On average, price of the mutual funds increased by 3.71% and NAV of mutual funds increased by 0.21% from previous week against a positive 0.86% WoW change in DSEX. Among all the asset managers, ICB AMCL performed best in terms of NAV return of its funds, gaining 0.75% during the week.

Among the 37 mutual funds, 30 of them were trading at discount. Market capitalization of 37 funds stood at BDT 39.9 billion (USD 487.1 million), while the Asset Under Management (AUM) of the sector stood at BDT 57.1 billion (USD 696.9 million). RACE holds the highest market share of 52.3% with 10 funds and AUM of BDT 29.9 billion. The fund manager has the lowest Price/NAV ratio of 0.59x, while LR Global stood at the sector stood at BDT 33.8 million in the last trading week, which was 50.7% lower than the previous week's turnover value.

Table 1 - Funds traded with highest discount (top five)

Fund Name	Fund Manager	Discount	Price/ NAV	Price (BDT)		
Popular Life First M.F.	RACE	44.3%	0.56x	5.80		
First Janata Bank M.F.	RACE	43.6%	0.56x	5.90		
AB Bank 1st M.F.	RACE	43.3%	0.57x	6.00		
EBL NRB M.F.	RACE	42.3%	0.58x	6.00		
IFIC Bank 1st M.F.	RACE	41.5%	0.58x	6.00		

Source: BRAC EPL Research and DSE. October 2020

Table 2 - Funds traded with highest premium

Fund Name	Fund	Premium	Price/ NAV	Price (BDT)
Prime Finance First M.F.	ICB AMCL	62.0%	1.62x	16.60
ICB Employees Provident M.F. 1: Scheme 1	ICB AMCL	11.3%	1.11x	7.30
Phoenix Finance 1st M.F.	ICB AMCL	11.1%	1.11x	7.50
CAPM IBBL Islamic Mutual Fund	CAPM	9.1%	1.09x	11.20
NLI First M.F.	VIPB	8.3%	1.08x	13.90

Source: BRAC EPL Research and DSE, October 2020

Table 3 - Top five funds based on last four weeks NAV return*

Fund Name	Fund Manager	Excess Return over DSEX	Price/ NAV	Price (BDT)
DBH First Mutual Fund	LR Global	5.2%	0.70x	7.30
NCCBL Mutual Fund -1	LR Global	4.7%	0.67x	7.40
LR Global Bangladesh Mutual Fund One	LR Global	4.4%	0.64x	6.80
AIBL 1st Islamic Mutual Fund	LR Global	4.4%	0.69x	7.30
MBL 1st Mutual Fund	LR Global	4.2%	0.67x	7.10

Source: BRAC EPL Research and DSE, October 2020

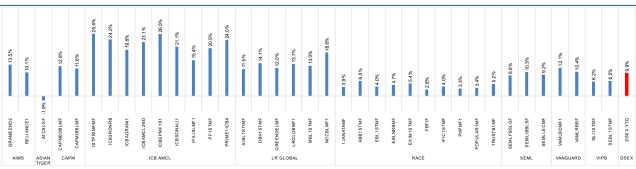
Table 4 - Top five funds based on YTD NAV return

Fund Name	Fund	NAV YTD	Price/ NAV	Price (BDT)
Prime Finance First Mutual Fund	ICB AMCL	26.6%	1.62x	16.60
ICB Employees Provident MF 1: Scheme 1	ICB AMCL	26.5%	1.11x	7.30
ICB AMCL Third NRB Mutual Fund	ICB AMCL	24.2%	0.96x	6.40
Prime Bank 1st ICB AMCL Mutual Fund	ICB AMCL	24.0%	0.96x	7.20
ICB AMCL Second Mutual Fund	ICB AMCL	23.1%	1.07x	8.00

Source: BRAC EPL Research and DSE, October 2020



Chart 4 - YTD NAV Return of Mutual Funds:



Source: BRAC EPL Research and DSE, October 2020

Table 5 - Mutual Fund Sector Matrix

	Year	Price/	Current	Latest	Market	Total	Weeklv	Weekly	YTD	Redemptior Year	ADTV	Dividend
DSE Ticker	End	NAV		NAV/ unit		NAV	NAV Return	Price Return	NAV***	Year	Last Week (BDT MM)	Yield**
AIMS												
RELIANCE1	Jun	0.87x	10.80	12.40	1.6%	750.0	2.0%	11.3%	10.1%	Jul-21	8.1	0.0%
GRAMEENS2	Jun	0.78x	13.90	17.88	6.3%	3,260.5	0.8%	4.5%	13.5%	Sep-18	7.5	5.1%
Asian Tiger												
ATCSLGF	Jun	0.86x	9.10	10.59	1.4%	654.2	0.3%	8.3%	-1.9%	Mar-25	18.0	0.0%
CAPM												
CAPMBDBLMF	Jun	0.90x	8.90	9.85	1.1%	493.9	1.8%	0.0%	12.8%	Jan-27	1.4	0.0%
CAPMIBBLMF	Jun	1.09x	11.20	10.27	1.9%	686.4	1.2%	-0.9%	11.8%	Mar-28	8.3	0.0%
ICB AMCL												
ICBEPMF1S1	Jun	1.11x	7.30	6.56	1.4%	492.0	0.2%	0.0%	26.5%	Jan-30	8.5	6.8%
1STPRIMFMF	Dec	1.62x	16.60	10.25	0.8%	205.1	1.3%	2.5%	26.6%	Mar-29	9.0	4.2%
ICBAMCL2ND	Jun	1.07x	8.00	7.50	1.0%	375.2	1.0%	-3.6%	23.1%	Oct-29	2.2	6.0%
PRIME1ICBA	Jun	0.96x	7.20	7.49	1.8%	749.3	1.9%	4.3%	24.0%	Jan-30	2.2	6.9%
ICB3RDNRB	Jun	0.96x	6.40	6.68	1.6%	667.9	1.4%	0.0%	24.2%	May-30	3.9	7.1%
PF1STMF	Jun	1.11x	7.50	6.75	1.1%	404.8	1.0%	-1.3%	20.5%	May-30	5.3	6.0%
IFILISLMF1	Jun	0.92x	6.60	7.21	1.7%	720.6	0.7%	-2.9%	15.4%	Nov-20	2.4	5.9%
ICBSONALI1	Jun	0.94x	7.70	8.19	1.9%	818.6	1.2%	-4.9%	21.1%	Jun-23	1.0	6.0%
ICBAGRANI1	Jun	0.84x	7.40	8.83	1.8%	867.0	1.0%	1.4%	19.8%	Aug-27	2.0	6.3%
LR Global										5		
DBH1STMF	Jun	0.70x	7.30	10.42	2.2%	1,250.4	0.1%	2.8%	14.1%	Feb-30	2.5	9.3%
GREENDELMF	Jun	0.66x	6.70	10.22	2.5%	1,533.0		-4.3%	12.0%	Sep-30	12.1	10.3%
AIBL1STIMF	Mar	0.69x	7.30	10.52	1.8%	1,052.4		0.0%	11.5%	Jan-31	1.7	9.8%
MBL1STMF	Mar	0.67x	7.10	10.53	1.8%	1,052.8		1.4%	13.0%	Feb-31	9.3	10.8%
LRGLOBMF1	Sep	0.64x	6.80	10.56	5.3%	3,284.9		0.0%	13.7%	Sep-31	4.7	6.1%
NCCBLMF1	Dec	0.67x	7.40	11.05	2.0%	1,198.5		4.2%	18.6%	May-32	5.0	8.0%
RACE	200	0.017	1.10	11.00	2.070	1,100.0	0.070	4.270	10.070	May 02	0.0	0.070
EBL1STMF	Jun	0.69x	7.10	10.34	2.6%	1,496.9	0.5%	0.0%	4.0%	Aug-29	6.6	0.0%
TRUSTB1MF	Jun	0.60x	6.30	10.52	4.8%	3,193.1		6.8%	5.2%	Jan-30	40.7	0.0%
IFIC1STMF	Jun	0.58x	6.00	10.32	2.7%	1.868.9		5.3%	4.0%	Mar-30	4.4	0.0%
1JANATAME	Jun	0.56x	5.90	10.20	4.3%	3,034.0		5.4%	3.9%	Sep-30	14.8	0.0%
POPULAR1MF	Jun	0.56x	5.80	10.40	4.3%	3,113.8		5.5%	3.4%	Oct-30	15.6	0.0%
PHPMF1	Jun	0.62x	6.40	10.41	4.5%	2,896.9		8.5%	3.3%	Nov-30	13.1	0.0%
EBLNRBMF	Jun	0.58x	6.00	10.20	3.4%	2,333.3		3.4%	4.7%	May-31	4.3	0.0%
ABB1STMF	Jun	0.57x	6.00	10.40	3.6%	2,535.5		5.4 % 5.3%	6.5%	Jan-32	26.5	0.0%
FBFIF	Jun	0.57X	6.00	10.39		7,934.0		5.3%	2.8%	Feb-32	61.2	0.0%
EXIM1STMF	Jun	0.59X 0.62X	6.40	10.22	2.3%	1,482.9		3.2%	2.0% 5.4%	Jun-33	6.3	0.0%
SEML	Jun	0.027	0.40	10.55	2.370	1,402.9	0.570	J.Z /0	J.4 /0	Jun-55	0.5	0.070
SEMLLECMF	Jun	1.01x	10.20	10.05	1.3%	502.7	-0.7%	-2.9%	9.2%	Oct-25	44.9	0.0%
SEMLIBBLSF		0.88x	8.90		2.2%			-2.9 % 17.1%			14.7	0.0%
SEMLFBSLGF	Jun	0.00X 0.90X	8.90 9.70	10.12 10.83	2.2% 1.8%	1,011.6 790.2	-0.1%	-1.0%	10.3% 8.8%	Feb-27 Mar-29	7.2	0.0% 2.3%
	Jun	0.90X	9.70	10.05	1.070	190.2	0.0%	-1.0%	0.0%	ivial-29	1.2	2.3%
	Sent	0 725	7 60	10.40	2.00/	1 000 0	0.00/	4 4 0/	10 40/	0 -+ 05	1 7	0.00/
VAMLBDMF1	Sept	0.73x	7.60	10.43	2.0%	1,088.3		4.1%	12.1%	Oct-25	1.7	0.0%
VAMLRBBF	Dec	0.81x	7.60	9.36	3.0%	1,485.9	0.1%	8.6%	10.4%	Dec-26	2.5	0.0%
	1	0.00	40.70	10.10	0 70/	4 0 4 0 0	4 70/	0.00/	0.50/	Mars Of		0.00/
SEBL1STMF	Jun	0.88x	10.70	12.19	2.7%	1,216.0		3.9%	6.5%	May-21	1.4	3.0%
NLI1STMF	Jun	1.08x	13.90	12.83	1.8%	645.7	1.6%	11.2%	6.2%	Feb-22	21.0	4.5%

Source: BRAC EPL Research and DSE, October 2020

Figures in BDT

The table above lists fund managers on alphabetical order.

*NAVs of ICB AMCL funds were updated on October 20, 2020; NAVs of all other funds were updated on October 22, 2020. **Dividend Yield is based on latest declarations and price on record date. ***YTD NAV is calculated on the basis of calendar year (from Dec 29, 2019).



IMPORTANT DISCLOSURES

Analyst Certification: Each research analyst and research associate who authored this document and whose name appears herein certifies that the recommendations and opinions expressed in the research report accurately reflect their personal views about any and all of the securities or issuers discussed therein that are within the coverage universe.

Disclaimer: Estimates and projections herein are our own and are based on assumptions that we believe to be reasonable. Information presented herein, while obtained from sources we believe to be reliable, is not guaranteed either as to accuracy or completeness. Neither the information nor any opinion expressed herein constitutes a solicitation of the purchase or sale of any security. As it acts for public companies from time to time, BRAC-EPL may have a relationship with the above mentioned company(s). This report is intended for distribution in only those jurisdictions in which BRAC-EPL is registered and any distribution outside those jurisdictions is strictly prohibited.

Compensation of Analysts: The compensation of research analysts is intended to reflect the value of the services they provide to the clients of BRAC-EPL. As with most other employees, the compensation of research analysts is impacted by the overall profitability of the firm, which may include revenues from corporate finance activities of the firm's Corporate Finance department. However, Research analysts' compensation is not directly related to specific corporate finance transaction.

General Risk Factors: BRAC-EPL will conduct a comprehensive risk assessment for each company under coverage at the time of initiating research coverage and also revisit this assessment when subsequent update reports are published or material company events occur. Following are some general risks that can impact future operational and financial performance: (1) Industry fundamentals with respect to customer demand or product / service pricing could change expected revenues and earnings; (2) Issues relating to major competitors or market shares or new product expectations could change investor attitudes; (3) Unforeseen developments with respect to the management, financial condition or accounting policies alter the prospective valuation; or (4) Interest rates, currency or major segments of the economy could alter investor confidence and investment prospects.

BRAC EPL Stock Brokerage Limited

Research

Ayaz Mahmud, CFA	Head of Research	ayaz.mahmud@bracepl.com	01708 805 221
Sadman Sakib	Research Associate	sadman.sakib@bracepl.com	01730 727 939
Md. Rafiqul Islam	Research Associate	mrafiqulislam@bracepl.com	01708 805 229
Md. Mahirul Quddus	Research Associate	mmahirul.quddus@bracepl.com	01709 636 546

International Trade and Sales

Ahsanur Rahman Bappi

CEO (Acting)

bappi@bracepl.com

01730 357 991

BRAC EPL Research www.bracepl.com

Symphony, Plot No.: S.E.(F) – 9(3rd Floor), Road No.: 142 Gulshan Avenue, Dhaka – 1212 Phone: + (880)-2-9852446-50 Fax: + (880)-2-9852451-52 E-Mail: <u>research@bracepl.com</u>